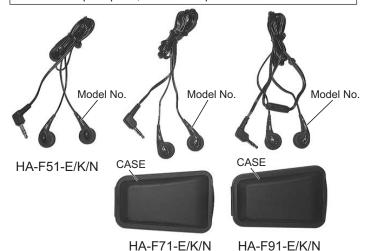


SERVICE MANUAL

STEREO MINI-HEADFPHONES

HA-F51-E/K/N HA-F71-E/K/N HA-F91-E/K/N

The "Product Exchanges System" is applicable to this product. For limited spare parts, refer to the parts list.

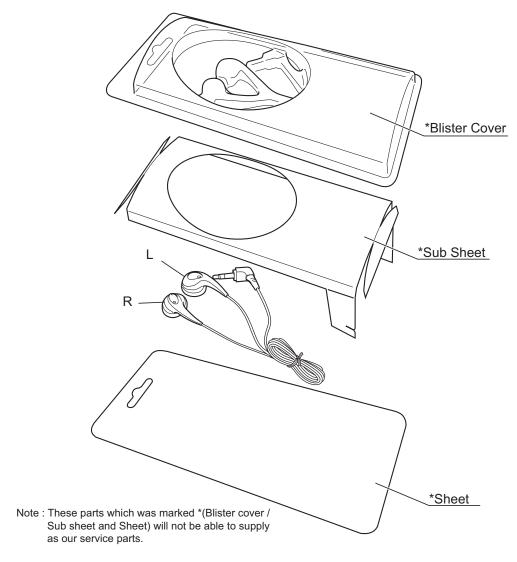


SPECIFICATION

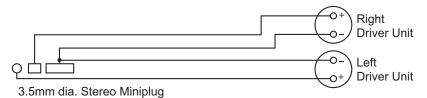
	HA-F51	HA-F71	HA-F91
Туре	Moving coil	Moving coil	Moving coil
Frequency response	16Hz-20,000Hz	16Hz-20,000Hz	16Hz-20,000Hz
Nominal impedance	16 ohms	16 ohms	16 ohms
Sensitivity	104dB/1mW	104dB/1mW	104dB/1mW
Max.input capability	30mW	30mW	30mW
Cord length	1.2m (3.9ft) with stereo miniplug	1.2m (3.9ft) with stereo miniplug	1.2m (3.9ft) with stereo miniplug
Mass	5.5g (0.19oz) without cord	5.5g (0.19oz) without cord	5.5g (0.19oz) without cord and contol
	14g (0.5oz) with cord	14g (0.5oz) with cord	box
			15g (0.53oz) with cord and control
			box
Additional function	-	-	Volume control
Accessory	-	CASE	CASE

Design and specifications subject to change without notice.

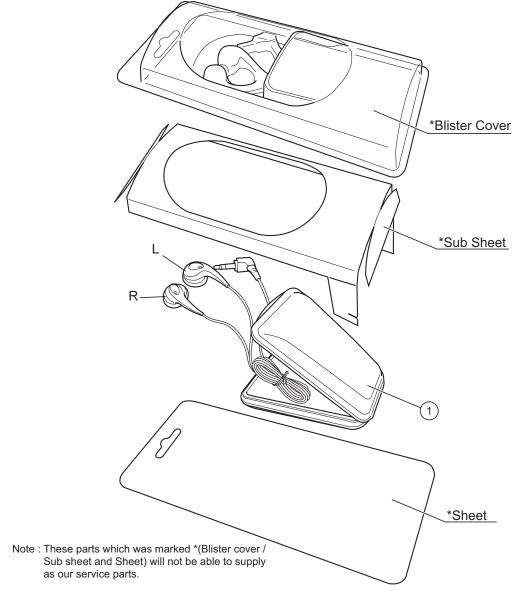
Packing Method (HA-F51)



Wiring Diagram (HA-F51)



Packing Method (HA-F71)

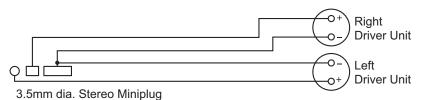


Packing Materials

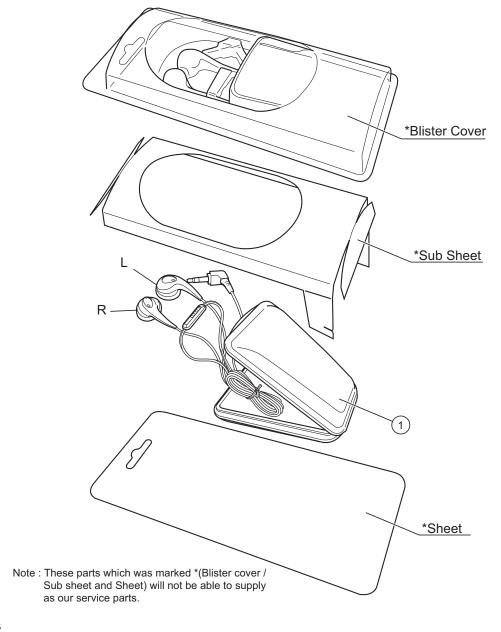
2	Ŷ.	SYMBOL	PARTS NO.	PARTS NAME	Q'TY	DESCRIPTION
		1	J34148-001	Case	1	

^{*} Parts marked (Λ) are safety parts. When replacing, be sure to use the specified one.

Wiring Diagram (HA-F71)



Packing Method (HA-F91)



Packing Materials

<u>^</u> ?	SYMBOL	PARTS NO.	PARTS NAME	Q'TY	DESCRIPTION
	1	J34148-001	Case	1	

^{*} Parts marked (\triangle) are safety parts. When replacing, be sure to use the specified one.

Wiring Diagram (HA-F91)



Volume 500Ω X 2

O+
Right
Driver Unit

3.5mm dia. Stereo Miniplug

AV & MULTIMEDIA COMPANY Accessories Category 1644, Shimotsuruma, Yamato, Kanagawa 242-8514, Japan