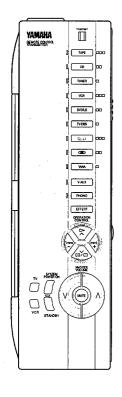
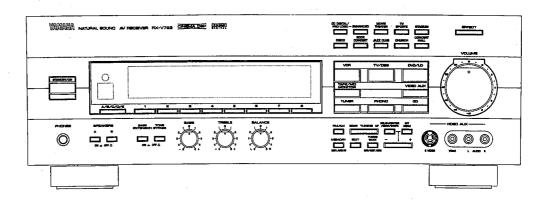
# **AV RECEIVER**

# RX-V793/R-V

# SERVICE MANUAL





#### **IMPORTANT NOTICE**

This manual has been provided for the use of authorized YAMAHA Retailers and their service personnel. It has been assumed that basic service procedures inherent to the industry, and more specifically YAMAHA Products, are already known and understood by the users, and have therefore not been restated.

WARNING:

Failure to follow appropriate service and safety procedures when servicing this product may result in personal injury, destruction of expensive components, and failure of the product to perform as specified. For these reasons, we advise all YAMAHA product owners that any service required should be performed by an authorized YAMAHA Retailer or the appointed service representative.

**IMPORTANT:** The presentation or sale of this manual to any individual or firm does not constitute authorization, certification or recognition of any applicable technical capabilities, or establish a principle-agent relationship of any form.

The data provided is believed to be accurate and applicable to the unit(s) indicated on the cover. The research, engineering, and service departments of YAMAHA are continually striving to improve YAMAHA products. Modifications are, therefore, inevitable and specifications are subject to change without notice or obligation to retrofit. Should any discrepancy appear to exist, please contact the distributor's Service Division.

WARNING:

Static discharges can destroy expensive components. Discharge any static electricity your body may have accumulated by grounding yourself to the ground buss in the unit (heavy gauge black wires connect to this buss).

IMPORTANT: Turn the unit OFF during disassembly and part replacement. Recheck all work before you apply power to the unit.

# CONTENTS

TO SERVICE PERSONNEL	
REAR PANELS	2~:
SPECIFICATIONS	4~:
INTERNAL VIEW	
DISASSEMBLY PROCEDURES	(
SELF DIAGNOSIS FUNCTION	7~2:
FACTORY PRESET	2:
AMP ADJUSTMENTS	24
TUNER ADJUSTMENTS	25~28

IC DATA	29~38
DISPLAY DATA	39
PRINTED CIRCUIT BOARD	40~55
PIN CONNECTION DIAGRAM	56
BLOCK DIAGRAM	57~58
SCHEMATIC DIAGRAM	59~66
PARTS LIST	67~86
REMOTE CONTROL TRANSMITTER	87~88

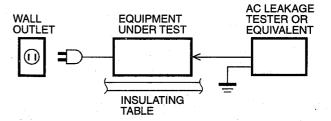
Copyright 2003 YAMAHA CORPORATION

This manual is copyrighted by YAMAHA and may not be copied or redistributed either in print or electronically without permission.



# **■** TO SERVICE PERSONNEL

- Leakage Current Measurement (For 120V Models Only).
   When service has been completed, it is imperative to verify that all exposed conductive surfaces are properly insulated from supply circuits.
- Meter impedance should be equivalent to 1500 ohm shunted by 0.15µF.
- Leakage current must not exceed 0.5mA.
- Be sure to test for leakage with the AC plug in both polarities.



# **WARNING: CHEMICAL CONTENT NOTICE!**

The solder used in the production of this product contains LEAD. In addition, other electrical/electronic and/or plastic (where applicable) components may also contain traces of chemicals found by the California Health and Welfare Agency (and possibly other entities) to cause cancer and/or birth defects or other reproductive harm.

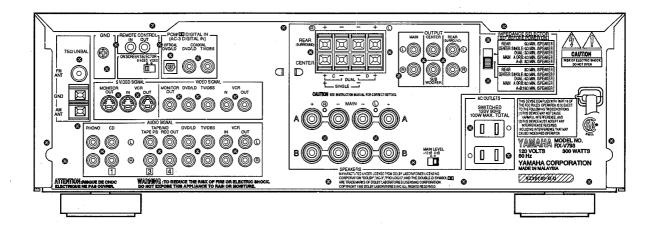
DO NOT PLACE SOLDER, ELECTRICAL/ELECTRONIC OR PLASTIC COMPONENTS IN YOUR MOUTH FOR ANY REASON WHAT SO EVER!

Avoid prolonged, unprotected contact between solder and your skin! When soldering, do not inhale solder fumes or expose eyes to solder/flux vapor!

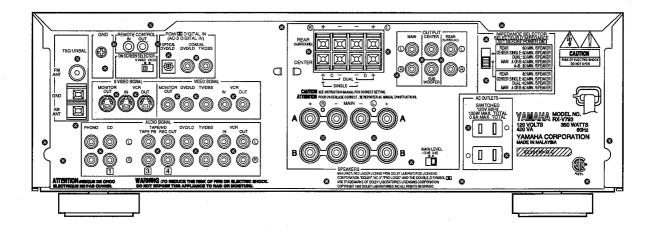
If you come in contact with solder or components located inside the enclosure of this product, wash your hands before handling food.

# REAR PANELS

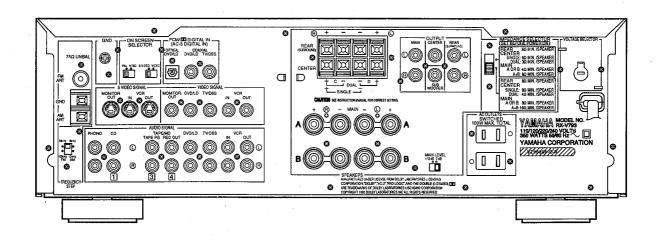
## ▼RX-V793/R-V1103 U model



## ▼RX-V793/R-V1103 C model

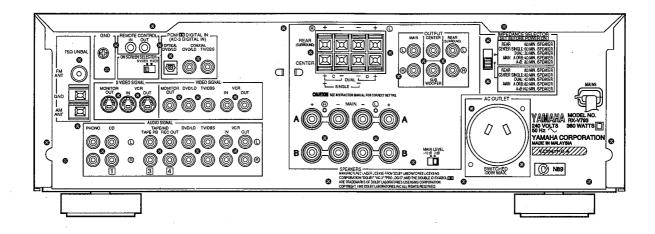


#### ▼RX-V793/R-V1103 R, T models

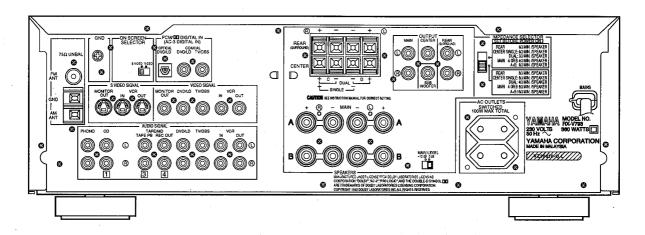


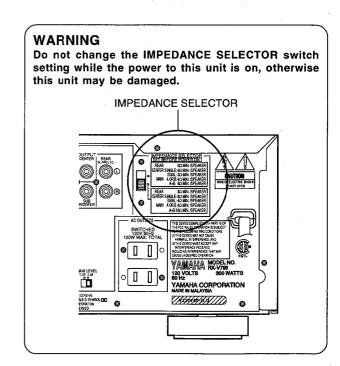
#### RX-V793/R-V1103

#### ▼RX-V793/R-V1103 A model



#### ▼RX-V793 L model





# **■ SPECIFICATIONS**

Minimum RMS Output Power pe	r Channel
RX-V793	•
MAIN, 20Hz to 20kHz, 0.04%	
CENTER, 20Hz to 20kHz, 0.07	
REAR, 20Hz to 20kHz, 0.07%	THD, 8Ω80W+80W
R-V1103	
MAIN, 1kHz, 0.07% THD, 8Ω	100W+100W
CENTER, 1kHz, 0.07% THD, 8	Ω 100W
REAR, 1kHz, 0.07% THD, 8Ω	100W+100W
Maximum Power per Channel (R	,T models only)
MAIN, 1kHz, EIAJ, 10% THD,	
CENTER, 1kHz, EIAJ, 10% TH	
REAR, 1kHz, EIAJ, 10% THD,	
Dynamic Power per Channel (IH	
MAIN, 8/6/4/2Ω	
Dynamic Headroom (U, C, model	ls only)
8Ω	
IEC Power (L model only)	
MAIN, 1kHz, 0.04% THD, $8\Omega$	95\\
Power Band Width	
MAIN, 0.09% THD, 40W/8Ω	10Hz to 50kHz
Damping Factor	
MAIN, 20Hz to 20kHz, (SP.A) 8	SO 80 or more
Innut Concitivity/Impodance	
PHONO MM	2.5m\//47kO
CD, etc	
Maximum Input Signal Level	1301117/47 K32
PHONO MM, 1kHz, 0.04% THI	110m\
CD, etc, 1kHz, 0.5% THD (Effe	ct on)2.2v
Output Level/Impedance	4501/0 71-0
REC OUT	
PRE OUT (MAIN) SUB WOOFER (MAIN SP : SM	2.0V/1.1K\$2
Headphone Jack Rated Output/II	
1kHz, 150mV, 8Ω	
Frequency Response (20Hz to 20	
CD, etc, MAIN	
RIAA Equalization Deviation (20	
PHONO MM	
Total Harmonic Distortion (20Hz	
PHONO MM to REC OUT (1V)	
CD, etc to MAIN SP OUT (40W	
Signal-to-Noise Ratio (IHF-A-Net	work)
PHONO MM, Input Shorted (5r	nV) REC OUT 86dE
CD, etc, Input Shorted, SP OU	T (Effect off) 96dB
Residual Noise (IHF-A-Network)	
MAIN, SP OUT	170µV
Channel Separation (Vol30dB,	Effect off)
PHONO MM, Input Shorted, 1k	Hz/10kHz60dB/55dB
CD, etc, Input 5.1kΩ Shorted, 1	kHz/10kHz 60dB/45dB
Tone Control Characteristics	
BASS: Boost/cut	±10dB (50Hz)
	350Hz
TREBLE : Boost/cut	+10dB (20kHz)
	3.5kHz
Filter Characteristics	0.0KI IZ
MAIN, REAR SP SMALL : H.P.	F fc = 90Hz 12dB/oot
SUB WOOFER: L.P.F	
OUD WOULD LEFT.	
	' EMD (EULI-)
Bass Extension	

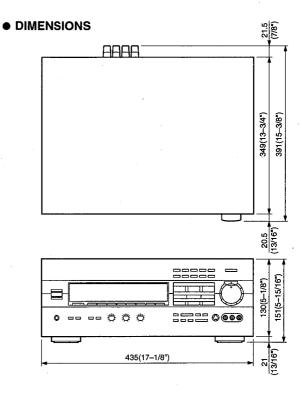
Tuner Output Level/Impedance	
FM (100% mod.)	
1kHz U, C, models 500mV/2.2k	
40kHz Dev. R, T, A, L models 400mV/2.2k	Ω
AM (30% mod. 1kHz) 150mV/2.2k	Ω
	_
■ FM SECTION	
Tuning Range	_
U, C models87.5 to 107.9MH	17
A, L models87.50 to 108.00MH	
R, T models	 
50dB Quieting Sensitivity (IHF, 75 Ω)	-
Mono	sf)
Stereo	
Image Response Ratio	,
U, C, R, T models 45d	В
A, L models 80d	
IF Response Ratio	
U, C, R, T models 70d	В
A, L models 80d	
Spurious Response Ratio 70d	В
AM Suppression Ratio 55d	В
Capture Ratio 1.5d	
Alternate Channel Selectivity	
U, C, R, T models 85d	В
Selectivity (two signals, 40kHz Dev.)	
A, L models 70d	В
Signal-to-Noise Ratio	
Mono/Stereo (IHF)	
U, C, R, T models 80/75d	В
Mono/Stereo (DIN-weighted, 40kHz Dev.)	
A, L models 75/70d	В
Harmonic Distortion	
Mono/Stereo (1kHz) 0.1/0.29	%
Stereo Separation	
1kHz 50d	В
Frequency Response	
20Hz to 15kHz 0±1.5d	B
	_
M AM SECTION	_
Tuning Range	
U, C models530 to 1,710kH	Ιz
A, L models531 to 1,611kH	
R, T models 530 to 1,710/531 to 1,611kH	
Usable Sensitivity100µV/r	
Selectivity	
Signal-to-Noise Ratio50d	
Image Response Ratio 40d	В
Spurious Response Ratio 50d	В
Harmonic Distortion (1kHz) 0.39	%
	_

Video Signal Type	
U, C modelsNT	
A, L modelsF	
R, T modelsNTSC/F	PAL
Video Signal Level 1Vp-p/7	
S-Video Signal Level	
Y 1Vp-p/7	'5Ω
C 0.286Vp-p/7	<b>'</b> 5Ω
Maximum Input Level1.5V	p-p
Signal-to-Noise Ratio50	
Monitor Output Frequency Response 5Hz~10MHz, -3	
■ GENERAL	
Power Supply	
U, C models AC 120V, 60	
A model AC 240V, 50	
L model AC 230V, 50	
T model AC 220V, 50	)H
R model AC 110/120/220/240V, 50/60	)H
Power Consumption	
U model 30	
C model 350W/420	V
A, L, R, T models 35	
Maximum Power Consumption (R model only) 69	0٧
AC Outlets	
U, C, L, R, T models, Switched x 2 100W max (To	tal
A model, Switched x 1 100W r	na
Dimensions (W x H x D) 435 x 151 x 391	mn
(17-1/8" x 5-15/16" x 15-3	
Weight	
U, C models 12.0kg (26 lbs 7	oz
R, T, A, L models 13.0kg (28 lbs 11	
Accessories AM loop antenna	
Indoor FM antenna	
Remote Control Transmitter	
Label, Remote Control	
Battery (size "AA", "R06")	
Battery (Size AA , 1100 )	_

<sup>\*</sup> Specifications subject to change without notice.

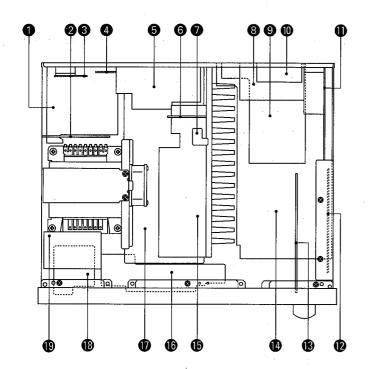
U	USA model
C	Canadian model
A	Australian mode
	Singapore mode
R	General model
T	China model

Manufactured under license from Dolby Laboratories Licensing Corporation. "Dolby", "AC-3", "Pro Logic", and the double-D symbol \(\sigma\) are trademarks of Dolby Laboratories Licensing Corporation. Copyright 1992 Dolby Laboratories, inc. All rights reserved.



Units: mm (inch)

# **■ INTERNAL VIEW**



- 1 P. C. B. INPUT (3)
- 2 P. C. B. OPERATION (6)
- 3 P. C. B. INPUT (4) (R model)
- 4 P. C. B. MAIN (7)
- **5** P. C. B. MAIN (4)
- 6 P. C. B. MAIN (5)
- P. C. B. MAIN (8)
- 8 P. C. B. OPERATION (4)
- **9** P. C. B. INPUT (2)
- P. C. B. OPERATION (8) (U,C,A models)
- 1 P. C. B. TUNER
- **P**. C. B. DSP
- (8) P. C. B. OPERATION (7)
- (1) P. C. B. INPUT (1)
- **(b)** P. C. B. MAIN (3)
- (6) P. C. B. OPERATION (5)
- **1** P. C. B. MAIN (1)
- 18 P. C. B. MAIN (2)
- (9) P. C. B. MAIN (6)

# ■ DISASSEMBLY PROCEDURES (Remove parts in disassembly order as numbered.)

- 1. Removal of Top Cover
- a. Remove 4 screws (1), and 4 screws (2) in Fig. 1.
- 2. Removal of Bottom Cover
- a. Remove 6 screws (3) in Fig. 1.
- 3. Removal of Front Panel
- a. Remove 4 knobs.
- b. Remove 6 screws (4) in Fig. 1.

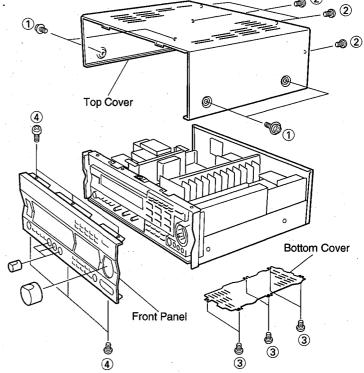


Fig. 1

# **■ SELF DIAGNOSIS FUNCTION**

# 1. PURPOSE AND OPERATION

The RX-V793/R-V1103 has a Self Diagnosis Function to locate a faulty part, if any, by inspecting and taking measurements.

There are 15 main items in the diagnostic menu and some of them have sub-menu items as listed below.

No.	MAIN MENU	SUB MENU	CONTENTS
1	THROUGH	v	5ch. THROUGH
2	FRONT THROUGH		DIGITAL PS-RAM THR.
		:	FRONT MIX ON(5ch.)
3	PRO LOGIC	1. CENTER WIDE	PRO LOGIC
		2. CENTER NORMAL	PRO LOGIC
		3. CENTER PHANTOM	PRO LOGIC
		4. EFFECT OFF ANALOG L/R TH	
4	AC3F THROUGH		
5	MANUAL TEST	1. TEST LEFT	TEST NOISE
		2. TEST CENTER	TEST NOISE
		3. TEST RIGHT	TEST NOISE
		4. TEST RIGHT SUR.	TEST NOISE
		5. TEST LEFT SUR.	TEST NOISE
		6. TEST LFE	TEST NOISE
		7. TEST FRONT LEFT	TEST NOISE
		8. TEST FRONT RIGHT	TEST NOISE
		9. TEST ALL	TEST NOISE 5ch. ALL
6	DISPLAY/EFFECT OFF	1. EFFECT OFF	ANALOG L/R THROUGH
		2. VFD ALL	ANALOG L/R THROUGH
		3. VFD OFF	ANALOG L/R THROUGH
7	FACTORY PRESET	1. KEEP DATA	KEEP LAST CONDITION
		2. FACTORY PRESET	KEEP LAST CONDITION
8	AD DATA CHECK	1. KEY(CH0 – CH4)	SAME as MENU No.1
		2. PROTECTION/THERMO	SAME as MENU No.1
		3. SW/REC OUT/METER	SAME as MENU No.1
9	VERSION INFORMATION	1. MODEL/MARKET	KEEP LAST CONDITION
		2. ROM(PROGRAM)	KEEP LAST CONDITION
10	MENU EXIT & DEMO	1->2 DEMO DISPLAY	
11	DSP STATES	1. PORT/FS/AC3 MODE	KEEP LAST CONDITION
		2. SUB-CODE	KEEP LAST CONDITION
12	CENTER SPEAKER	1. CENTER WIDE	KEEP LAST CONDITION
	* *	2. CENTER NORMAL	KEEP LAST CONDITION
		3. CENTER PHANTOM	KEEP LAST CONDITION
13	REAR SPEAKER	1. REAR LARGE	KEEP LAST CONDITION
		2. REAR SMALL	KEEP LAST CONDITION
14	MAIN SPEAKER	R 1. MAIN LARGE KEEP LAST CO	
		2. MAIN SMALL	KEEP LAST CONDITION
15	LFE/BASS OUT	1. BASS SUB WOOFER	KEEP LAST CONDITION
•.		2. BASS MAIN	KEEP LAST CONDITION
	* .	3. BASS BOTH	KEEP LAST CONDITION

# 2. BEGINNING AND CANCELLATION

### (1) STARTING UP THE FUNCTION AND THE DISPLAY

There are two ways to start up. One is by using the front panel keys, another is by using the remote control transmitter. After starting up, the menu No. 1 is worked.

#### A. How to start test mode

#### • In case of using front panel keys

While pressing and hold both the "ROCK CONCERT" and "JAZZ CLUB" keys, press and hold power button for approx. 2 seconds.

## B. Settings for start-up of diagnostic program

The settings used when starting the diagnostic program are as follows.

#### 1. EFFECT LEVEL

CHANNEL	CENTER	REAR	SWFR	LFE
LEVEL (dB)	0	0	0	0

2. MUTING

: OFF

3. INPUT (VIDEO)

: DVD/LD (DVD/LD)

4. CENTER SPEAKER

: WIDE

5. REAR SPEAKER

: LARGE

6. MAIN SPEAKER7. LFE/BASS OUT

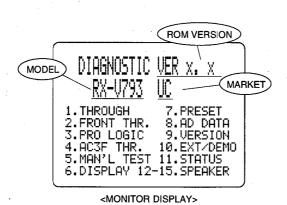
: LARGE : SWFR

# C. Start-up display

The diagnostic menu list appears on the monitor screen and the information of the protection function appears on the front panel display of the main unit.

#### Monitor display

The version information including the list of diagnostic menu items, the model, the applicable market and the ROM version appear on the monitor display. For details of the version information, refer to (9) Version under 5. CONTENTS OF DIAGNOSIS FUNCTION.



#### RX-V793/R-V1103

• FL display at start-up of diagnostic program

When the diagnostic program has started, the history (\*2) of the protection function (\*1) is displayed. If the protection function has been activated in the past, the type and voltage value are displayed. After a few seconds the diagnosis function menu will appear.

- (\*1) If some faulty condition is detected in the excess current, the power source or the DC, the power will be turned off automatically.
- (\*2) To clear the history of the protection function, select "PRESET DAT" in the diagnosis menu No.7 as described later.

History of protection function

Each case of the history of the protection function is displayed as shown below.

1 DUD/LD MO PROTEC

The protection function has not been activated.

1 DUD/LD / PROTEC

The protection function has been activated due to an overcurrent. If the power is turned on, it will turn off immediately until the overcurrent cause is removed.

1 DVD/LD PS PRT : 0

The protection function has been activated due to an abnormality in the power supply. In this state, even if the power is turned on, it will turn off after 0.5 second. The deviation from normal is indicated in the AD value. For more information on this value, refer to 5. CONTENTS OF DIAGNOSIS FUNCTION on pages 16 and 17.

1 DUD/LD DC PRT : 0

The protection function has been activated due to a DC voltage at the amplifier output. In this state, even if the power is turned on, it will turn off after 2 seconds. The deviation from normal is indicated in the AD value. For more information on this value, refer to 5. CONTENTS OF DIAGNOSIS FUNCTION on pages 16 and 17.

1 DVD/LD TMP PROTEC

If the protection function worked because of abnormal temperature of heatsink section, the power turns off instantly. For more information on this value, refer to 5. CONTENTS OF DIAGNOSIS FUNCTION on pages 16 and 17.

## 3. OPERATION AND DISPLAY WHEN STARTING DIAGNOSIS FUNCTION

# (1) Selection of diagnostic menu

The diagnostic menu and the sub-menu can be selected by using the front panel keys of the main unit or the remote control unit.

#### Selection by using the front panel keys

Use the "TUNING UP DOWN" key to select the diagnostic menu and the "SET MENU" key to select the sub-menu.

#### Selection by using the remote control unit

The diagnostic menu items No.1 through No.10 correspond to the sound field program keys No. 1 through No.10 and No.11 to the "EFFECT" key. The sub-menu changes at every push of the same key.

It is possible to call the sub-menu of other than the above diagnostic menu items. Refer to the table below for the key corresponding to each diagnostic menu item.

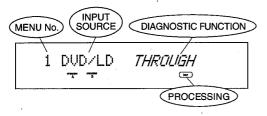
No.	MAIN MENU	REMOTE CONTROL KEYS
1	THROUGH	PRO LOGIC/DOLBY DIGITAL
2	FRONT THROUGH	ENHANCED
3	PRO LOGIC	MOVIE THEATER
4	AC3F THROUGH	TV SPORTS
5	MANUAL TEST	STADIUM
6	DISPLAY/EFFECT OFF	DISCO
7	FACTORY PRESET	ROCK CONCERT
8	AD DATA CHECK	JAZZ CLUB
9	VERSION INFORMATION	CHURCH
10	MENU EXIT & DEMO	CONCERT HALL
11	DSP STATES	EFFECT

No.	MAIN MENU	SUB MENU	REMOTE CONTROL KEY	REMOTE CODE
1	THROUGH		TAPE PLAY	7A-00
2	FRONT THROUGH		TAPE ◀◀	7A-01
3	PRO LOGIC	2. CENTER NORMAL	TAPE ▶▶	7A-02
4	AC3F THROUGH		TAPE STOP	7A-03
5	MANUAL TEST	9. TEST ALL	TAPE REC	7A-04
6	DISPLAY/EFFECT OFF	2. VFD ALL/EFFECT OFF	TAPE A/B	7A-06
12	CENTER SPEAKER	1. CENTER WIDE	TAPE DIRA	7A-07
		2. CENTER NORMAL	CD PLAY	7A-08
		3. CENTER PHANTOM	CD PAUSE	7A-09
13	REAR SPEAKER	1. REAR LARGE	CD ►►	7A-0A
		2. REAR SMALL	CD [44]	7A-0B
14	MAIN SPEAKER	1. MAIN LARGE	CD ▶▶	7A-0C
		2. MAIN SMALL	CD <b>≪</b>	7A-0D
15	LFE/BASS OUT	1. BASS SUB WOOFER	PRESET +	7A-10
		2. BASS MAIN	PRESET -	7A-11
		3. BASS BOTH	A/B/C/D/E	7A-12

#### (2) Menu display

The contents of the diagnostic function are displayed on the display panel.

<FRONT PANEL DISPLAY>



# (3) Other functions available while diagnosis function is active.

Listed below are the other functions available while the diagnosis function is active.

- · Selecting input source
- Adjusting effect level
- · Adjusting master volume
- Muting on/ off
- Turning power off

#### 4. CANCELING DIAGNOSIS FUNCTION

To cancel the diagnosis function, turn off the power. When the power is turned on the next time, the normal mode will start.

\* When the diagnosis mode is canceled by using the diagnostic menu No.10 and set back to the normal mode, the photographing mode will appear on the front panel display. When the input is set to the "TUNER", all the segments of the tuning meter will light up. Also, when it is set to DVD/LD or TV/DBS, the display will be the same as when an AC3 signal is input.

#### 5. CONTENTS OF DIAGNOSIS FUNCTION

This section describes the contents of the self diagnosis function in detail. Here the output channel names and the IC names are referred to as follows.

# (1) THROUGH

1 DVD/LD *THROUGH* ⊕

<FRONT PANEL DISPLAY>

There are two signal passages, one is for the analog input signal and the other is for the digital input signal. They are switched from one to the other automatically with a priority placed for the digital signal over the analog signal. When digital signals are input, the digital optical input has a priority over the digital coaxial input.

Automatic

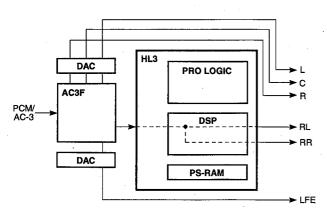
# Digital signal passage

#### <DOLBY DIGITAL>

- The signals from L, R, C and LFE are output through the AC3F.
- The signals from RL/RR are output through the AC3F and then the DSP section of HL3 as the L/ R signals.

#### <PCM DIGITAL>

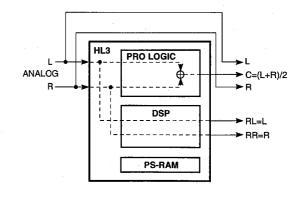
- The signals from L/R and C/LFE are output through the AC3F as the L/R signals.
- The signals from RL/RR are output through the AC3F and then the DSP section of HL3 as the L/ R signals.



# Analog signal passage

(when there is no digital signal input)

- The signals from L/R are output through the analog bypass.
- The signals from C are output through the PRO LOGIC section of HL3 as (L + R)/2.
- The signals from RL/RR are output through the DSP section of HL3 as the L/R signals.



# (2) FRONT THROUGH

<FRONT PANEL DISPLAY>

2 DVD/LD *FRONT THR* 

There are two signal passages, one is for the analog input signal and the other is for the digital input signal. They are switched from one to the other automatically with a priority placed for the digital signal over the analog signal. When digital signals are input, the digital optical input has a priority over the digital coaxial input.

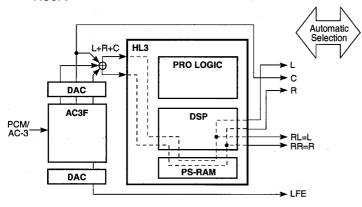
# • Digital signal passage

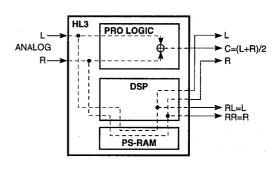
- The signals from L, R, RL and RR are output through the DSP section of AC3F to HL3 as the L+R+C signal respectively.
- The signals from C and LFE are output through the AC3F.

## Analog signal passage

(when there is no digital signal input)

- The signals from L, R, RL and RR are output through the DSP section of HL3.
- The signals from C are output through the PRO LOGIC section of HL3 as (L+R)/2.





# (3) PRO LOGIC

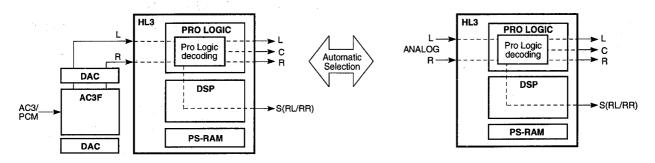
#### <FRONT PANEL DISPLAY>

3 DUD/LD *P.LGC WIDE* 

The PRO LOGIC function is activated when the AUTO INPUT BALANCE function is turned off. The digital and analog switching is available automatically with a priority placed for the digital signal over the analog signal. When digital signals are input, the digital optical input has a priority over the digital coaxial input.

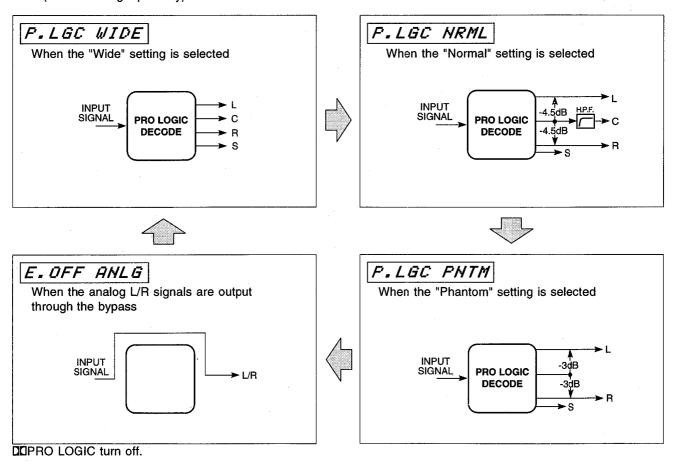
# ● PRO LOGIC for digital signal

# ● PRO LOGIC for analog signal



#### O Sub-menu

The following 4 settings are selectable; "Normal", "Wide" and "Phantom" for the center speaker and the "Effect off" (for the analog input only).



# (4) AC3F THROUGH

<FRONT PANEL DISPLAY>

4 DUD/LD ACSF THR

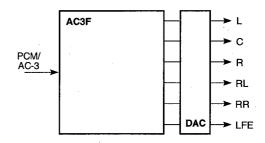
The signals from all the channels are output through the AC3F and the analog input signals are muted.

#### <DOLBY DIGITAL>

The Dolby digital signals from L, R, RL, RR, C and LFE are output through the AC3F.

#### <PCM DIGITAL>

The PCM digital signals input as L/R signals are output to L/R, C/LFE and RL/RR channels respectively.



## (5) MANUAL TEST TONE

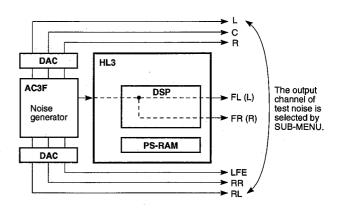
<FRONT PANEL DISPLAY>

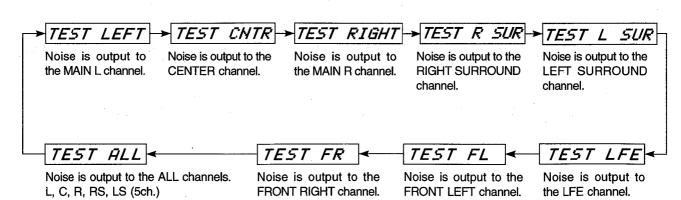
5 DVD/LD *TEST LEFT*

The test noise generated by the noise generator built into the DSP is output to the channel selected by the sub-menu.

## O Sub-menu

Select the channel for the test noise output in the sequence order as shown below.





# (6) FRONT PANEL VFD (Vacuum Fluorescent Display) check

<FRONT PANEL DISPLAY>

6 DUD/LD DISP CHECK

With the model that has VFD check and the standby functions, perform the standby LED check to check the VFD driver and segments for operation. At this time, the signals from the main L/R channels are output through the analog bypass and the effect channel is muted.

#### O Sub-menu

Either all the segments of VFD on or off can be selected. With the model that has a standby function, the LED lights up while selecting a menu.





All the segments of VFD turn on.

All the segments of VFD turn off.

# (7) FACTORY PRESET

<FRONT PANEL DISPLAY>

7 DUD/LD KEEP DATA

This menu is used to select whether or not to set the back-up data for the effect level, delay time and so on to the factory preset state.

# KEEP DATA

The back-up data is not initialized. To keep the data set by the user, check that this mode has been selected and cancel the self diagnosis function.



# PRESET DAT

When the self diagnosis function is canceled, the back-up data is initialized to the factory preset state. For the contents of the initialization, refer to page 23.

**CAUTION**: Before setting to the PRESET DATA, write down the existing preset memory contents of the Tuner in a table as shown below. (This is because setting to the PRESET DATA will cause the memory contents to be as factory set, i.e., all the preset memory by the user will be erased.)

Page	P1	P2	P3	P4	P5	P6	P7	P8
Α								
В								
С								
D		-						
E								

## (8) AD CONVERSION DATA

<FRONT PANEL DISPLAY>

8 DUD/LD *AD CHECK* 

This menu is used to check the AD input port of the CPU and the resistance value to divide the voltage. The AD conversion data detected by the software is displayed in percentage in term of 5V as 100%. The signal processing content is the "THROUGH" passage of the diagnostic menu No.1.

\* When the AD value deviates from the standard value by ±4%, normal operation will not be available. In such a case, check the resistance of the voltage divider constant, soldering condition, etc.

#### O Sub-menu

Using this menu, it is possible to check the AD value of the Input, Rec Out, Protection, Temperature Detection (not used), PAL/NTSC switch, Frequency select switch (R model) signal meter in the tuner section. While the AD value is displayed, only selection of the diagnosis menu, turning off the power and cancellation of the diagnosis function are available.

The AD value detected when the front panel key is pressed is displayed in percentage. The AD values are assigned to the keys at 10% intervals as shown in the tables below.

\* For the keys in the parentheses in the tables below, no AD values are assigned. They are used to select the sub menus.

AD value	90% (4.5V)	80% (4.0V)	70% (3.5V)	60% (3.0V)	50% (2.5V)
K0		A/B/C/D/E	PRESET 1	PRESET 2	PRESET 3
K1				:	
K2			CD	(SET MENU)	TIME/LVL +
КЗ	***	DVD/LD	TV/DBS	TAPE MONITOR	PHONO
K4		JAZZ CLUB	CHURCH	CONCERT HALL	STADIUM

AD value	40% (2.0V)	30% (1.5V)	20% (1.0V)	10% (0.5V)	0% (0.0V)
K0	PRESET 4	PRESET 5	PRESET 6	PRESET 7	PRESET 8
K1			FM/AM	MEMORY	EDIT
K2	TIME/L VL -	DLY/LVL	TUNING MODE	TUNING UP	TUNING DOWN
К3	TUNER	VIDEO AUX	VCR	ROCK CONCERT	DISCO
K4	TV SPORTS	MOVIE THEATER	ENHANCED	PRO LOGIC	EFFECT

PRESET : PRESET STATION DLY/LVL : DELAY / C / R / F / SWR





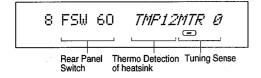
8 PSP 24 DCP 7UER 0

Value for checking Value for DC Value for Power Supply section detection VERSION

• PSP: The PSP value shows whether the supplied power voltage is correct or not. The voltage range for the normal operation is from 22 to 32. If the voltage exceeds this range, the protection function will be activated to turn off the power automatically.

● DCP: The DCP value shows whether there is an excessive DC output or not. The output range for the normal operation is from 2 to 13. If the voltage exceeds this range, the protection function will be activated to turn off the power automatically.

● VER: UC (USA/CANADA): 0, R (GENERAL/CHINA): 10, A/L (AUSTRALIA/SINGAPORE): 30, B/G (UK/GERMANY/EUROPE): 40, J (JAPAN): 50



• FSW: The FSW value shows the position of the rear panel switches such as the FREQUENCY STEP select switch, the PAL/NTSC select switch (for the R model).

FREQUENCT STEP	PAL/NTSC	VOLTAGE	AD VALUE
9kHz	NTSC	2.0V	40%
10kHz	NTSC	2.5V	50%
9kHz	PAL	3.5V	70%
10kHz	PAL	5.0V	100%

 TMP: The THM value shows the temperature of heatsink thermostic control of the system.

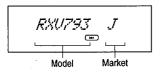
 MTR: The MTR value shows the signal sensitivity of the tuner in percentage.

# (9) VERSION

<FRONT PANEL DISPLAY>

Shown on the display are the model, the market and the ROM version.

#### O Sub-menu



#### Model:

"RXV793" = RX-V793ML R-V1103ML

#### Market :


"UC" = USA & Canadian models

"AL" = Australian & Singapore models

"BG" = British & European models

"R" = General model

"J" = Japan model



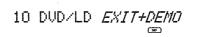
#### ● ROM Version :

A version No. is given to the program to control the microprocessor, depending on the contents. The version is updated whenever any change is made to the contents.

# (10) CANCELING DIAGNOSIS FUNCTION & ENTERING DEMONSTRATION DISPLAY MODE

When the diagnosis function is canceled by using the sub-menu, the program enters the demonstration display mode. For the signal processing contents, the menu before executing this menu will be valid.

<FRONT PANEL DISPLAY>





DEMONSTRATION DISPLAY





When the input selector is set to the TUNER position, all the segments of the tuning sensitivity meter turn on without any signal input. In addition, when the FM band is selected, the STEREO segment turns on.



When the input selector is set to the DVD/LD or TV/DBS position, the sound field program name and the DSP processing display are the same as those when the DOLBY DIGITAL signals are input without any signal input.

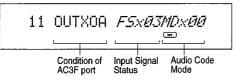
# (11) STATUS DISPLAY

<FRONT PANEL DISPLAY>

11 DVD/LD *STATUS CHK* 

Shown on the display are the digital signal and the digital processing status.

#### O Sub-menu



• OUT : The OUT value shows the output port condition of AC3F by using the hexadecimal number (8 bits). The bit #0, 1, 2, 3, 4 and 5 when expressed in the binary number correspond to the port Nos. 102, 101, 100, 99, 98 and 97 of AC3F respectively.

#0	CLOCK SELECTOR	The status becomes "1" when the effect is off and "0" otherwise during					
P102		"3-sound field processing".					
#1/#2	FS0/1 for DE-EMPHASIS	The status is set to match FS during reproduction of the software					
P101/		including PRE-EMPHASIS bit.					
P100	·	OFF   32k   44.1k   48k					
		FS0 1 1 0 0					
		FS1 0 1 0 1					
#3	DAC MUTE	The status becomes "0" when muted by DAC.					
P99							
#4	DIR CLOCK SELECTOR	The status becomes "0" during analog reproduction and "1" otherwise					
P98		when in the test mode.					
#5	DIGITAL INPUT SELECTOR	The status becomes "0" when the DVD/LD input is selected and "1"					
P97		when TV/DBS input is selected.					

• FS : Shown on the display are conditions of the input signal

		DIGITAL			
SIGNAL	32kHz 44.1kHz		48kHz	ANALOG	
DISPLAY DATA	x00	x01	x02	x03	

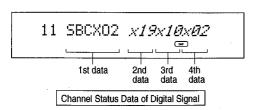
● MD : Shown on the display are the audio codes for the Dolby digital signal. For the other signals, they become indefinite.

AUDIO CODE MODE	1+1(MONO)	1/0	2/0	3/0	2/1	3/1	2/2	3/2
DISPLAY DATA	x00	x01	x02	x03	x04	x05	x06	x07



#### O Sub-menu





The channel status data of the digital signal is displayed in the 4 byte data of the hexadecimal number. When there is no digital signal input, the status becomes indefinite. In the description below, the hexadecimal number data is expressed in the LSB first binary number.

#### • FIRST DATA

This data shows the FORMAT data and the EMPHASIS information.

When the DOLBY digital signal is input, the bit #0 is "1" and it becomes "0" when the PCM digital signal is input. When the signal source has the emphasis effect, the bit #2 status becomes "1".

#### SECOND DATA

This data shows the CATEGORY code of the digital signal.

#### THIRD DATA

This data shows the source and the channel No. of the digital signal.

#### FOURTH DATA

This data shows the sampling frequency of the digital signal. When it is 32kHz, the status of bit #0 and #1 is "1". When it is 44.1kHz, the status of bit #0 and #1 is "0". Also, when it is 48kHz, the status of bit #0 is "0" and that of #1 is "1".

#### (12) CENTER SPEAKER

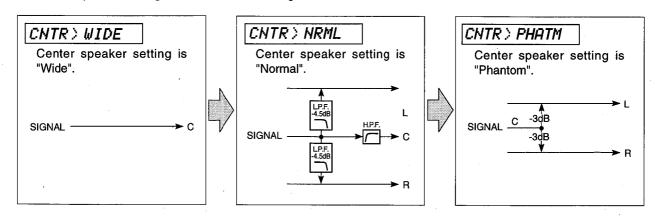
<FRONT PANEL DISPLAY>

12 DUD/LD *CNTR\WIDE* 

The mode of the center speaker can be selected.

#### O Sub-menu

The center speaker setting can be selected among WIDE, NORMAL and PHANTOM.



# (13) REAR SPEAKER

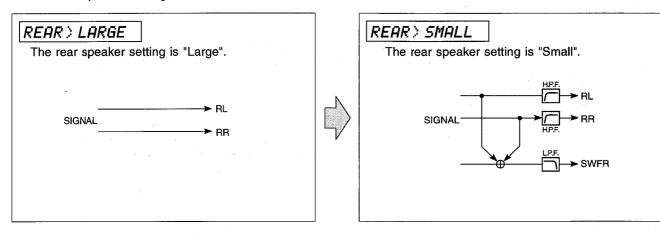
<FRONT PANEL DISPLAY>

13 DVD/LD *REAR ) LARGE* 

The mode of the rear speaker can be selected.

#### O Sub-menu

The rear speaker setting can be selected between LARGE and SMALL.



# (14) MAIN SPEAKER

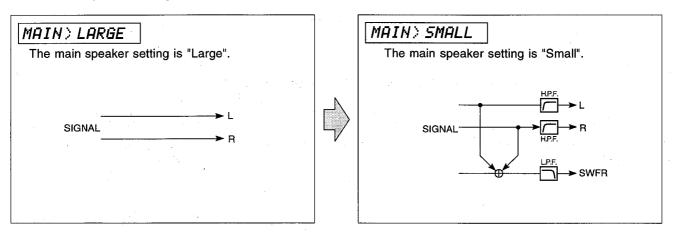
<FRONT PANEL DISPLAY>

14 DVD/LD *MAIN)LARGE* 

The mode of the main speaker can be selected.

#### O Sub-menu

The main speaker setting can be selected between LARGE and SMALL.



# (15) BASS OUT

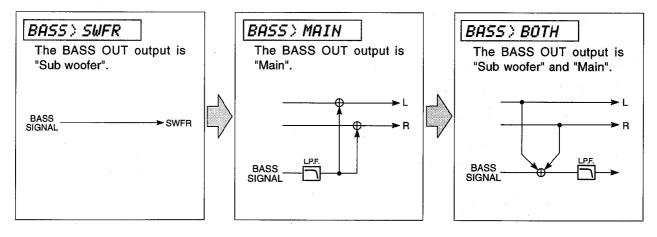
<FRONT PANEL DISPLAY>

15 DUD/LD *BASS)SWFR*

The mode of the BASS output can be selected.

#### O Sub-menu

The BASS output setting can be selected among SWFR, MAIN and BOTH. The bass signal in the figures below is the low range component of LFE and the rear.



# **FACTORY PRESET**

All the settings of the system are initialized on shipping. The settings are as follows.

• INPUT (VIDEO)

DVD/LD (DVD/LD)

# • EFFECT LEVEL

EFFECT CHANNEL	PRESET VALUE
CENTER	0 dB
RIGHT SURROUND	0 dB
LEFT SURROUND	0 dB
SUB WOOFER	0 dB

# • DSP PROGRAM

INPUT	DSP PROGRAM
PHONO	CONCERT HALL
CD	ROCK CONCERT
TUNER	DISCO
TAPE MONITOR	JAZZ CLUB
DVD/LD	70mm/DIGITAL MOVIE THEATER
TV/DBS	TV SPORTS
VCR	ENHANCED
VIDEO AUX	PRO LOGIC

# • SET MENU

No.	SET MENU	PRESET VALUE
1.	CENTER DELAY	0 ms
2.	DYNAMIC RANGE	MAX
3.	LFE LEVEL	0 dB
4.	CENTER SPEAKER	NORMAL
5.	REAR SPEAKER	SMALL
6.	MAIN SPEAKER	LARGE
7.	LFE/BASS OUT	SWFR
8.	INPUT MODE (TV/DBS)	AUTO

# • PRESET STATIONS

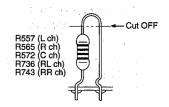
STATIO	STATION		FM FACTORY PRESET DATA (MHz)			STATION		AM FACTORY PRESET DATA (kHz)	
PAGE	NO.	U, C	R, L, G, A, B	J	PAGE	NO.	U, C, R	R, L, G, A, B, J	
	1	87.5	87.5	76.0		1	630	630	
	2	90.1	90.1	83.0		2	1080	1080	
	3	95.1	95.1	84.0		3	1440	1440	
A/C/E	4	98.1	98.1	86.0	B/D	4	530	531	
•	5	107.9	108.0	90.0		5	1710	1611	
	6	. 88.1	88.1	78.0		6	900	900	
	7	106.1	106.1	88.0		7	1350	1350	
	8	107.9	108.0	82.1		8	1400	1404	

# **■ AMP ADJUSTMENTS**

# Confirmation of Idling Current

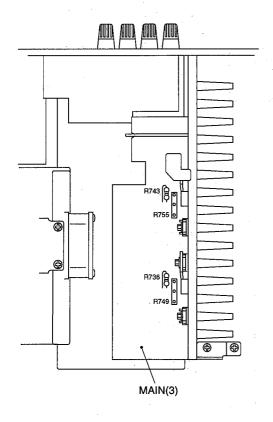
- 1) No signal applied.
- 2) Non-loaded condition.
- 3) Aging is not neccessary.

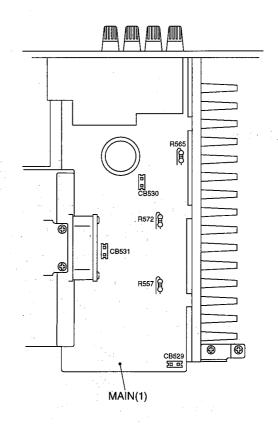
Item	Test Point	Rating (DC)	Note
MAIN L	CB529		
MAIN R	CB530		If the measured voltage exceeds 3.1mV, cut the
CENTER	CB531	0.1mV~3mV	lead wire of R557(L ch), R565(R ch), R572(C c R736(RL ch) or R743(RR ch) and then che
REAR L	R749		again if each measured value satisfies the rating.
REAR R	R755		

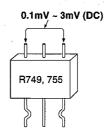


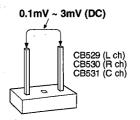
#### Note)

- If R557(L ch), R565(R ch), R572(C ch), R736(RL ch) or R743(RR ch) have already been cut off and idling current does not flow, reconnect R557(820 $\Omega$ ), R565(820 $\Omega$ ), R572(820 $\Omega$ ), R736(820 $\Omega$ ) or R743(820 $\Omega$ ).
- Q514, Q516, Q518, Q707 and Q710 are transistors for temperature correction. Apply silicone grease to the contact surface with the heat sink.









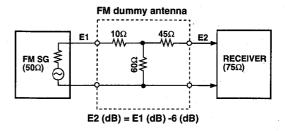
<sup>\*</sup> Confirm that the voltage at the test points is 0.25mV ~ 15mV after 60 minutes.

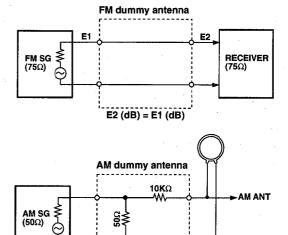
# **TUNER ADJUSTMENTS**

# Measuring Instruments

FM signal generator (FM SG) Stereo signal generator (SSG) AM signal generator (AM SG) Distortion meter (DIST. M) AC voltmeter (ACVM) DC voltmeter (DCVM) Oscilloscope Low pass filter (YLF-15, fc=15kHz) Oscillator

#### Dummy antenna

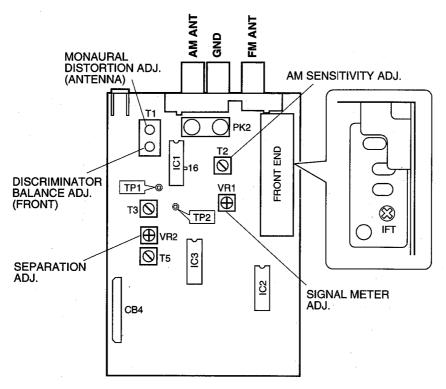




- GND

않촺

# Test point



# **FM Adjustment**

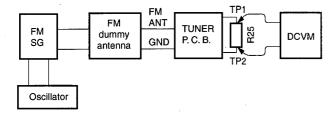
# Before Adjustment

- 1) For dB, 1μV=0dBμ Example : 60dBμ=1mV
- 100% modulation means that the frequency deviation is ± 75kHz.
- 3) Install the Matching Transformer and connect FM SG.
- 4) Set each switch to the following position unless otherwise specified.

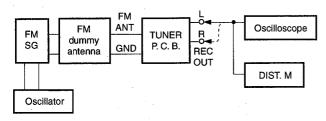
INPUT SELECT	OR	TUNEF
TUNING MODE		AUTO

# Connection diagram (Measuring instruments)

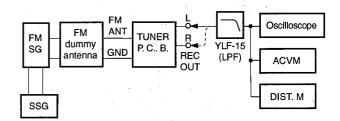
#### 1) Discriminator balance adjustment



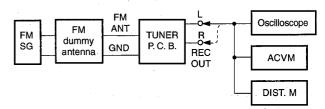
# 2) Monaural distortion adjustment



# 3) Stereo distortion adjustment/separation adjustment



# 4) Sensitivity Verification



Step	Adjustment item	Signal (ANT IN)	Reception frequency	Adjustment point	Test point	Rating
1	Rough adjustment of	FM ANT (75Ω)	98.1MHz	T1	Both ends of R25	DC 0V±100mV
	discriminator balance	98.1MHz **	* (A-4)	(Front side core)	(Between TP1 and TP2)	
		70dBµ				
		MONO 1kHz				
		100% modulation				
2	Rough adjustment of	Same as Step 1.	98.1MHz	T1	REC OUT L, R	Minimize the dis-
	monaural distortion		* (A-4)	(Antenna side core)	e de la companya de	tortion.
3	Fine adjustment of	Same as Step 1.	98.1MHz	T1	Both ends of R25	DC 0V±50mV
	discriminator balance		* (A-4)	(Front side core)	(Between TP1 and TP2)	
4	Fine adjustment of	Same as Step 1.	98.1MHz	T1	REC OUT L, R	Minimize the dis-
	monaural distortion	·	* (A-4)	(Antenna side core)		tortion (to 0.25%
		,		,		or less).
5	Verification of dis-	Same as Step 1.	98.1MHz	T1	Both ends of R25	DC 0V±50mV
	criminator balance		* (A-4)	(Front side core)	(Between TP1 and TP2)	

<sup>\*:</sup> Execution of FACTORY PRESET (Refer to page 15.) will facilitate setting reception frequency for adjustment.

<sup>\*\*</sup> Must be 98.1MHz ± 5kHz

# RX-V793/R-V1103

# See page 25 for TP locations & adjustment points.

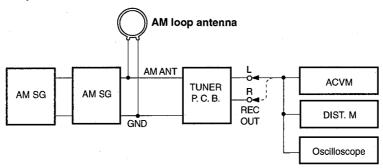
Step	Adjustment item	Signal (ANT IN)	Reception frequency	Adjusted point	Test point	Rating
6	Adjustment of	-FM ANT (75Ω)	98.1MHz	Front end IFT	Pin 16 of IC1	Adjust so that the DC voltage
	front end IFT	98.1MHz	* (A-4)			is maximum.
		30dBµ				CAUTION : Over-adjustment
		MONO				of the IFT core will reduce the
		1kHz,	}			sensitivity.
		100% modulation				Maximum ±90°
7	Verification of monau-	FM ANT (75Ω)	98.1MHz		REC OUT L, R	0.4% or less
	ral distortion	98.1MHz	* (A-4)		,	
		70dBµ				
		MONO 1kHz,			. **	
		100% modulation				and the second second
8	Verification of stereo	FM ANT (75Ω)	98.1MHz		REC OUT L, R	1% or less
_	distortion	98.1MHz	* (A-4)		1120001 2,11	STEREO indicator should
	·	70dBµ	*Tuning		, i	light.
		Stereo L or R	mode			ingric.
		1	should be			
	,	1kHz,	AUTO.			
9	Verification of sensi-	100% modulation	88.1MHz		4 5 1 7 (7 7 7 7 )	
9		FM ANT (75Ω)			ANT (75Ω)	1) Set the tuning mode to
	tivity	88.1MHz	* (A-6)			MAN'L MONO. (Muting OFF)
		98.1MHz	98.1MHz			2) S/N should be 30dB at each
		106.1MHz	* (A-4)			frequency of 88.1MHz,
		MONO 1kHz	106.1MHz			98.1MHz, and 106.1MHz.
		Modulation off	* (A-7)			3) Check to ensure that the
						voltage at the ANT terminal
						is 3dBµ (14.25dBf) or less.
						(L only : 6dBµ or less)
10	Adjustment of	FM ANT (75Ω)	98.1MHz	VR2	REC OUT L, R	With SSG output at L or R, the
·	Separation	98.1MHz	* (A-4)			signal leakage level at the
		70dBµ				other channel should be mini-
	•	Stereo L or R				mized.
		1kHz,				36dB or more
		100% modulation				
11	Adjustment of Signal	FM ANT (75Ω)	98.1MHz	VR1		Adjust so that all segments
	meter	98.1MHz	* (A-4)			light.
		45dBµ				
		MONO 1kHz			*	
		30% modulation				
		-10dBµ or less	-			Check to ensure that all seg-
		1002μ οι 1035				
12	Verification of auto	FM ANT (75Ω)	98.1MHz			ments are OFF.
	tuning	98.1MHz	* (A-4)		4-1-1-1-1-1-1-1-1-1-1-1-1-1-1-1-1-1-1-1	Automatic reception
	Coming .	23dBµ	(71-4)			should be available when
		· •		·		the tuning key is moved UP
		Stereo L or R				and DOWN.
		1kHz,				The stereo indicator should
		30% modulation				light.
		,				<ul> <li>Audio muting should be ap-</li> </ul>
						plied during tuning.

<sup>\*:</sup> Execution of FACTORY PRESET (Refer to page 15.) will facilitate setting reception frequency for adjustment.

# AM Adjustment (This should be done after FM adjustment.)

# Connection Diagram (Measuring instruments)

1) Adjustment of sensitivity




# See page 25 for TP locations & adjustment points.

Step	Adjustment item	Signal (ANT IN)	Reception frequency	Adjustment point	Test point	Rating
1	Adjustment of	AM ANT	1440kHz	T2	REC OUT	Audio output should be
-	sensitivity	1440kHz	* (B-3)			maximized.
	(1440Hz)	50dBµ				·
		1kHz				
		30% modulation				
2	Verification of	AM ANT	630kHz	T2	REC OUT	Audio output should be
	sensitivity	630kHz	* (B-1)			maximized.
	(630kHz)	50dBμ				Repeat the Step 1 and 2.
		1kHz			· ·	
		30% modulation				
3	Verification of	AM ANT	630kHz		AM ANT	Distortion should be 10% or less at
	sensitivity	630kHz	* (B-1)			each frequency.
		1080kHz	1080kHz			Check to ensure that the voltage at
		1440kHz	* (B-2)			the ANT terminal is 54dBµ or less.
		30% modulation	1440kHz			
		•	* (B-3)			
4	Verification of auto	AM ANT				Auto reception should be avail-
	tuning	60dBµ				able when the tuning key is moved
		• •				UP and DOWN.

<sup>\*:</sup> Execution of FACTORY PRESET (Refer to page 15.) will facilitate setting reception frequency for adjustment.

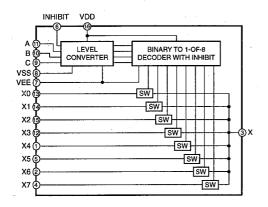
# III IC DATA

IC801 : HD6473726F 8 bit µ-COM



					,		
No.	Port	Name	Function	No.	Port	Name	Function
1	P04		N.C.	80	AN3	VERSION	Market select (A/D)
2	P05	/ST	TUNER stereo detect	79	AN2	PRD	Power amplifiler output DC detect (A/D)
3	P06	PSW	Power switch main unit key input	78	AN1	PRV	Power supply error detect (A/D)
4	P07	PRI	Power amplifier excess current	77	AN0	EXTEND	Key & signal meter expansion input (A/D)
5	Avss	GROUND	GND for A/D current detect	76	AVcc	+5V	Power supply for A/D
6	TEST	TEST	N.C.	75	PA1	NJU3711	Strobe for expantion port control
7	X2	SUBCLK	N.C.	74	PA0	SCIX	Receive data from TUNER
8	X1	SUBCLK	N.C.	. 73	P97	SCIX	Send data to each type of IC
9	Vss	GROUND	GND for system	72	P96	NJU3711	Serial data to expansion port
10	OSC1	OSC1	Clock(8MHz)	71	P95		N.C.
11	OSC2	OSC2	Clock(8MHz)	70	P94		N.C.
12	/RES	RESET	System reset	69	SO1	SCI1	Send data to AC3F, HL3
13	/IRQ0	PDT	Power detect	68	SI1	SCI1	Receive data from AC3F
14	/IRQ1	DER	DIR lock and error detect	67	SCK1	SCI1	Serial clock for AC3F,HL3
15	/IRQ2	REM	Remote control light receive signal input	66	P90	SCIX	Serial clock for each type of IC
16	/IRQ3		N.C.	65	P87	CCK	Serial clock for DIR
17	IRQ4	AC3ER	AC3F error detect	64	P86	PRY	Power relay control
18	/IRQ5	VSYNC	Video vertical synchronous input	ස	P85	VDOWN	VOL. DOWN control output
19	P16	CDO	Receive data from DIR	62	P84	VUP	VOL. UP control output
20	P33	/FMT	Full mute	61	P83	NJU3711	Serial clock to expansion port
21	FS26	SEGMENT		60	P82	ASC	Control C of extended A/D4051
22	FS25	SEGMENT		59	P81	ASB	Control B of extended A/D4051
23	FS24	SEGMENT	**	58	P80	ASA	Control A of extended A/D4051
24	FS23	SEGMENT		57	Vcc	+5V	Power supply for system
25	FS22	SEGMENT		56	FD15	DIGIT	
26	FS21	SEGMENT		55	FD14	DIGIT	
27	FS20	SEGMENT		54	FD13	DIGIT	
28	FS19	SEGMENT	Fluorescent character display	53	FD12	DIGIT	
29	FS18	SEGMENT	tube anode drive signal	52	FD11	DIGIT	
30	FS17	SEGMENT	, i	51	FD10	DIGIT	Fluorescent character display
31	FS16	SEGMENT		50	FD9	DIGIT	tube grid drive signal
32	FS15	SEGMENT	_	49	FD8	DIGIT	
33	FS14	SEGMENT	·	48	FD7	DIGIT	
34	FS13	SEGMENT	·	47	FD6	DIGIT	
35	FS12	SEGMENT		46	FD5	DIGIT	
36	FS11	SEGMENT		45	FD4	DIGIT	
37	FS10	SEGMENT		44	FD3	DIGIT	
38	FS9	SEGMENT		43	FD2	DIGIT	
39	FS8	SEGMENT		42	FD1	DIGIT	
40	Vdisp	Vdisp	Power supply for VFD drive	41	FD0	DIGIT	

# IC802 : TC74HC4051AP (extended A/D input) Analog Multiplexer/Demultiplexer



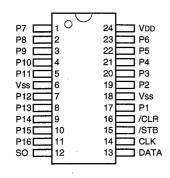
INPUT:	STA	ΙTΕ	s	"ON" CHANNEL (S)
INHIBIT	С	В	Α	"UN" CHANNEL (S)
0	0	0	0	0
0	0	0	1	1
0	0	1	0	2
0	0	1	1	3
0	1	0	0	4
0	1	0	1	5
0	1	1	0	6
0	1	1	1	7
1	X	Х	Х	NONE

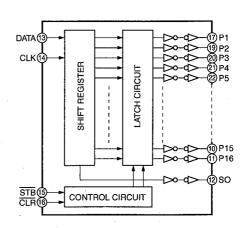
No.	PORT	Name	Function	I/O	No.	PORT	Name	Function	I/O
1	X4	K4	DSP key input	AD	16	VCC	VCC	(+) power supply	+5M
2	X6	THM	Radiator temperature detect	AD	15	X2	K2	TUNER LEVEL SET MENU etc. key input	AD
3	СОМ	СОМ	Feed port to microprocessor	0	14	X1	K1	TUNER key input	AD
4	X7	MTR	TUNER signal meter input	AD	13	X0	K0	TUNER key input	AD
5	X5	FSW *	Slide SW state input	AD	12	ХЗ	K3	DSP& INPUT key input	AD
6	INH	INH	All channels open at Hi level	G	11	Α	ASA	Control signal A from microprocessor	
7	VEE	VEE	(-) power supply	G	10	В	ASB	Control signal B from microprocessor	1
8	GND	GND	GND	G	. 9	С	ASC	Control signal C from microprocessor	1

<sup>\*</sup> FSW = DEST(9kHz/10kHz) + P/N

IC23: NJU3716L

16 bit Serial Parallel Conversion

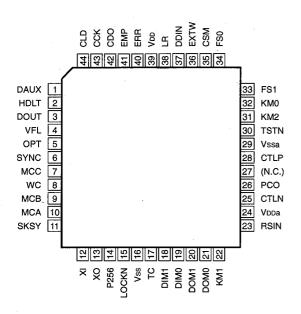


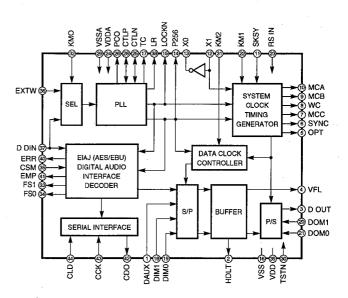


No.	Port	Name	Function	No.	Port	Name	Function
1	P7	/ICD	DIR and AC3 reset	24	VDD		
2	P8	/RMIX	BASS Mixing to MAIN	23	P6	CLD	Chip select for DIR
3	P9	SPM	Main speaker relay	22	P5	/CS	Chip select for AC3F
4	P10	/TMT	´ Tuner mute	21	P4	CET	Chip select for IC made by TOSHIBA
5	P11	SPE	Effect speaker relay	20	P3	CEL	Chip select for IC made by SANYO
6	Vss			19	P2	TES	Chip select for PLL
7	P12	VIND	Volume LED	18	Vss		
8	P13	VIA	Video input selector A	17	P1	CES	Superimpose chip select
9	P14	VIB	Video input selector B	16	/CLK		
10	P15			15	/STB		
11	P16			14	CLK		
12	SO			13	DATA		

IC3: YM3436DK

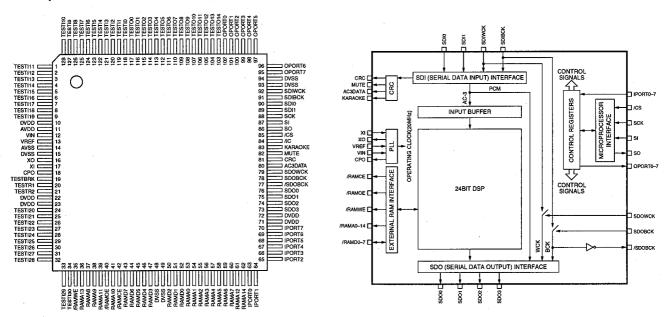
# **DIR ( Digital Format Interface Receiver )**





Pin	Pin	1/0	Function	Pin	Pin	1/0	Function	
No.	Name	",0	Tunction	No.	No. Name		- unotion	
1	DAUX	ı	Auxiliary input for audio data	26	PCO	0	PLL phase comparison output	
2	HDLT	0	Asynchronous buffer operation flag	27	(NC)			
3	DOUT	0	Audio data output	28	CTLP	1	VCO control input P	
4	VFL	0	Parity flag output	29	Vssa		VCO section power (GND)	
5	OPT	0	Fs x 1 Synchronous output signal for DAC	30	TSTN	1	Test terminal. Open for normal use	
6	SYNC	0	Fs x 1 Synchronous output signal for DSP	31	KM2	1_	Clock mode switching input 2	
7	MCC	0	Fs x 64Bit clock output	32	KM0		Clock mode switching input 0	
8	WC	0	Fs x 1Word clock output	22	E01	0	Channel status sampling frequency display	
9	MCB	0	Fs x 128Bit clock output	33	<b>33</b> FS1		output 1	
10	MCA	0	Fs x 256Bit clock output	34	FS0	0	Channel status sampling frequency display	
11	SKSY		Clock synchronization control input	34	4 750		output 0	
12	ΧI		Crystal oscillator connection or external	35	CSM	1	Channel status output method selection	
12	ΛΙ	clock input	EXTW	VT\A/ 1	External synchronous auxiliary input word			
13	XO	0	Crystal oscillator connection	36	EVIAA	1	clock	
14	P256	0	VCO oscillator clock connection	37	DDIN	1	EIAJ (AES/EBU) data input	
15	LOCKN	0	PLL lock flag	38	LR	0	PLL word clock output	
16	Vss		Logic section power (GND)	39	VDD		Logic section power (+5V)	
17	TC	0	PLL time constant switching output	40.	ERR	0	Data error flag output	
18	DIM1	1	Data input mode selection	41	EMP	0	Channel status emphasis control code	
19	DIM0	. 1	Data input mode selection	41		0	output	
20	DOM1	1	Data output mode selection	42	CDO	0	3-wire type microcomputer interface data	
21	DOM0	1	Data output mode selection	42	CDO		output	
22	KM1	1	Clock mode switching input 1	42	CCK		3-wire type microcomputer interface clock	
23	RSTN	1	System reset input	43 CCK		UK   I	output	
24	VDDa		VCO section power (+5V)	44	CLD		3-wire type microcomputer interface load	
25	CTLN	ı	VCO control input N	44	CLD		input	

IC4: YSS243B-F AC3F ( AC-3 5.1ch Full Decoder )



No.	Name	1/0	Function
1	TESTI11	l+	LSI test terminal (normally unconnected)
2	TESTI12	I+	LSI test terminal (normally unconnected)
3	TESTI13	+	LSI test terminal (normally unconnected)
4	TESTI14	1+	LSI test terminal (normally unconnected)
5	TESTI15	+	LSI test terminal (normally unconnected)
6	TESTI16	l+	LSI test terminal (normally unconnected)
7	TESTI17	1+	LSI test terminal (normally unconnected)
8	TESTI18	l+	LSI test terminal (normally unconnected)
9	TESTI19	1+	LSI test terminal (normally unconnected)
10	DVDD		+5V power supply (digital section)
11	AVDD		+5V power supply (for analog circuit in PLL section)
12	VIN	Al	PLL input terminal, connected to CPO through external analog filter)
13	VREF	Al	PLL input terminal, connected to AVDD through external analog filter)
14	AVSS		Ground (for analog circuit in PLL section)
15	DVSS		Ground (digital section)
16	ХО	0	Crystal oscillator connecting terminal
17	XI	1	Crystal oscillator connecting terminal or external clock input terminal (2.5MHz - 40.0MHz)
18	CPO	AO	PLL output terminal, connected to VIN through external analog filter)
19	TESTBRK	l+	LSI test terminal (normally unconnected)
20	TESTR1	l+	LSI test terminal (normally unconnected)
21	TESTR2	l+	LSI test terminal (normally unconnected)
22	DVDD		+5V power supply (digital section)
23	DVDD		+5V power supply (digital section)
24	TESTI20	l+	LSI test terminal (normally unconnected)
25	TESTI21	l+	LSI test terminal (normally unconnected)
26	TESTI22	l+	LSI test terminal (normally unconnected)
27	TESTI23	l+	LSI test terminal (normally unconnected)
28	TESTI24	l+	LSI test terminal (normally unconnected)
29	TESTI25	I+	LSI test terminal (normally unconnected)
30	TESTI26	l+	LSI test terminal (normally unconnected)

# RX-V793/R-V1103

IC4: YSS243B-F

AC3F ( AC-3 5.1ch Full Decoder )

No.	Name	I/O	Function
31	TESTI27	1+	LSI test terminal (normally unconnected)
32	TESTI28	1+	LSI test terminal (normally unconnected)
33	TESTI29	l+	LSI test terminal (normally unconnected)
34	TESTI30	l+	LSI test terminal (normally unconnected)
35	/RAMWE	0	External SRAM write enable signal, "L" active
36	RAMA13	0	External SRAM address output, address 13
37	RAMA8	0	External SRAM address output, address 8
38	RAMA9	0	External SRAM address output, address 9
39	RAMA11	0	External SRAM address output, address 11
40	/RAMOE	0	External SRAM output enable signal, "L" active
41	RAMA10	0	External SRAM address output, address 10
42	/RAMCE	0	External SRAM chip enable signal, "L" active
43	RAMD7	1/0	External SRAM data terminal, data bus 7
44	RAMD6	1/0	External SRAM data terminal, data bus 6
45	RAMD5	1/0	External SRAM data terminal, data bus 5
46	RAMD4	I/O	External SRAM data terminal, data bus 4
47	RAMD3	1/0	External SRAM data terminal, data bus 3
48	DVSS		Ground (digital section)
49	DVSS		Ground (digital section)
50	RAMD2	1/0	External SRAM data terminal, data bus 2
51	RAMD1	1/0	External SRAM data terminal, data bus 1
52	RAMD0	1/0	External SRAM data terminal, data bus 0
53	RAMA0	0	External SRAM address output, address 0
54	RAMA1	0	External SRAM address output, address 1
55	RAMA2	0	External SRAM address output, address 2
56	RAMA3	0	External SRAM address output, address 3
57	RAMA4	0	External SRAM address output, address 4
58	RAMA5	0	External SRAM address output, address 5
59	RAMA6	0	External SRAM address output, address 6
60	RAMA7	0	External SRAM address output, address 7
61	RAMA12	0	External SRAM address output, address 12
62	RAMA14	0	External SRAM address output, address 14
63	IPORT0	1+	DIR sampling frequency input 0 (FS0)
64	IPORT1	1+	DIR sampling frequency input 1 (FS1)
65	IPORT2	I+	Digital (optical/coaxial) signal detect (O/C)
66	IPORT3		Ground (digital section)
67	IPORT4	· I+	DIR pre-emphasis detect (EMP)
68	IPORT5	•••	Ground (digital section)
69	IPORT6		Ground (digital section)
70	IPORT7		Ground (digital section)
71	DVDD		+5V power supply (digital section)
72	DVDD	-	+5V power supply (digital section)
73	SDO3	0	PCM output terminal (MIX0, MIX1 output)
74	SDO2	0	PCM output terminal (C, LFE output)
75	SDO2	0	PCM output terminal (LS, RS output)
76	SDO1	0	PCM output terminal (L, R output)
77	/SDOBCK	0	Inverted signal of SDOBCK output
78	SDOBCK	I+	SDO output signal bit clock input terminal
79	SDOWCK	1+	SDO output signal word clock input terminal
80	AC3DATA	0	AC-3 bit stream data detect terminal
81	CRC	0	CRC error detect terminal (when decoding AC-3 bit stream data)
01	ONO	U	One end detect terminal (when decoding Ac-5 bit siteam data)

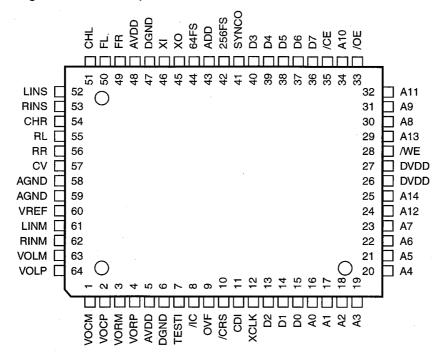
IC4 : YSS243B-F

# AC3F ( AC-3 5.1ch Full Decoder )

No.	Name	I/O	Function
82	MUTE	0	Output data mute detect terminal
83	KARAOKE	0	AC-3 karaoke data detect terminal
84	/IC	İs	Initial clear terminal
85	/CS	ls	Microprocessor interface chip select input terminal
86	so	0	Microprocessor interface serial data output terminal
87	SI	ls	Microprocessor interface serial data input terminal
88	SCK	ls	Microprocessor interface serial clock input terminal
89	SDI1	1	AC-3 bit stream (or PCM) data input terminal
90	SDI0	1	AC-3 bit stream (or PCM) data input terminal
91	SDIBCK	ı	Bit clock input terminal for SDI input signal
92	SDIWCK	T	Word clock input terminal for SDI input signal
93	DVSS		Ground (digital section)
94	DVSS		Ground (digital section)
95	OPORT7	0	General purpose output terminal
96	OPORT6	0	Reset for YSS245-F (/IC)
97	OPORT5	0	DIGITAL INPUT SELECTOR control signal A (DIA)
98	OPORT4	0	Switching DIR forced internal synchronization (KM1)
99	OPORT3	0	DAC MUTE control signal (DMT)
100	OPORT2	0	De-emphasis control signal 1 to DAC (EMP1)
101	OPORT1	0	De-emphasis control signal 0 to DAC (EMP0)
102	OPORT0	0	Control signal to switch master clock of AC3F output master clock (CLKS)
103	TESTO14	0	LSI test terminal (normally unconnected)
104	TESTO13	0	LSI test terminal (normally unconnected)
105	TESTO12	. 0	LSI test terminal (normally unconnected)
106	TESTO11	0	LSI test terminal (normally unconnected)
107	TESTO10	0	LSI test terminal (normally unconnected)
108	TESTO9	0	LSI test terminal (normally unconnected)
109	TESTO8	0	LSI test terminal (normally unconnected)
110	TESTO7	0	LSI test terminal (normally unconnected)
111	TESTO6	0	LSI test terminal (normally unconnected)
112	TESTO5	0	LSI test terminal (normally unconnected)
113	TESTO4	0	LSI test terminal (normally unconnected)
114	TESTO3	0	LSI test terminal (normally unconnected)
115	TESTO2	0	LSI test terminal (normally unconnected)
116	TESTO1	0	LSI test terminal (normally unconnected)
117	TESTO0	0	LSI test terminal (normally unconnected)
118	TESTI0	1+.	LSI test terminal (normally unconnected)
119	TESTI1	1+	LSI test terminal (normally unconnected)
120	TESTI2	I+	LSI test terminal (normally unconnected)
121	TESTI3	1+	LSI test terminal (normally unconnected)
122	TESTI4	1+	LSI test terminal (normally unconnected)
123	TESTI5	I+	LSI test terminal (normally unconnected)
124	TESTI6	I+	LSI test terminal (normally unconnected)
125	TESTI7	I+	LSI test terminal (normally unconnected)
126	TESTI8	I+	LSI test terminal (normally unconnected)
127	TESTI9	1+	LSI test terminal (normally unconnected)
128	TESTI10	1+	LSI test terminal (normally unconnected)
			1

 ${\sf AI:Input} \qquad {\sf AO:Output} \qquad {\sf I+:Built-in\;pull\;up\;resistance} \quad {\sf Is:Schmidt\;input}$ 

IC7 : YSS245-F HL3 ( Dolby-Pro-Logic Decoder + DSP )



No.	Name	I/O	Function
1	VOCM	AO	Cch multiplying DAC (-) side output, connected to (-) terminal of Cch operation amplifier
2	VOCP	AO	Cch multiplying DAC (+) side output, connected to (+) terminal of Cch operation amplifier
3	VORM	AO	Rch multiplying DAC (-) side output, connected to (-) terminal of Rch operation amplifier
4	VORP	AO	Rch multiplying DAC (+) side output, connected to (+) terminal of Rch operation amplifier
5	AVDD		+5V power supply (analog section)
6	DGND		Ground (digital section)
7	TESTI	lc	Test terminal, connected to DGND
8	/IC	Ics	Initial clear terminal
9	OVF	0	Input (LINS, RINS or ADD) overflow detect terminal
10	/CRS	Its	Serial microprocessor interface reset terminal
11	CDI	Its	Serial microprocessor interface data input terminal
12	XCLK	Its	Serial microprocessor interface clock terminal
13	D2	lt/O	External PSRAM terminal, connected to external PSRAM data terminal
14	D1	It/O	External PSRAM terminal, connected to external PSRAM data terminal
15	D0	It/O	External PSRAM terminal, connected to external PSRAM data terminal
16	A0	0	External PSRAM terminal, connected to external PSRAM address terminal
17	A1	0	External PSRAM terminal, connected to external PSRAM address terminal
18	A2	0	External PSRAM terminal, connected to external PSRAM address terminal
19	A3 .	0	External PSRAM terminal, connected to external PSRAM address terminal
20	A4	0	External PSRAM terminal, connected to external PSRAM address terminal
21	<b>A</b> 5	0	External PSRAM terminal, connected to external PSRAM address terminal
22	A6	0	External PSRAM terminal, connected to external PSRAM address terminal
23	A7	0	External PSRAM terminal, connected to external PSRAM address terminal
24	A12	0	External PSRAM terminal, connected to external PSRAM address terminal
25	A14	0	External PSRAM terminal, connected to external PSRAM address terminal
26	DVDD		+5V terminal (digital section)

IC7 : YSS245–F HL3 ( Dolby-Pro-Logic Decoder + DSP )

No.	Name	I/O	Function				
27	DVDD	,	+5V terminal (digital section)				
28	/WE	0	External PSRAM terminal, connected to external PSRAM /WE terminal				
29	A13	0	External PSRAM terminal, connected to external PSRAM address terminal				
30	A8	0	External PSRAM terminal, connected to external PSRAM address terminal				
31	A9	0	xternal PSRAM terminal, connected to external PSRAM address terminal				
32	A11	. 0	xternal PSRAM terminal, connected to external PSRAM address terminal				
33	/OE	0	xternal PSRAM terminal, connected to external PSRAM /OE terminal				
34	A10	0	External PSRAM terminal, connected to external PSRAM address terminal				
35	/CE	0	External PSRAM terminal, connected to external PSRAM /CE terminal				
36	D7	It/O	External PSRAM terminal, connected to external PSRAM data terminal				
37	D6	It/O	External PSRAM terminal, connected to external PSRAM data terminal				
38	D5	It/O	External PSRAM terminal, connected to external PSRAM data terminal				
39	D4	lt/O	External PSRAM terminal, connected to external PSRAM data terminal				
40	D3	lt/O	External PSRAM terminal, connected to external PSRAM data terminal				
41	SYNCO	0	fs (word) clock output terminal for external A/D converter				
42	256FS	0	56fs clock output terminal for external A/D converter				
43	ADD	It	Data input terminal for external A/D converter				
44	64FS	0	64fs clock output terminal for external A/D converter				
45	ХО	0	Crystal oscillator connecting terminal				
46	ΧI	lc	Crystal oscillator connecting terminal (11.2896MHz)				
47	DGND		Ground (digital section)				
48	AVDD		+5V terminal (analog section)				
49	FR	AO	FRch D/A output terminal				
50	FL	AO	FLch D/A output terminal				
51	CHL	AI/O	Capacitor connecting terminal for LINS input sample/hold				
52	LINS	Al	Lch built-in A/D input terminal				
53	RINS	Al	Rch built-in A/D input terminal				
54	CHR	AI/O	Capacitor connecting terminal for RINS input sample/hold				
55	RL	AO	RLch built-in D/A output terminal				
56	RR	AO	RRch built-in D/A output terminal				
57	CV	AO	Built-in A/D, D/A center potential output terminal				
58	AGND		Ground (analog section)				
59	AGND		Ground (analog section)				
60	VREF	Al	Built-in multiplying DAC reference potential input terminal				
61	LINM	Al	Lch built-in multiplying DAC input terminal				
62	RINM	Al	Rch built-in multiplying DAC input terminal				
63	VOLM	AO	Lch multiplying DAC (-) side output, connected to Lch operation amplifier (-) terminal				
64	VOLP	AO	Lch multiplying DAC (+) side output, connected to Lch operation amplifier (+) terminal				

Note: Letters used in the above I/O column represent as follows.

Ic : CMOS level input terminal It : TTL level input terminal

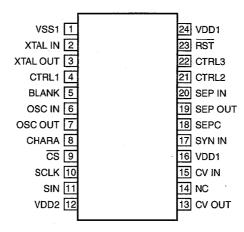
Is : Schmidt trigger input terminal

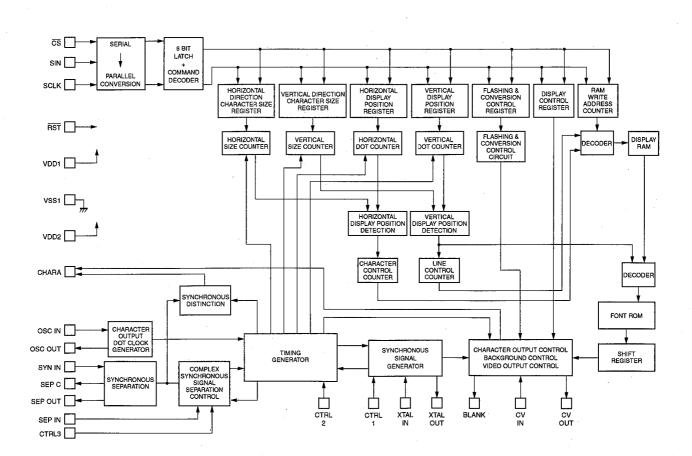
O : Digital output terminal
AI : Analog input terminal
AO : Analog output terminal

#### RX-V793/R-V1103

IC406: LC74781-9626

**Superimpose** 

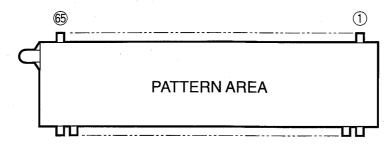




Pin No.	Symbol	Terminal name	Function
. 1	VSS1	Ground terminal	Connection to GND (Digital system ground terminal)
2	XTAL IN	Crystal oscillation	Terminal to connect the crystal of the crystal oscillator for internal synchronous
3	XTAL OUT	terminal	signal generation and a capacitor or to input an external clock. (2fsc or 4fsc)
4	CTRL1	Crystal oscillation input	Switching terminal between the mode to input a clock externally and the mode
		switching terminal	for crystal oscillation. [L] = Crystal oscillation, [H] = External clock input
5	BLANK	Blank output terminal	Terminal to output the blank signal (character and bordering OR signal) (MOD0 :
			complex synchronous signal output at [H]). When resetting (RST terminal = [L]),
			a crystal oscillation clock is output (but not when resetting by the command).
6	OSC IN	LC oscillation terminal	Terminal to connect the coil of the oscillator for character output dot clock
7	OSC OUT	1	generation and a capacitor.
8	CHARA	Character output terminal	Terminal to output a character signal (MOD0 : It becomes an output terminal to
			judge the external synchronous signal at [H] and outputs the result after judging
			existence of the external synchronous signal. When a synchronous signal exists,
	•		[H] is output.) When resetting (RST terminal = [L]), a dot clock (LC oscillation) is
			output (but it is not output when reset by the command.)
9	/CS	Enable input terminal	Serial data input enable input terminal. The serial data input becomes enable at
			[L]. A pull-up resistor is built in (hysteresis input).
10	SCLK	Clock input terminal	Input terminal of clock for serial data input.
			A pull-up resistor is built in (hysteresis input).
11	SIN	Data input terminal	Serial data input terminal. A pull-up resistor is built in (hysteresis input).
12	VDD2	Power supply terminal	Power supply terminal for complex image signal level adjustment (Power supply
			for analog system)
13	CV OUT	Video signal output terminal	Output terminal for complex image signal.
14	NC		Connected to GND or unconnected.
15	CV IN	Video signal input terminal	Input terminal for complex image signal.
16	VDD1	Power supply terminal	Power supply terminal (+5V : power supply for digital system)
17	SYN IN	Synchronous separation	Video signal input terminal of the built-in synchronous separation circuit (When
		circuit input terminal	the built-in synchronous separation circuit is not used, it becomes a horizontal
			synchronous signal input or a complex synchronous signal input.)
18	SEP C	Synchronous separation	Terminal to monitor built-in synchronous separation circuit bias voltage.
		circuit bias voltage terminal	
19	SEP OUT	Complex synchronous	Terminal to output a complex synchronous signal of built-in synchronous
		signal output terminal	separation circuit ([H] when internally synchronized at MOD1 : [H], [L] output
			when externally synchronized) (When the built-in synchronous separation circuit
			is not used, SYNIN input signal is output.)
20	SEP IN	Vertical synchronous	Terminal to input a vertical synchronous signal by integrating the output signal of
'		signal input terminal	SEPOUT terminal. Connect the integration circuit between SEPOUT terminals.
			Fix it to VDD1 when not used.
21	CTRL2	NTSC/PAL-M switching	Pin setting has a priority over switching of NTSC/PAL/PAL-M/PAL-N method.
		input terminal	The NTSC method is selected after [L]= reset.
			NTSC/PAL/PAL-M/PAL-N method setting by a command is effective.
			[H] = PAL-M method.
22	CTRL3	SEPIN input control terminal	Terminal to control whether or not to input VSYNC signal into SEPIN input
	-		terminal. [L] = VSYNC inputted, [H] = VSYNC not inputted.
23	/RST	Reset input terminal	System reset input terminal. A pull-up resistor is built in (hysteresis input).
24	VDD1	Power supply terminal (+5V)	Power supply terminal (+5V: power supply for digital system)

# ■ DISPLAY DATA (VZ31050)

● V801 : 16-BT-53GK



## • PIN CONNECTION

Pin No.	65	64	63	62	61	60	59	58	57	56	55	54	53	52	51	50	49	48	47
Connection	F2	F2	NP	P19	P18	P17	P16	P15	P14	P13	P12	P11	P10	P9	P8	P7	P6	P5	P4
Pin No.	46	45	44	43	42	41	40	39	38	37	36	35	34	33	32	31	30	29	28
Connection	P3	P2	P1	NC	NC	NC	NC	NC	NC	IC	NP	Fd	Fd	NP	IC	16G	15G	14G	13G
Pin No.	27	26	25	24	23	22	21	20	19	18	17	16	15	14	13	12	. 11	10	9
Connection	12G	11G	10G	9G	8G	7G	6G	5G	4G	3G	2G	1G	NC	NC	NC	NC	NC	NC	NC
Pin No.	8	7	6	5	4	3	2	1											
Connection	NC	NC	NC	NC	NC	NP	F1	F1											

Note 1) F1, F2 ...... Filament

3) NC ...... No Connection

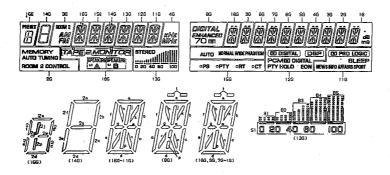
5) 1G~16G ..... Grid

2) NP ..... No Pin

4) P1~P19 ..... Datum Line

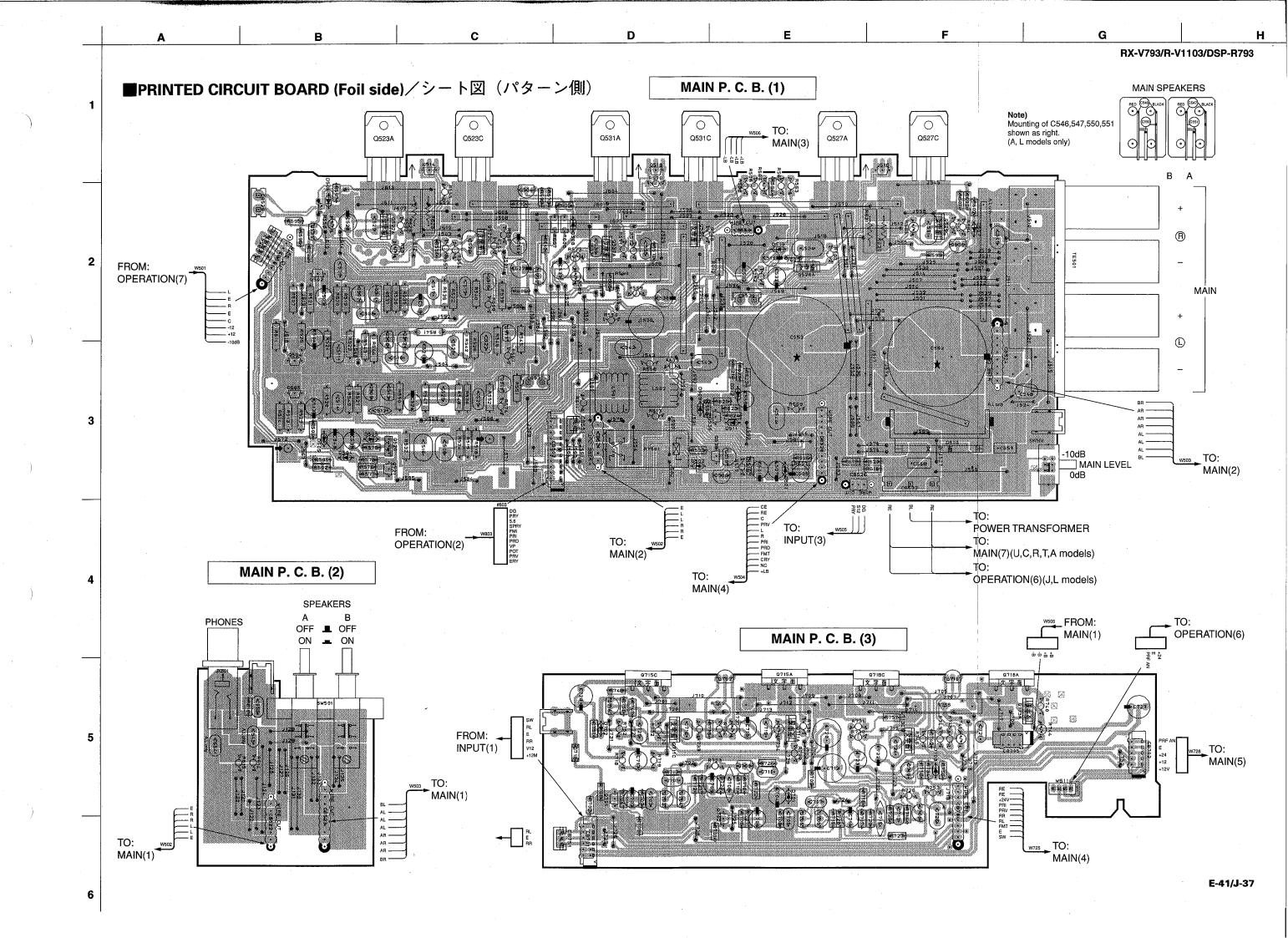
6) IC ..... Internal connection

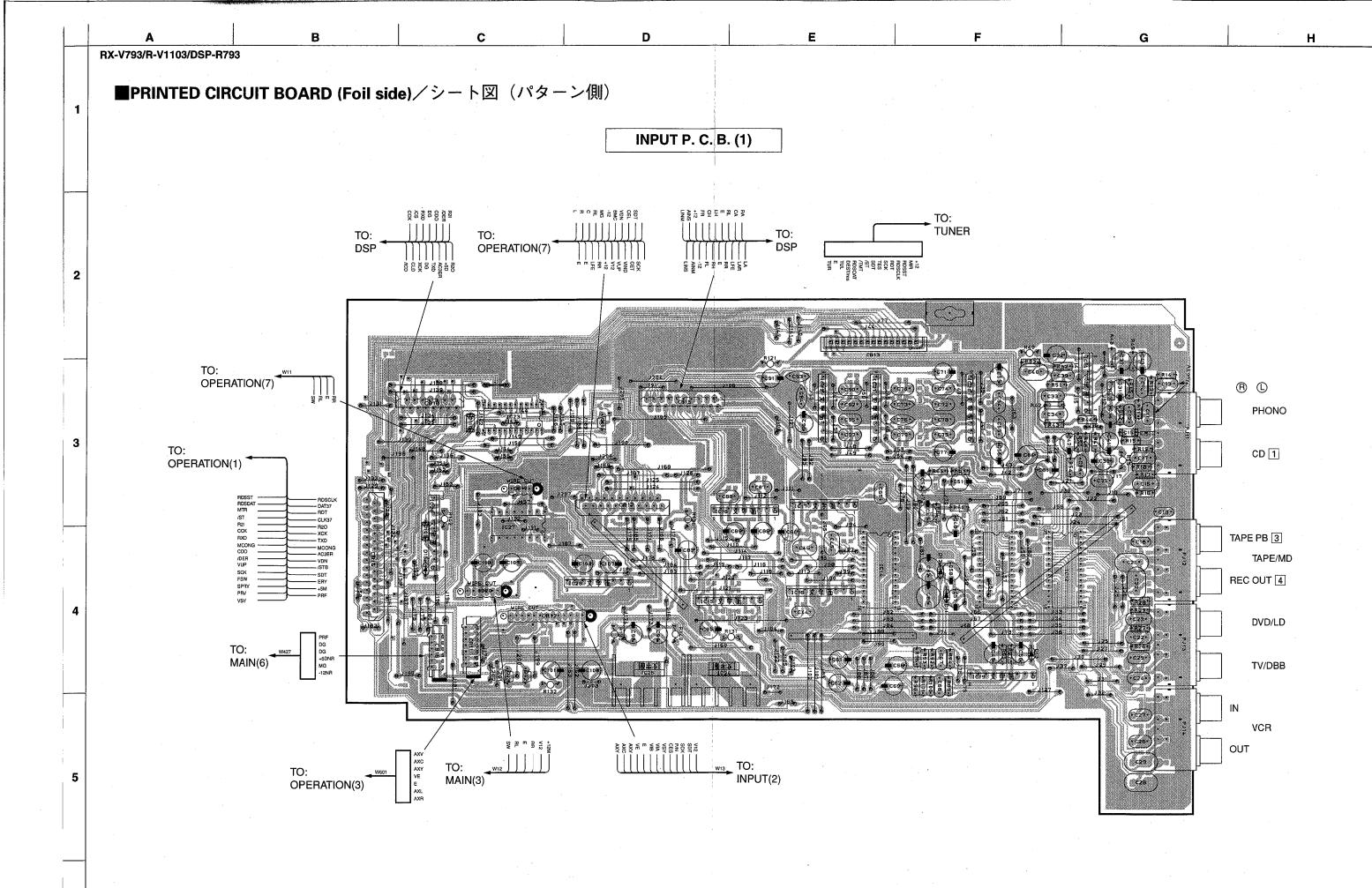
## • GRID ASSIGMENT



## • ANODE CONNECTION

	166	15G	14G	13G	126	. 11G	10G	9G	8G	7G ~5G	46	3G	26	16
P1	1a	a	1a	а	а	а	а	a	а	а	а	а	а	a
P2	1 ь	ь	16	ь	, b	b	b	ь	b	ь	b	b	ь	ь
РЗ	1 c	С	1 c	С	С	С	С	С	С	С	С	С	¢	c
P4	1 d	d	1 d	d	đ	đ	d	d	ď	d	d	d	d	d
P5	1 e	е	1 e	e	e	е	е	е	е	e	е	е	e	е
P6	1 f	f	1 f	f	f	f	f	f	f	f	f	f	f	f
P7	1 g	g	1 g	g	9	g	g	g	9	g	g	9	g	g
Р8	1 m	m	1 m	m	m	m	h	h	h	h	h	h	h	h
P9	1j,lp	),p	1j,1p	j,p	j,p	j,p	j	j	j	j	j	j	j	j
P10	1k,1r	k,r	1k,1r	k,r	k,r	k,r	k	k	k	k	k	k	k	k
P11	1h,1n	h,n	1 h ·	h	h	h	m	m	m	m	m	m	m	m
P12	PRESET	□ (PS)	1 n	n	n	c	n	n	n	n	n	n	n	'n
P13	2a	PS	2a	STEREO	(DE DIGITAL)	DO PRO LOGIC	р	р	р	р	р	р	р	р
P14	2b,2c	o (PTY)	2b	B1	(DSP)	SLEEP	r	r	r	r	r	r	r	r
P15	2d	PTY	2c	B2	PCM	NEWS	t	t	t	t	t	t	t	t
P16	2e,2f	o(RT)	2d	В3	DQ	INFO	S2	AUTO	-	-	1		_	-
P17	2g	RT	2e	84	DIGITAL	affairs	2	NORMAL	OIGITAL	-	KHZ	800M 2	MEMORY	ස්වි
P18	2j,2p	a (CT)	2f	B5	PTY HOLD	SPORT	S3	WIDE	ENHANCED		MHZ	AM	AUTO SMINUT	ms
P19	2m	CT	2g	S1	EQN	-	S4	PHANTOM	70 mm	-		FM	ROOM 2 CONTROL	_

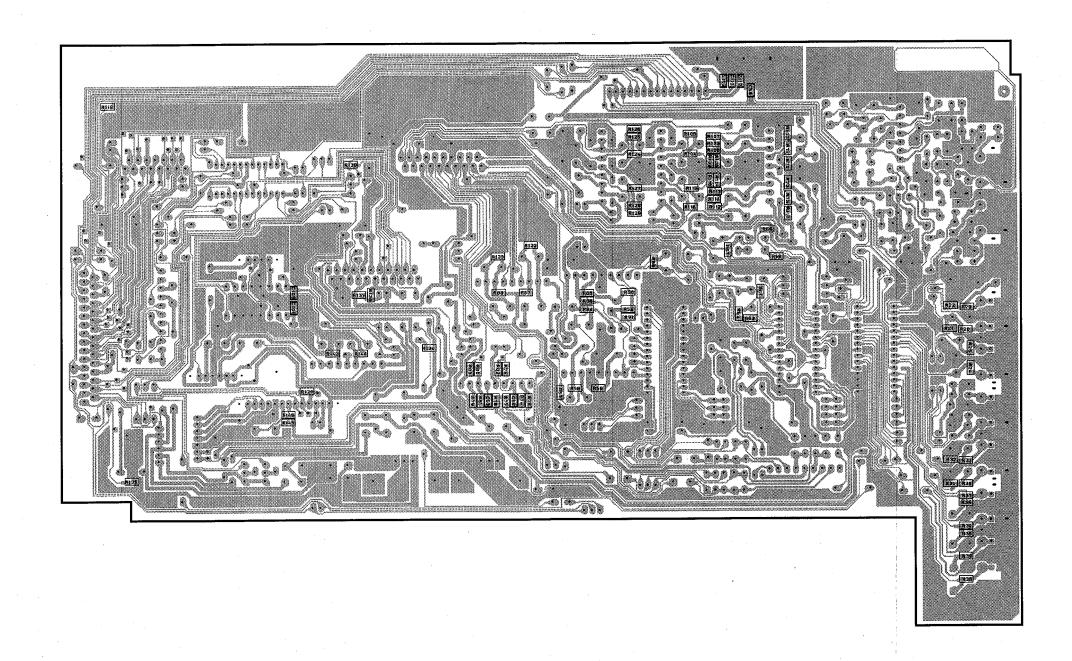


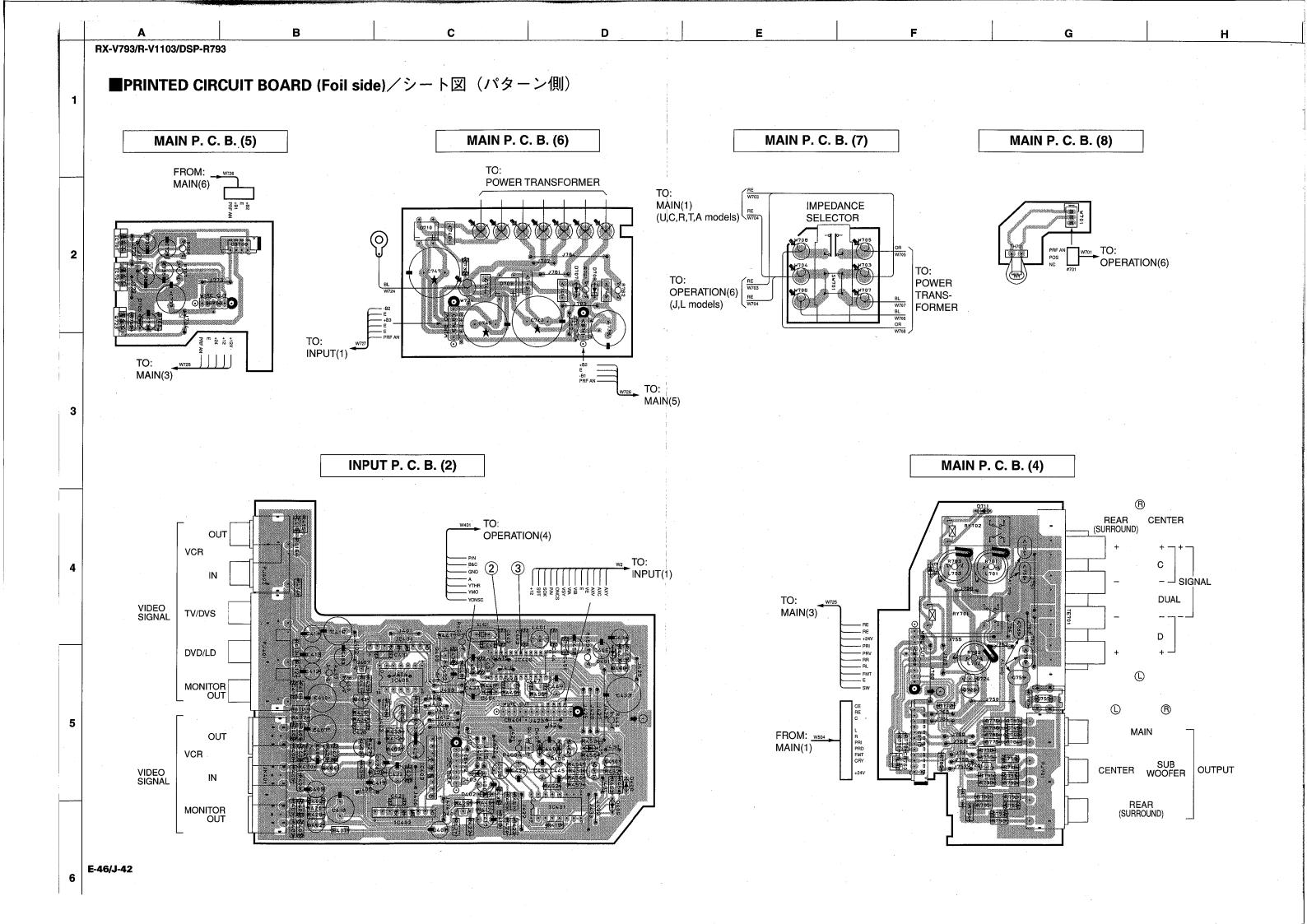


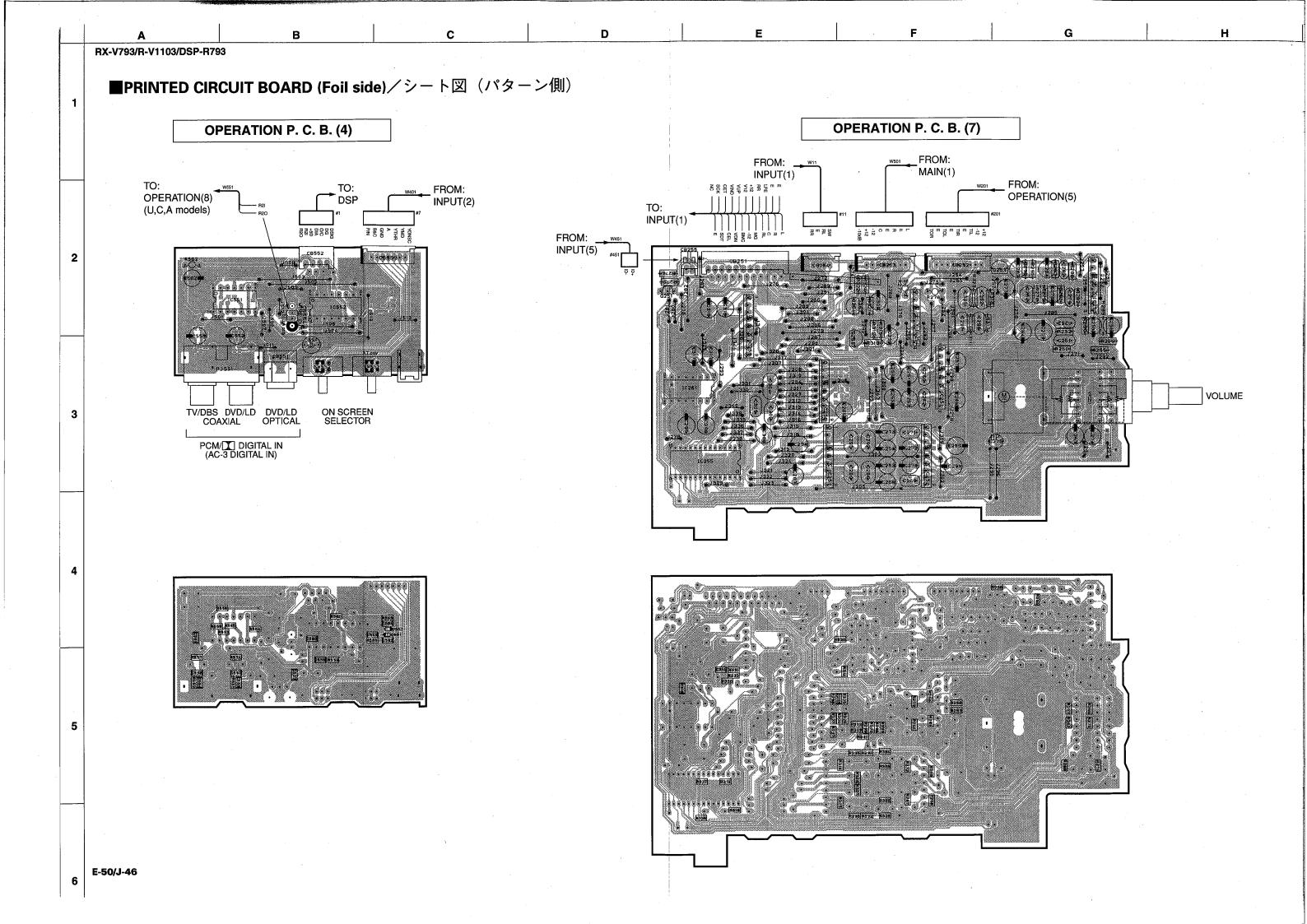
RX-V793/R-V1103/DSP-R793

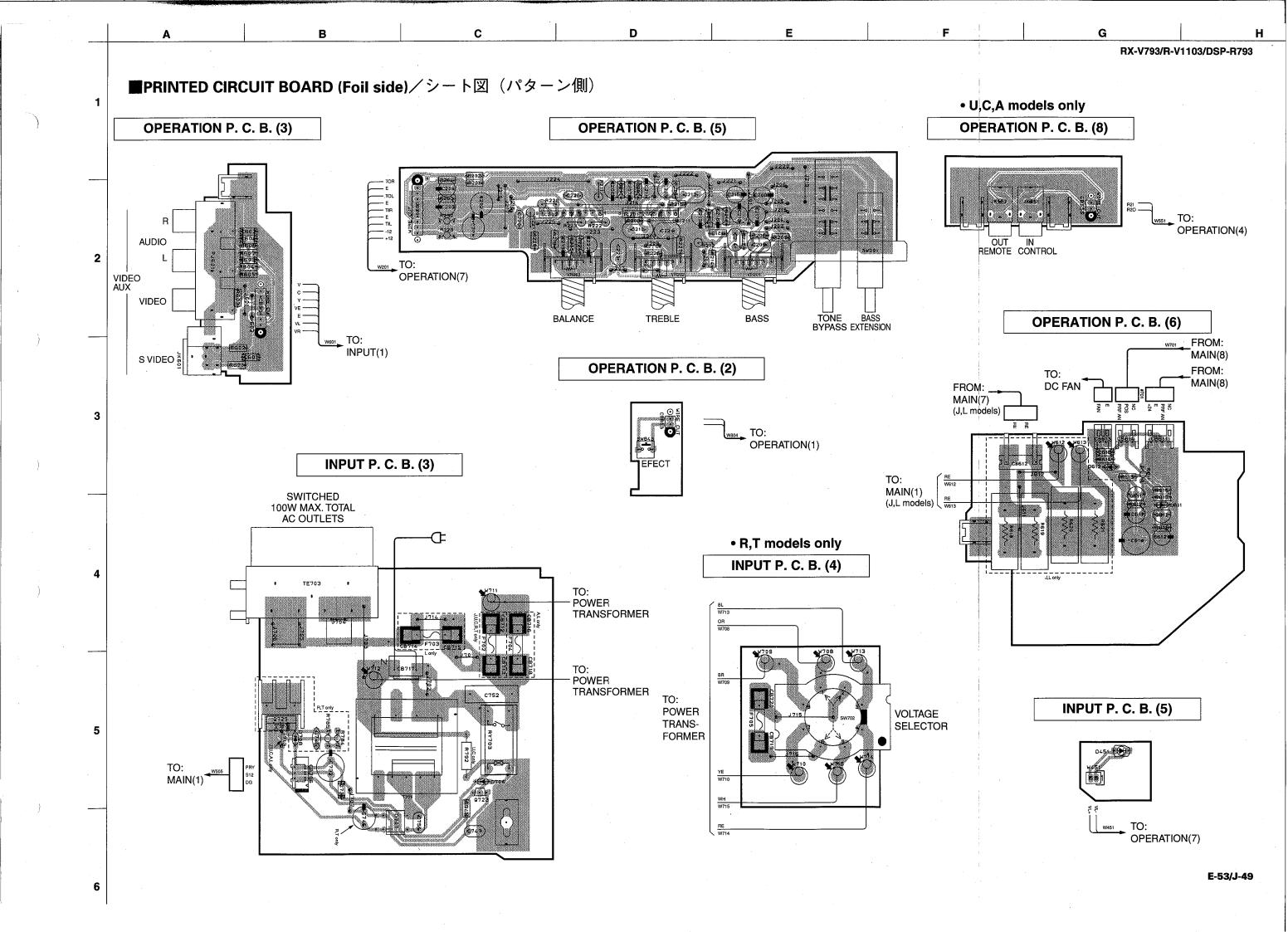
■PRINTED CIRCUIT BOARD (Foil side)/シート図(パターン側)

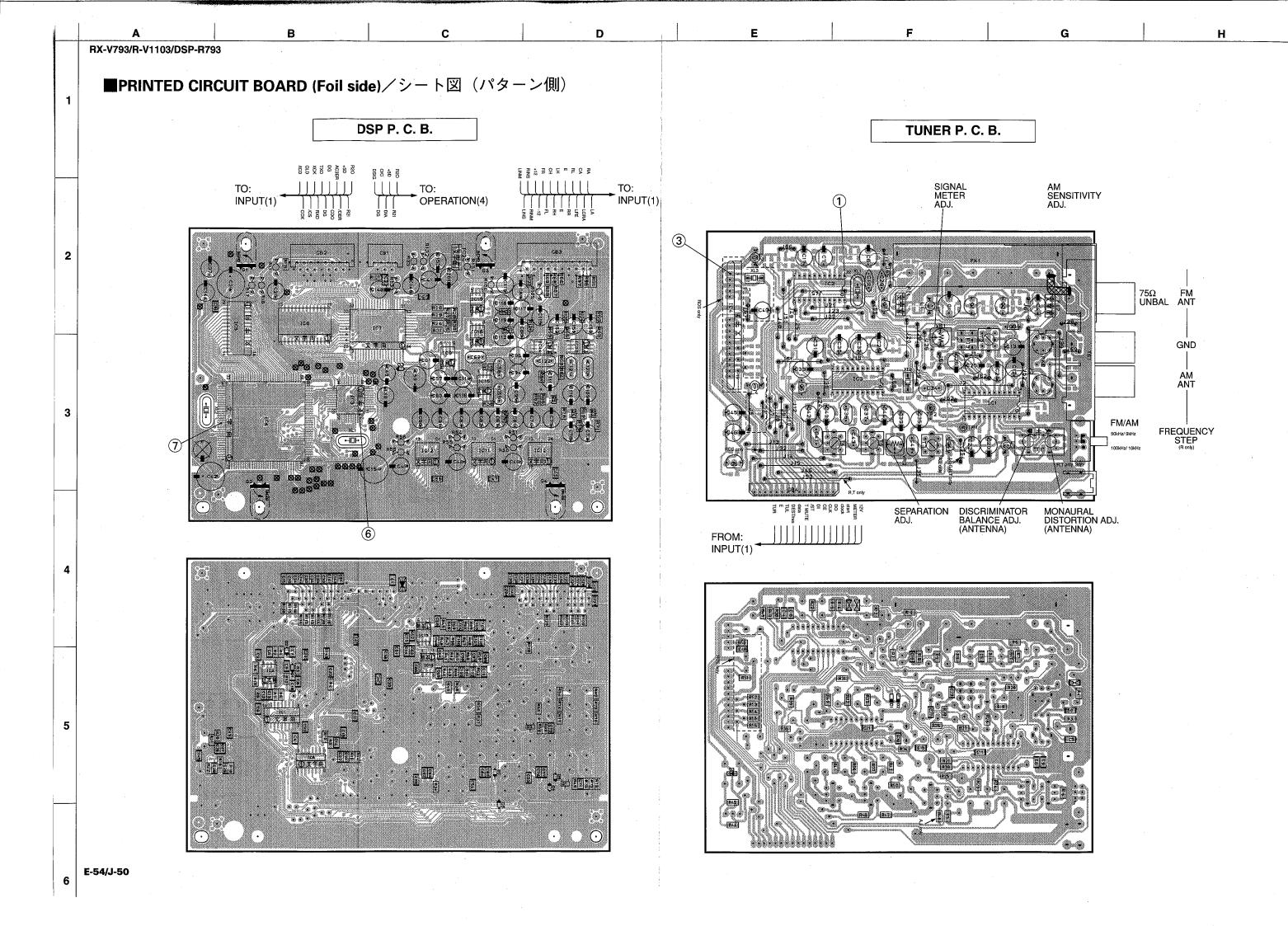
INPUT P. C. B. (1)





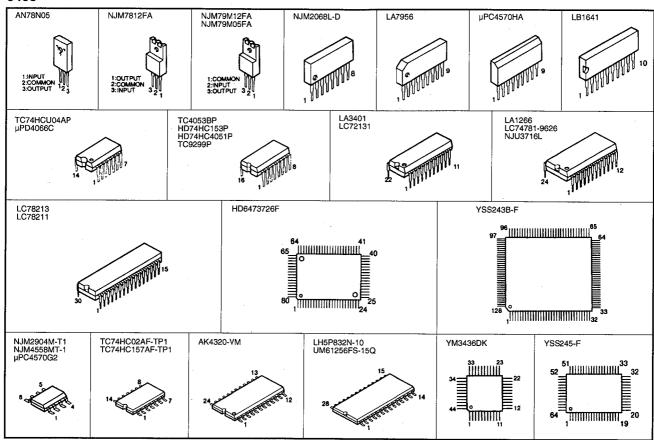




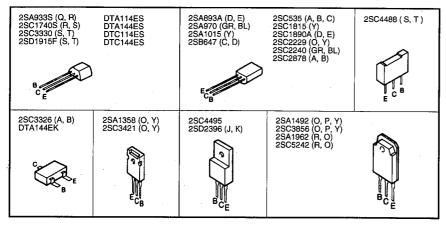


## ■ PIN CONNECTION DIAGRAM/半導体外形図

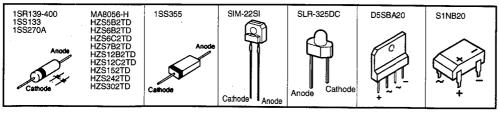
#### ICs



#### Transistors



### Diodes



1

2

3

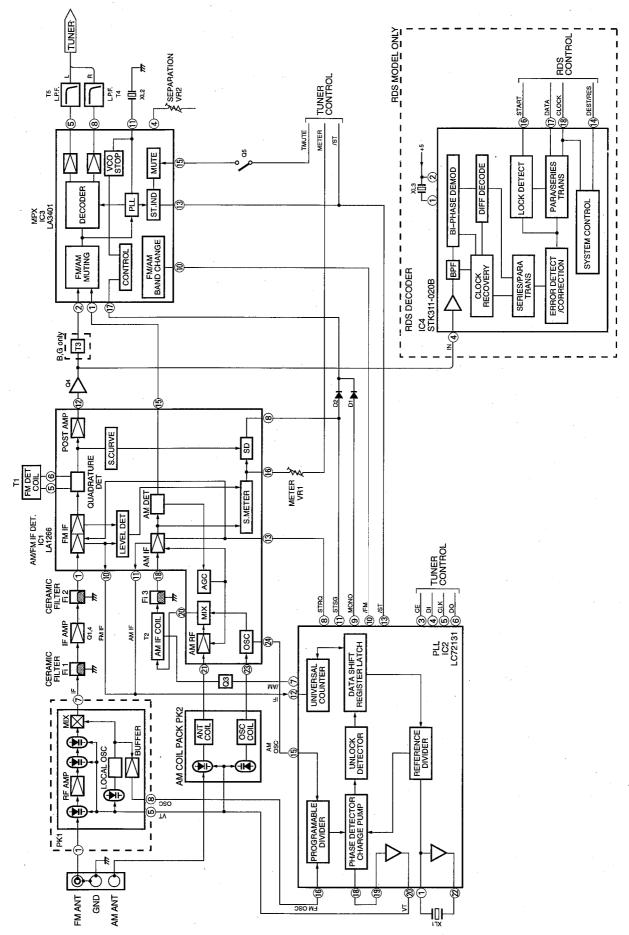
4

5

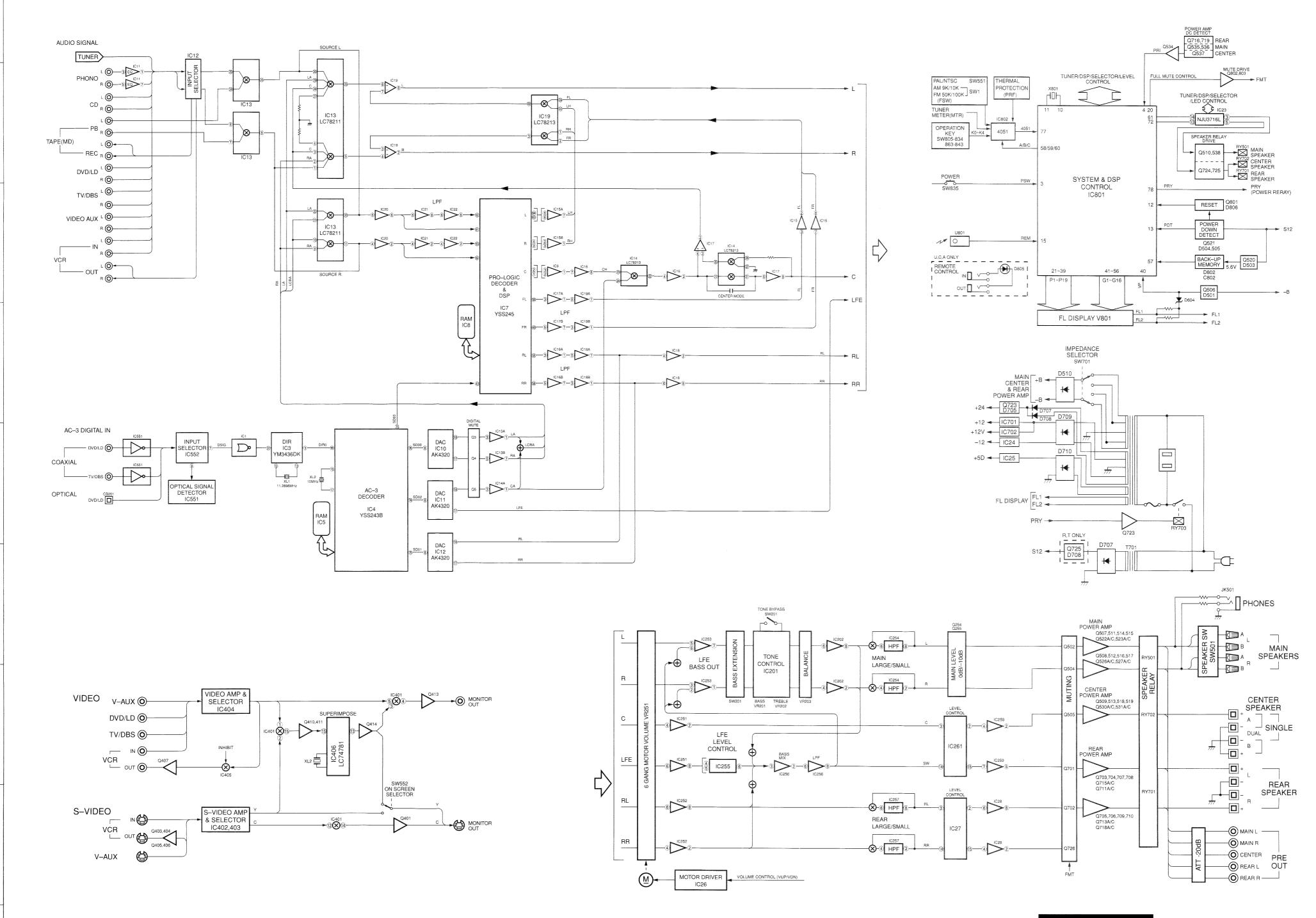
6

7

# ■ BLOCK DIAGRAM/ブロックダイアグラム



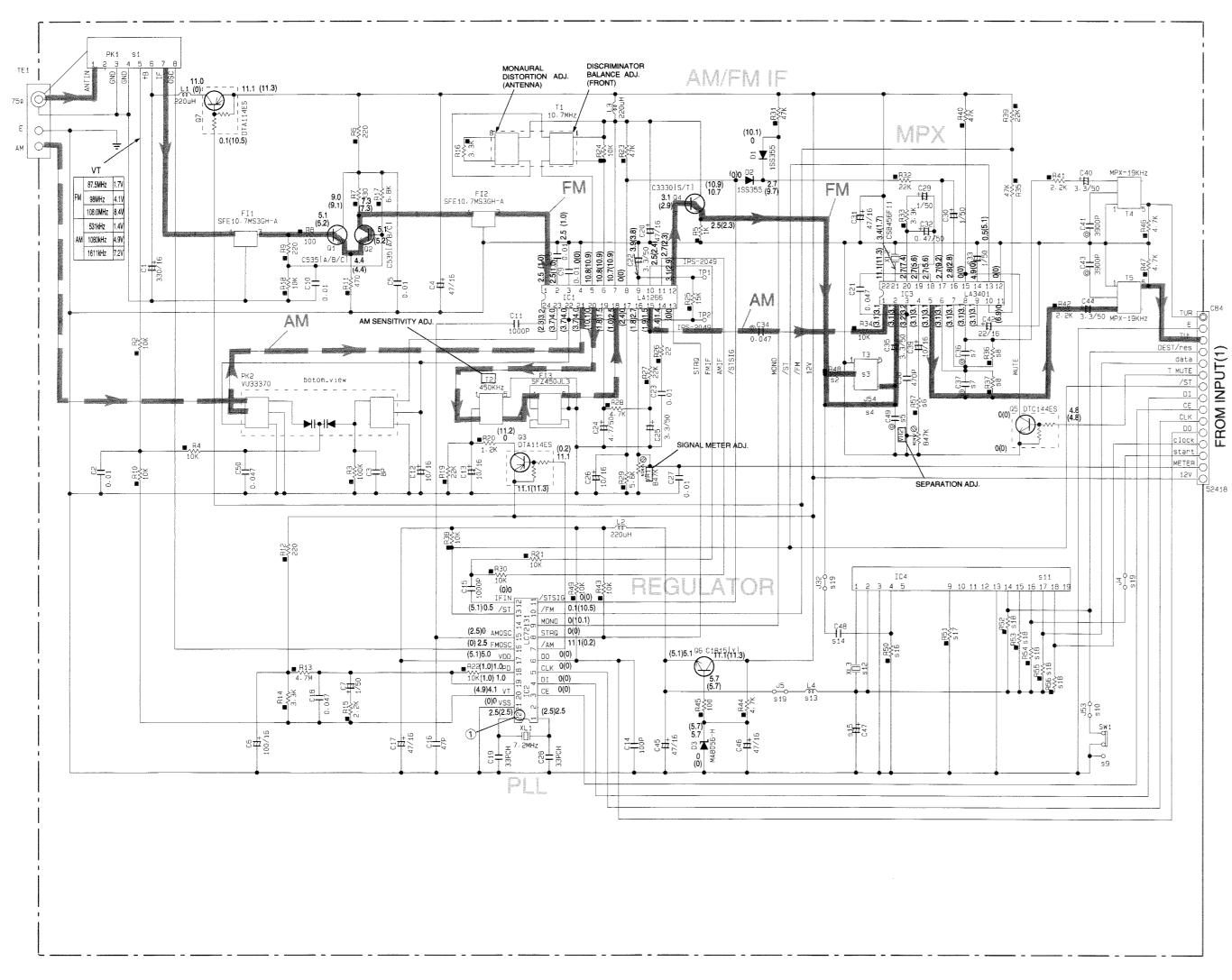
# ■BLOCK DIAGRAM/ブロックダイアグラム



RX-V793/R-V1103/DSP-R793

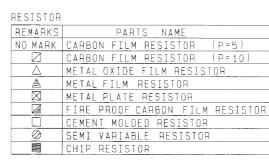
■SCHEMATIC DIAGRAM (TUNER)/総回路図


Each voltage given here represents that in the FM (98. 1MHz, STEREO) reception mode but the one in the parentheses ( ) is that in the AM (1080kHz, MAN'L) reception mode.



						O:USED
5		J	U, C	R∙T	A. B. G. L	B. G/ADS
1	PK1	VR60440	VR24220	VA24220	VQ98760	VQ98760
2	R48				4.7K	4.7K
3	Т3				SAYX	XYA2
4	J54	0	0	0		
5	C49	470P	470P	470P	120P	120P
6	R57	22K	22K	22K	1K	1K
7	C36- 37	680P	1000P	1000P	470P	470P
8	R36⋅37	75K	75K	75K	100K	100K
9	SW1			VS60260		
10	J53			0		
11	IC4					STK311-020B
12	XL3					CSB456F33
13	L4					220uH
14	C48					100P
15	C47					47/15
15	A50					47K
17	R51					33K
18	R52-56					10K
19	J4-5-32					0
20						

REMARKS	PARTS NAME			
NO MARK	ELECTROLYTIC CAPACITOR			
NO MARK	CERAMIC CAPACITOR	T		
•	CERAMIC TUBULAR CAPACITOR			
0	POLYESTER FILM CAPACITOR			
0	POLYSTYRENE FILM CAPACITOR			
<u> </u>	MICA CAPACITOR			
P	POLYPROPYLENE FILM CAPACITOR			
	SEMICONDUCTIVE CERAMIC CAPACITOR			

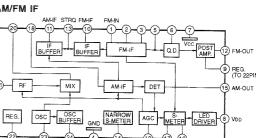




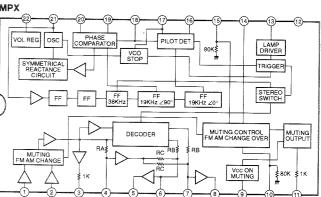
(T).... CHINA (L).... SINGAPORE

NOTICE (model) (J).... JAPANESE

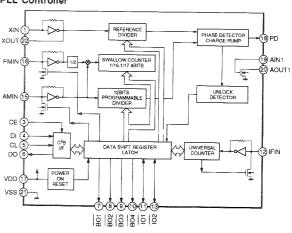


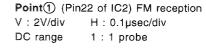


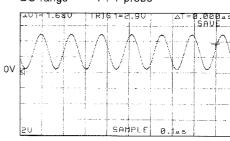
## IC3: LA3401



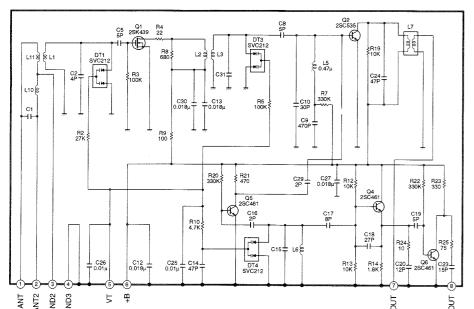
IC2 : LC72131 PLL Controller



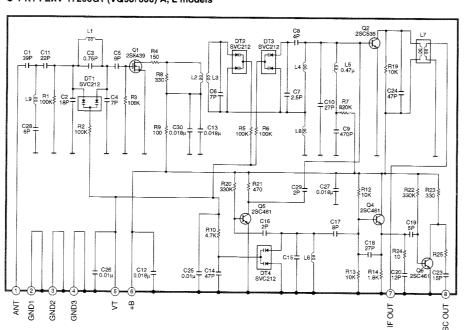




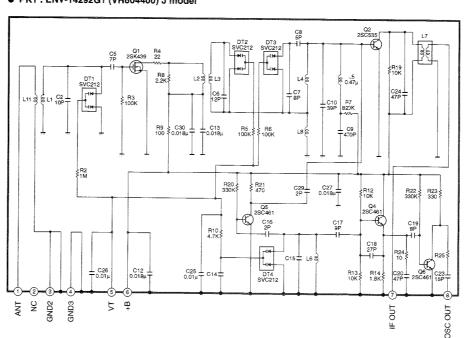
## • PK1 : EXV-17296G1 (VR242200) U, C, R, T models



## PK1 - FYV-17296G1 (V/Q987600) A 1 modele



## • PK1 : ENV-14292G1 (VR604400) J model



\* All voltage are measured with a 10MΩ/DC electric volt meter.
\* Components having special characteristics are marked <u>Λ</u> and

must be replaced with parts having specifications equal to those originally installed.

\* Schematic diagram is subject to change without notice.

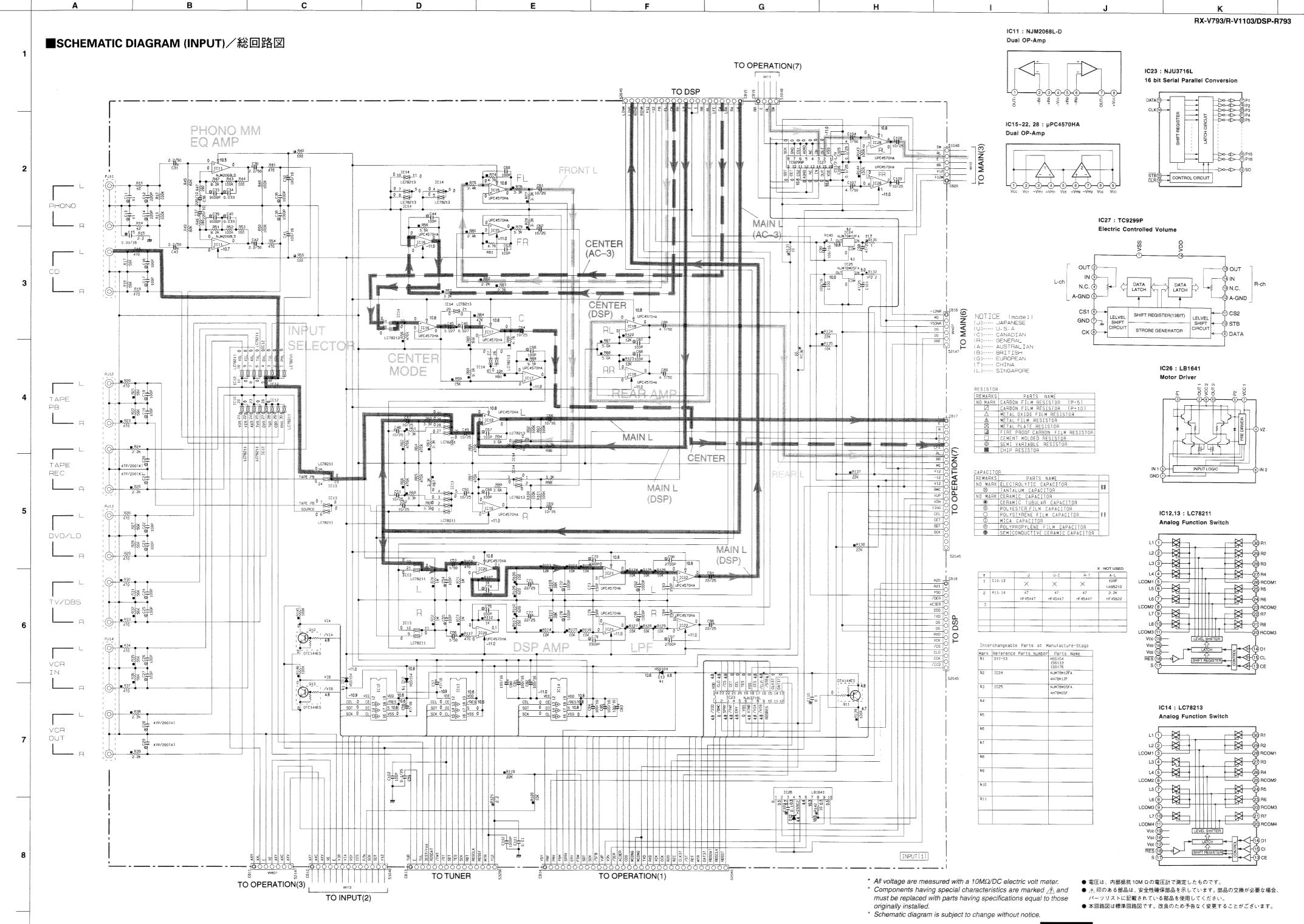
● 電圧は、内部抵抗 10M Ωの電圧計で測定したものです。

● <u>↑</u> 印のある部品は、安全性確保部品を示しています。部品の交換が必要な場合、 パーツリストに記載されている部品を使用してください。

● 本回路図は標準回路図です。改良のため予告なく変更することがございます。




E-59/J-55



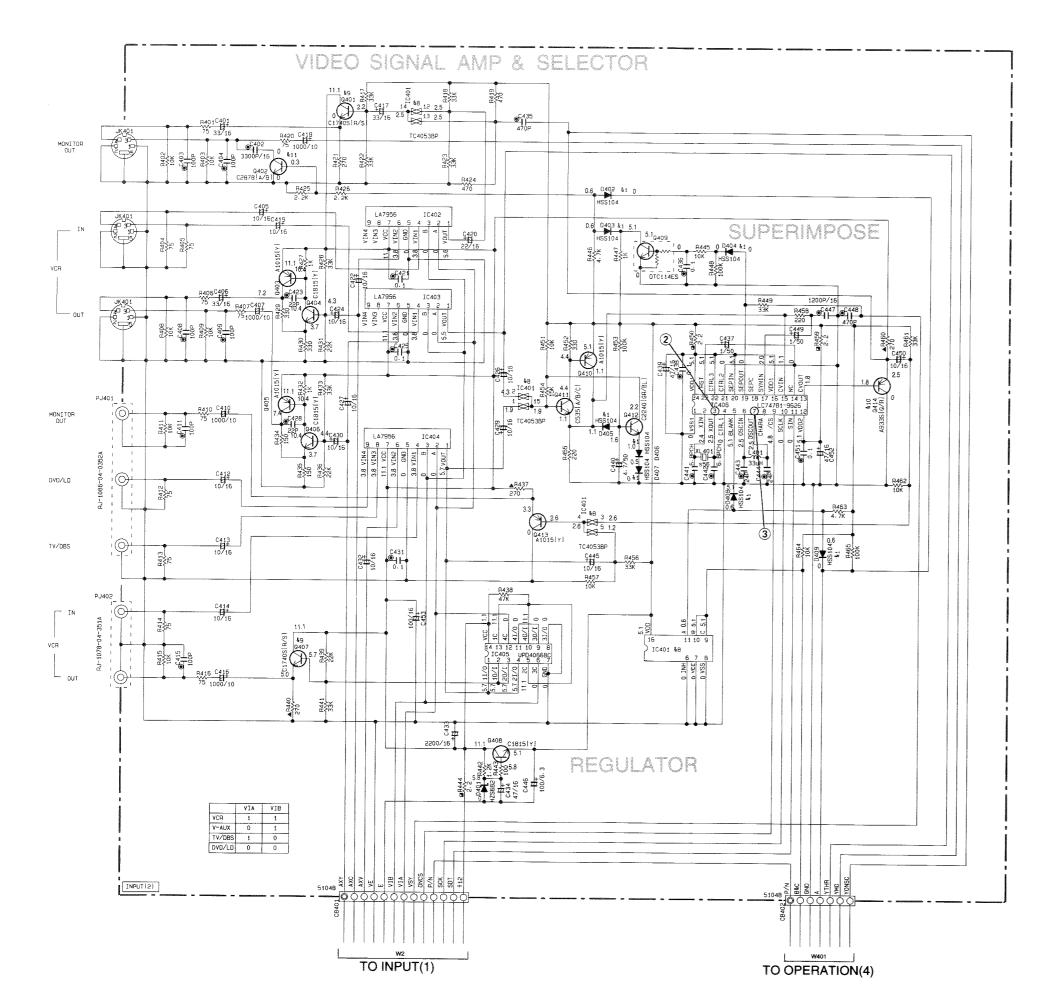
INPUT

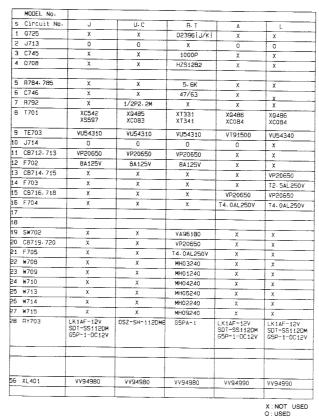


■SCHEMATIC DIAGRAM (INPUT)/総回路図

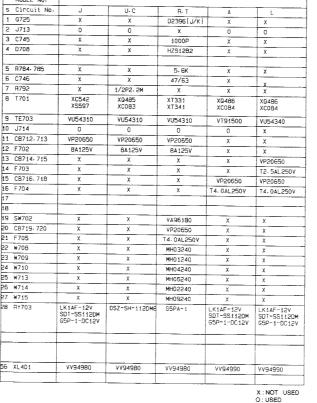


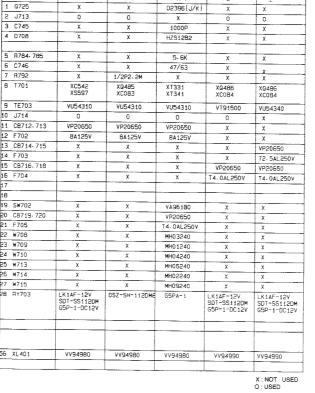
C

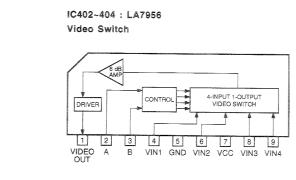


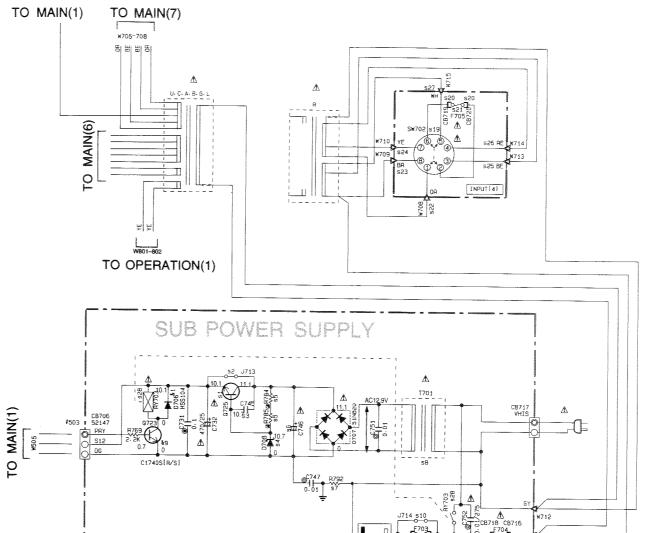


TO OPERATION(7)

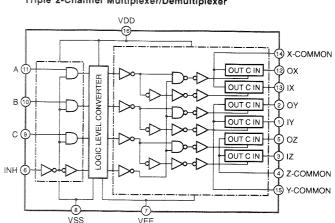




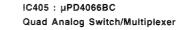


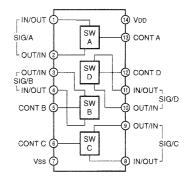


## IC401 : TC4053BP Triple 2-Channel Multiplexer/Demultiplexer



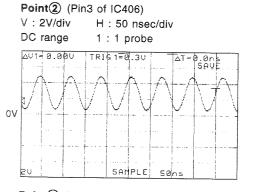
	CONTRO	L INPUTS		"ON" CHANNEL
INHIBIT	C	В	Α	0X (Pin 12), 0Y (Pin 2), 0Z (Pin 5)
(Pin 6)	(Pin 9)	(Pin 10)	(Pin 11)	1X (Pin 13), 1Y (Pin 1), 1Z (Pin 3)
L	L	L	L	0X, 0Y, 0Z
<u>L</u>	L	L	Н	1X, 0Y, 0Z
L	L	H	L	0X, 1Y, 0Z
L	L	Н	Н	1X, 1Y, 0Z
L	H	L	L	0X, 0Y, 1Z
L	H	L	Н	1X, 0Y, 1Z
L.	H	Н	L	0X, 1Y, 1Z
L	Н	Н	Н	1X, 1Y, 1Z
H	*	*	۰	NOTE
	* Don't Ca	are		

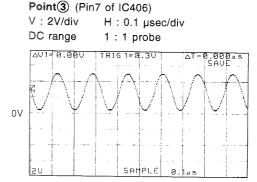




## Other ICs

● IC406 : LC74781-9626→See page E-37/J-35





- \* All voltage are measured with a  $10M\Omega/DC$  electric volt meter. \* Components having special characteristics are marked A and
- must be replaced with parts having specifications equal to those originally installed.
- \* Schematic diagram is subject to change without notice.
- 電圧は、内部抵抗 10M Ωの電圧計で測定したものです。
- ▲ 印のある部品は、安全性確保部品を示しています。部品の交換が必要な場合、 パーツリストに記載されている部品を使用してください。
- 本回路図は標準回路図です。改良のため予告なく変更することがございます。



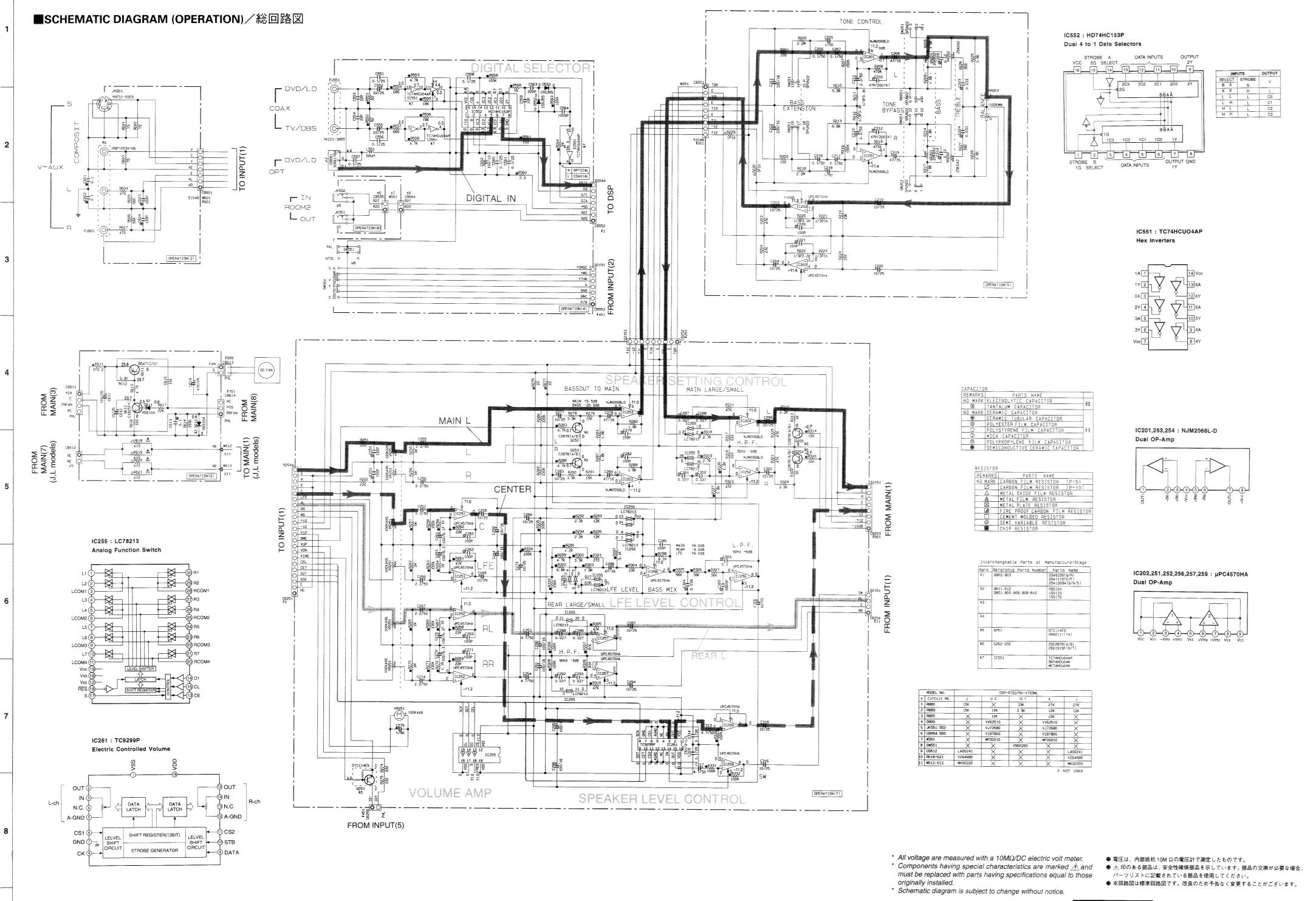
- \* All voltage are measured with a 10MΩ/DC electric volt meter.

  \* Components having special characteristics are marked. A and
- \* Components having special characteristics are marked A and must be replaced with parts having specifications equal to those originally installed.
- \* Schematic diagram is subject to change without notice.
- 電圧は、内部抵抗 10M Ωの電圧計で測定したものです。

Reconnect the A/C power cord and the above wave-

forms will start.

- ▲ 印のある部品は、安全性確保部品を示しています。部品の交換が必要な場合、 パーツリストに記載されている部品を使用してください。
- バーツリストに記載されている部品を使用してください。 ● 本回路図は標準回路図です。改良のため予告なく変更することがございます。



В

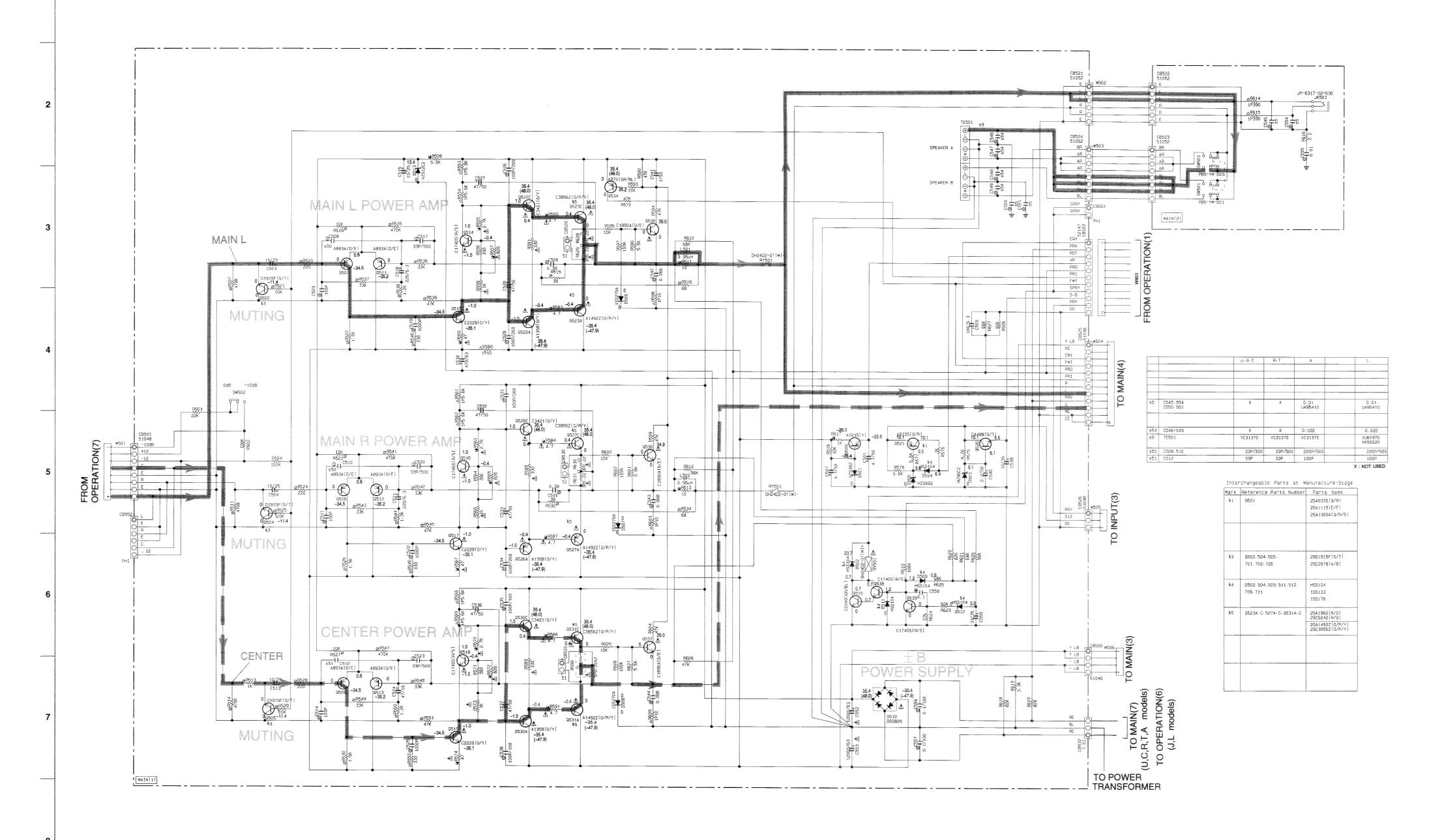
RX-V793/R-V1103/DSP-R793

E-63/J-59

C

**OPERATION** 

C



G

電圧は、内部抵抗 10M Ωの電圧計で測定したものです。

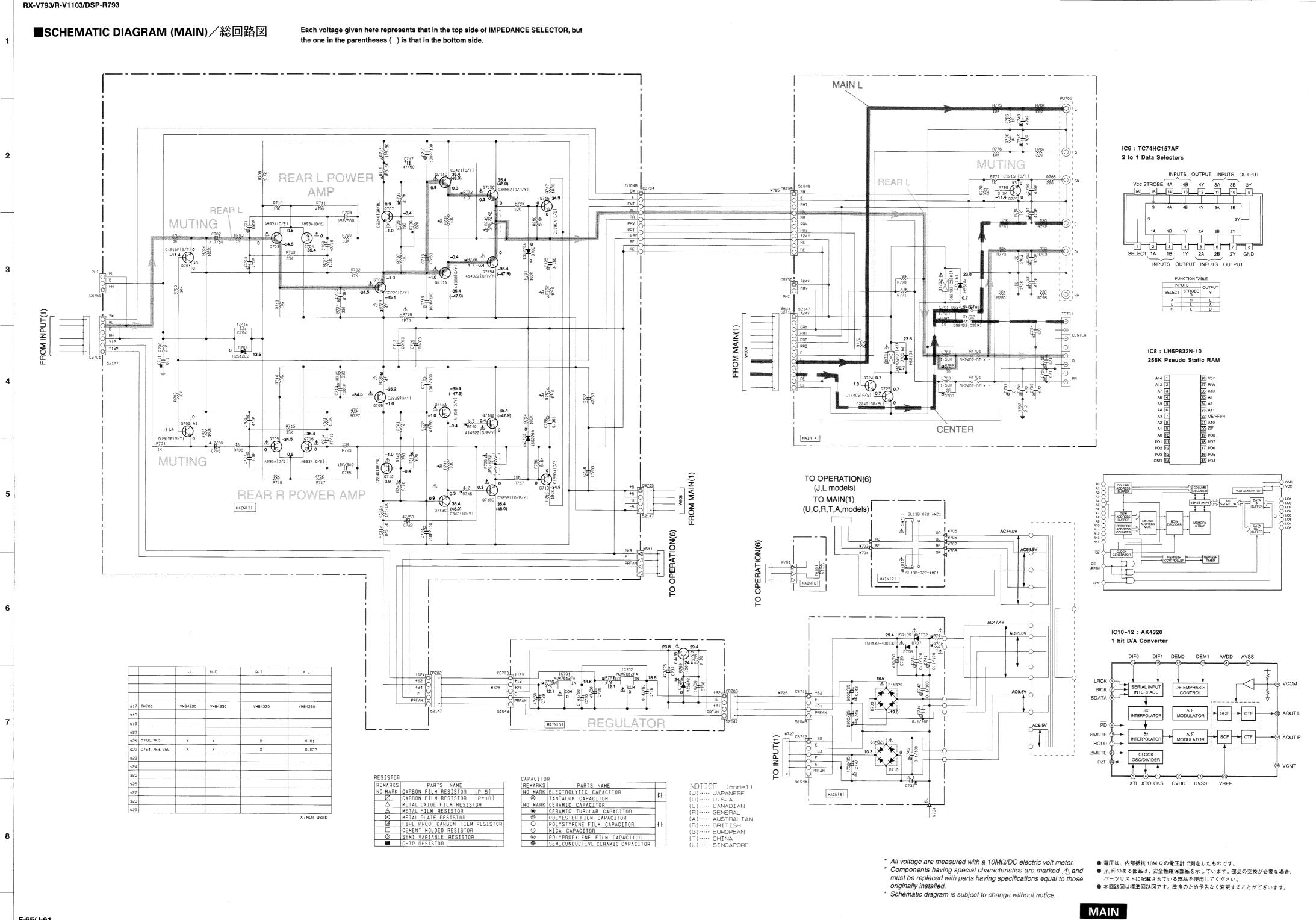
\* Components having special characteristics are marked 介 and must be replaced with parts having specifications equal to those originally installed.

● 電圧は、内部抵抗 10M Ωの電圧計で測定したものです。

● ★ 印のある部品は、安全性確保部品を示しています。部品の交換が必要な場合、パーツリストに記載されている部品を使用してください

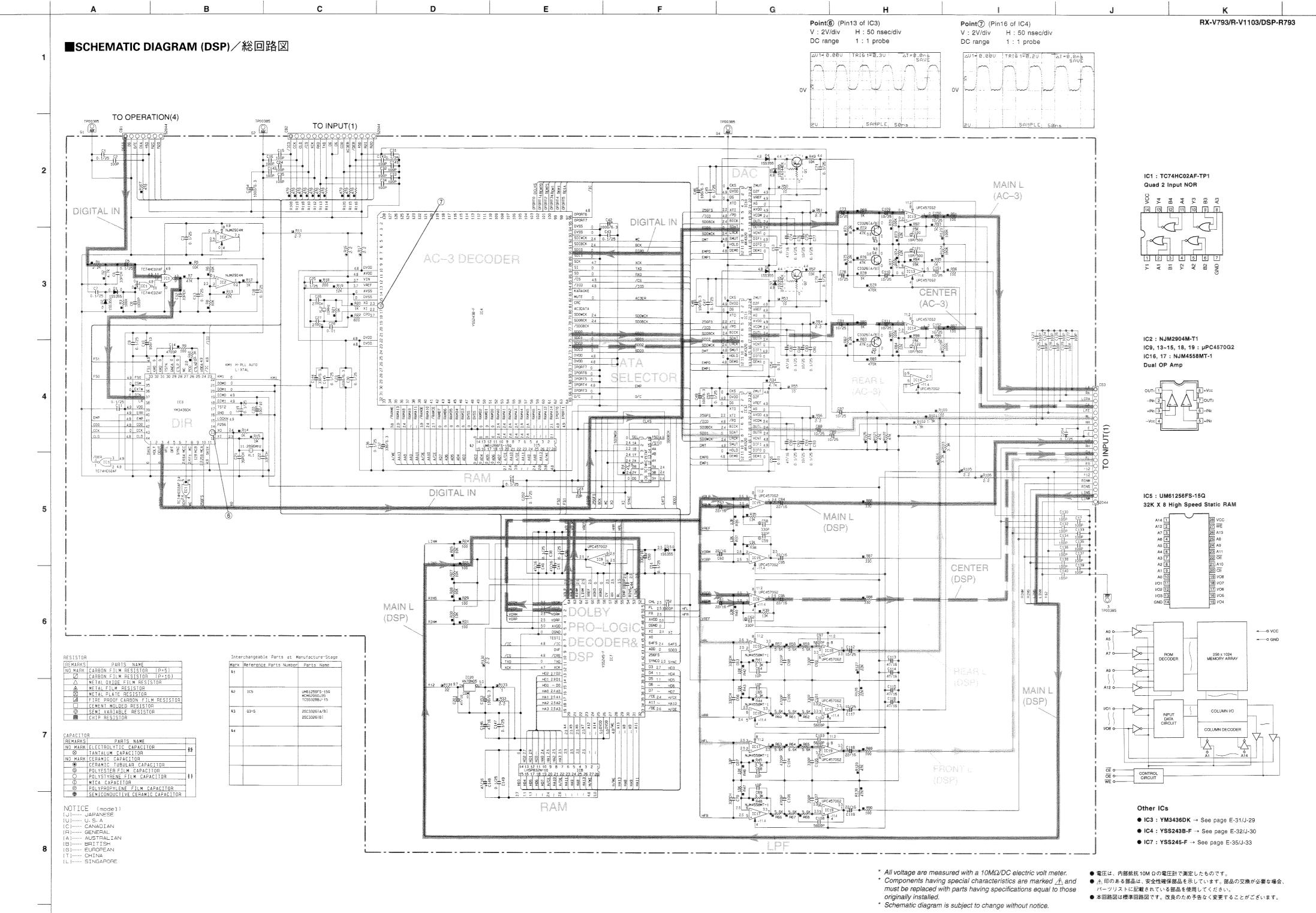
originally installed. \* Schematic diagram is subject to change without notice.

<sup>●</sup> 本回路図は標準回路図です。改良のため予告なく変更することがございます。



С

D



DSP

# PARTS LIST • ELECTRICAL PARTS

#### **■ WARNING**

Components having special characteristics are marked  $\triangle$  and must be replaced with parts having specifications equal to those originally installed.

- Carbon resistors (1/6W or 1/4W) are not included in the ELECTRICAL PARTS List. For the part Nos. of the carbon resistors refer to page 80.
- Chip resistors are listed on page 79.

## ABBREVIATIONS IN THIS LIST ARE AS FOLLOWS:

C.A.EL.CHP C.CE	CHIP ALUMI. ELECTROLYTIC CAP CERAMIC CAP CERAMIC CAP ARRAY CHIP CERAMIC CAP MULTILAYER CERAMIC CAP RECOGNIZED CERAMIC CAP SEMI CONDUCTIVE CERAMIC CAP ELECTROLYTIC CAP MICA CAP MULTILAYER FILM CAP MICA CAP MULTILAYER FILM CAP MULTILAYER MYLAR FILM CAP PAPER CAPACITOR POLYSTYRENE FILM CAP POLYSTYRENE FILM CAP POLYESTER FILM CAP POLYETHYLENE FILM CAP TANTALUM CAP TANTALUM CAP TONNECTOR, BASE PIN CONNECTOR, CANNON CONNECTOR, CANNON CONNECTOR, FLAT CABLE CONNECTOR, BASE POST COIL, AM MIX COIL, FM ANTENNA COIL, FM ANTENNA COIL, FM ANTENNA COIL, FM MIX OUTPUT COIL DIODE ARRAY DIODE BRIDGE CHIP DIODE VARACTOR DIODE CHIP ZENER DIODE ZENER DIODE CERAMIC DISCRIMINATOR FERRITE BEADS FERRITE CORE CHIP FET FLUORESCENT DISPLAY CERAMIC FILTER COMB FILTER MODULE	L.EMIT LED.DSPLY	: LIGHT EMITTING MODULE : LED DISPLAY
C.CE.ARRAY	: CHIP CERAMIC CAP	MODUL BE	· MODULATOR RE
C.CE.ML	: MULTILAYER CERAMIC CAP	PHOT.CPL	: PHOTO COUPLER
C.CE.M.CHP	: CHIP MULTILAYER CERAMIC CAP	PHOT.INTR	: PHOTO INTERRUPTER
C.CE.SAFTY	: RECOGNIZED CERAMIC CAP	PHOT.RFLCT	: PHOTO REFLECTOR
C.CE.TUBLR	: CERAMIC TUBULAR CAP	PIN.TEST	: PIN, TEST POINT
C.CE.SMI	: SEMI CONDUCTIVE CERAMIC CAP	PLST.RIVET	: PLASTIC RIVET
C,EL	: ELECTROLYTIC CAP	R.ARRAY	: RESISTOR ARRAY
C.MICA	: MICA CAP	R.CAR	: CARBON RESISTOR
C.ML.FLM	MULTILATER FILM CAP	R.CAH.CHP	: CHIP RESISTOR
C.MVI AR	MYLAR FILM CAP	D FIIS	· FLAME PROOF CARBON RESISTOR
C MYLAR MI	· MULTILAYER MYLAR FILM CAP	R MTI CHP	· CHIP METAL FILM RESISTOR
C.PAPER	: PAPER CAPACITOR	R.MTL.FLM	: METAL FILM RESISTOR
C.PLS	: POLYSTYRENE FILM CAP	R.MTL.OXD	: METAL OXIDE FILM RESISTOR
C.POL	: POLYESTER FILM CAP	R.MTL.PLAT	: METAL PLATE RESISTOR
C.POLY	: POLYETHYLENE FILM CAP	RSNR.CE	: CERAMIC RESONATOR
C.PP	: POLYPROPYLENE FILM CAP	RSNR.CRYS	: CRYSTAL RESONATOR
C.TNTL	: TANTALUM CAP	R.TW.CEM	: TWIN CEMENT FIXED RESISTOR
C.TNTL.CHP	: CHIP TANTALUM CAP	R.WW	: WIRE WOUND RESISTOR
C.TRIM	: TRIMMER CAP	SCR.BND.HD	: BIND HEAD B-TITE SCREW
CN BC DIN	: CONNECTOR BASE DIN	SCH.BW.HD	: BW HEAD TAPPING SCREW
CN CANNON	· CONNECTOR CANNON	SCH.CUP	· COP IIIE SCHEW
CN DIN	CONNECTOR DIN	SCR TR	· SCREW TRANSISTOR
CN.FLAT	: CONNECTOR, FLAT CABLE	SUPRT.PCB	SUPPORT, P.C.B.
CN.POST	: CONNECTOR, BASE POST	SURG.PRTCT	: SURGE PROTECTOR
COIL.MX.AM	: COIL, AM MIX	SW.TACT	: TACT SWITCH
COIL.AT.FM	: COIL, FM ANTENNA	SW.LEAF	: LEAF SWITCH
COIL.DT.FM	: COIL, FM DETECT	SW.LEVER	: LEVER SWITCH
COIL.MX.FM	: COIL, FM MIX	SW.MICRO	: MICRO SWITCH
COIL.OUTPT	: OUTPUT COIL	SW.PUSH	: PUSH SWITCH
DIOD.ARRAY	: DIODE ARRAY	SW.RT.ENC	: ROTARY ENCODER
DIODE.BRG	: DIODE BRIDGE	SW.RT.MTR	: ROTARY SWITCH WITH MOTOR
DIODE VAR	: CHIP DIODE	SW.RT	: ROTARY SWITCH
DIODE.VAR	: VARACTOR DIODE	SW.SLIDE	: SLIDE SWITCH
DIOD.Z.CHP	· ZENER DIODE	TERM MOAD	. SPEAKER LERWINAL . WOADDING TEDMINAL
DSCR CE	: CERAMIC DISCRIMINATOR	THRMST CHP	· CHIP THERMISTOR
FER BEAD	· FERRITE BEADS	TR CHP	· CHIP TRANSISTOR
FER.CORE	: FERRITE CORE	TR.DGT	: DIGITAL TRANSISTOR
FET.CHP	: CHIP FET	TR.DGT.CHP	: CHIP DIGITAL TRANSISTOR
FL.DSPLY	: FLUORESCENT DISPLAY	TRANS	: TRANSFORMER
FLTR.CE	: CERAMIC FILTER	TRANS.PULS	: PULSE TRANSFORMER
FLTR.COMB	: COMB FILTER MODULE	TRANS.PWR	: POWER TRANSFORMER ASS'y
FLTR.LC.RF	: LC FILTER ,EMI	TUNER.AM	: TUNER PACK, AM
	: GROUND PLATE		: TUNER PACK, FM
	: GROUND TERMINAL		: FRONT-END TUNER PACK
	: FUSE HOLDER		: ROTARY POTENTIOMETER
	: IC PROTECTOR		: POTENTIOMETER WITH MOTOR
	: JUMPER CONNECTOR : JUMPER, TEST POINT		: POTENTIOMETER WITH ROTARY SW : SLIDE POTENTIOMETER
	: LIGHT DETECTING MODULE		: TRIMMER POTENTIOMETER
	. LIGHT DETECTING WODGE	V 1 1. 1 1 1 1 1 1 V I	. IT GIVEN LITTED TENT TO IVIETER .

Note) Those parts marked with "#" are not included in the P.C.B. ass'y.

# DSP P.C.B.

	Schm	PART NO.	De	escription	
	Ref.			-	
*	0.00	VZ506800	P.C.B.	DSP	
*	CB1	VQ044300	CN.BS.PIN	7P	
	CB2	VM929900	CN.BS.PIN	15P	
	CB3	VQ045000	CN.BS.PIN	20P	05//
	C1	UB245100	C.CE.M.CHP	0.1uF	25V
	C2	UB052100	C.CE.M.CHP	100pF	50V
	C3	UB245100	C.CE.M.CHP	0.1uF	25V
	C4	UB245100	C.CE.M.CHP	0.1uF	25V
	C5	UB245100	C.CE.M.CHP	0.1uF	25V
	·C6	VJ900700	C.CE.M.CHP	33pF	50V
	C7	UB245100	C.CE.M.CHP	0.1uF	25V
	C8	UB013100	C.CE.M.CHP	1000pF	50V
	C9	UB245100	C.CE.M.CHP	0.1uF	25V
	C10	VF760000	C.EL	100uF	10V
	C11 .	UB245100	C.CE.M.CHP	0.1uF	25V
	C12	VJ900700	C.CE.M.CHP	33pF	50V
	C13	UB245100	C.CE.M.CHP	0.1uF	25V
	C14	UB013470	C.CE.M.CHP	4700pF	50V
	C15	UB052100	C.CE.M.CHP	100pF	50V
	C16	UB052100	C.CE.M.CHP	100pF	50V
	C18	UB245100	C.CE.M.CHP	0.1uF	25V
	C19	UB245100	C.CE.M.CHP	0.1uF	25V
	C20	VF760000	C.EL	100uF	10V
	C21	VJ900900	C.CE.M.CHP	39pF	50V
	C22	VJ900700	C.CE.M.CHP	33pF	50V
	C23	UB051220	C.CE.M.CHP	22pF	50V
	C24	UB052100	C.CE.M.CHP	100pF	50V
	C25	UB245100	C.CE.M.CHP	0.1uF	25V
	C26	VJ900500	C.CE.M.CHP	27pF	50V
	C27	VJ900500	C.CE.M.CHP	27pF	50V
	C28	UB044100	C.CE.M.CHP	0.01uF	50V
	C29	VF637900	C.EL	1000uF	10V
	C30	UB245100	C.CE.M.CHP	0.1uF	25V
	C31	UB245100	C.CE.M.CHP	0.1uF	25V
	C32	UB052100	C.CE.M.CHP	100pF	50V
	C33	UB052100	C.CE.M.CHP	100pF	50V
	C34	UB052100	C.CE.M.CHP	100pF	50V
	C35	UB052100	C.CE.M.CHP	100pF	50V
	C36	UB245100	C.CE.M.CHP	0.1uF	25V
	C37	VJ836300	C.EL	330uF	6.3V
	C38	UB245100	C.CE.M.CHP	0.1uF	25V
	C39	UB245100	C.CE.M.CHP	0.1uF	25V
	C40	VJ837200	C.EL	47uF	16V
	C41	VJ837200	C.EL	47uF	16V
	C42	VF637900	C.EL	1000uF	10V
	C43	UB245100	C.CE.M.CHP	0.1uF	25V
	C44	UB013330	C.CE.M.CHP	3300pF	50V
	C45	UB245100	C.CE.M.CHP	0.1uF	25V
	C46	VF760000	C.EL	100uF	10V
	C47	UB245100	C.CE.M.CHP	0.1uF	25V
	C48	VF760000	C.EL	100uF	10V
	C49	VF760000	C.EL	100uF	10V
	C50	UJ638330	C.EL	330uF	16V
	* New F				

Schm Ref.	PART NO.	· De	escription	
C51	UB245100	C.CE.M.CHP	0.1uF	25V
C52	UB013330	C.CE.M.CHP	3300pF	50V
C53	UB044100	C.CE.M.CHP	0.01uF	50V
C54	UB044100	C.CE.M.CHP	0.01uF	50V
C55	UB245100	C.CE.M.CHP	0.1uF	25V
C56	UB044100	C.CE.M.CHP	0.01uF	50V
C57	UM407220	C.EL	22uF	25V
C58	UA652330	C.MYLAR	330pF	50V
C59	UA652330	C.MYLAR	330pF	50V
C60	UM407220	C.EL	22uF	25V
C61	UM407220	C.EL	22uF	25V
C62	UA652330	C.MYLAR	330pF	50V
C63	VJ900700	C.CE.M.CHP	33pF	50V
C64	UB051100	C.CE.M.CHP	10pF	50V
C65	UB051100	C.CE.M.CHP	10pF	50V
C66	VJ900700	C.CE.M.CHP	33pF	50V
C67	UB051330	C.CE.M.CHP	33pF	50V
C68	UB051100	C.CE.M.CHP	10pF	50V
C69	UB051100	C.CE.M.CHP	10pF	50V
C70	VJ900700	C.CE.M.CHP	33pF	50V
C71	UB245100	C.CE.M.CHP	0.1uF	25V
C73	UM417100	C.EL	10uF	50V
C74	VJ837200	C.EL	47uF	16V
C75	UM417100	C.EL	10uF	50V
C76	UB245100	C.CE.M.CHP	0.1uF	25V
C77	UB245100	C.CE.M.CHP	0.1uF	25V
C78	UM417100	C.EL	10uF	50V
C79	UB245100	C.CE.M.CHP	0.1uF	25V
C80	UB245100	C.CE.M.CHP	0.1uF	25V
C81	UM417100	C.EL	10uF	50V
C82	VJ837200	C.EL	47uF	16V
C83	UM417100	C.EL	10uF	50V
C84	UB245100	C.CE.M.CHP	0.1uF	25V
C87	UM417100	C.EL.	10uF	50V
C88	UM417100	C.EL	10uF	50V
C89	UM417100	C.EL.	10uF	50V
C90	VJ837200	C.EL	47uF	16V
C91	UM417100	C.EL	10uF	50V
C92	UB245100	C.CE.M.CHP	0.1uF	25V
C93	UB245100	C.CE.M.CHP	0.1uF	25V
C94	UM407220	C.EL	22uF	25V
C95	UM407220	C.EL	22uF	25V
C96	UM407220	C.EL	22uF	25V
C97	UB013560	C.CE.M.CHP	5600P	50V
C98	UB013470	C.CE.M.CHP	4700pF	50V
C99	UB012330	C.CE.M.CHP	330pF	50V
C100	UB013470	C.CE.M.CHP	4700pF	50V
C101	UB012330	C.CE.M.CHP	330pF	50V
C102	UB013560	C.CE.M.CHP	5600P	50V
C103	UB013560	C.CE.M.CHP	5600P	50V
C104	UB013470	C.CE.M.CHP	4700pF	50V
C105	UB012330	C.CE.M.CHP	330pF	50V
C106	UB013470	C.CE.M.CHP	4700pF	50V

<sup>\*</sup> New Parts

<sup>\*</sup> New Parts

# DSP P.C.B.

Schm Ref.	PART NO.	D	escription	
	LIBOTOSO	C CE M CUD	2205	FOV.
C107 C108	UB012330 UB013560	C.CE.M.CHP C.CE.M.CHP	330pF 5600P	50V 50V
C108	UM417100	C.EL	10uF	50V 50V
C110	UM417100	C.EL	10uF	50V 50V
C111	UM417100			50V 50V
1	1	C.EL	10uF	50V 50V
C112 C113	UM417100 VJ837200	C.EL	10uF 47uF	16V
C114	VJ837200	C.EL C.EL	47uF 47uF	16V 16V
C114	VJ837200	C.EL	47uF	16V 16V
C116	VJ837200	C.EL	47uF	16V 16V
C117	UM417100	C.EL	10uF	50V
C117	UM407220	C.EL	22uF	25V
C119	UM407220	C.EL	22uF	25V 25V
C120	FU451100	C.MICA	10pF	500V
C120	FU451100	C.MICA	10pF	500V 500V
C121	FU451100	C.MICA	10pr 10pF	500V
C122	UB052100	C.CE.M.CHP	100pF	500V
C123	UB052100	C.CE.M.CHP	100pF	50V 50V
C124	UB052100	C.CE.M.CHP	100pF	50V 50V
C126	UB052100	C.CE.M.CHP	100pF	50V
C120	UB052100	C.CE.M.CHP	100pF	50V
C128	UB052100	C.CE.M.CHP	100pf 100pF	50V
C129	UB052100	C.CE.M.CHP	100pf 100pF	50V
C129	UB052100	C.CE.M.CHP	100pF	
C130	UB052100	C.CE.M.CHP	100pF	50V 50V
C132	UB052100	C.CE.M.CHP	100pF 100pF	50V 50V
C133	UB052100	C.CE.M.CHP	100pF	50V 50V
C134	UB052100	C.CE.M.CHP	100pF	50V
C135	UB052100	C.CE.M.CHP	100pf 100pF	50V
C136	UB052100	C.CE.M.CHP	100pi 100pF	50V
C137	UB052100	C.CE.M.CHP	100pf 100pF	50V
C138	UB052100	C.CE.M.CHP	100pf	50V
C139	UB052100	C.CE.M.CHP	100pF	50V
C140	UB052100	C.CE.M.CHP	100pf	50V
C141	UB052100	C.CE.M.CHP	100pF	50V
C142	UB052100	C.CE.M.CHP	100pf	50V
C143	UB052100	C.CE.M.CHP	100pF	50V
C144	VJ836300	C.EL	330uF	6.3V
C145	UB245100	C.CE.M.CHP	0.1uF	25V
C146	VJ837200	C.EL	47uF	16V
C147	UB245100	C.CE.M.CHP	0.1uF	25V
C148	VJ837200	C.EL	47uF	16V
C149	UB245100	C.CE.M.CHP	0.1uF	25V
C150	UM417100	C.EL	10uF	50V
C151	UM417100	C.EL	10uF	50V
C152	UM417100	C.EL	10uF	50V
C153	VF760000	C.EL	100uF	10V
C154	VF637900	C.EL	1000uF	10V
C201	VJ837200	C.EL	47uF	16V
C202	UB245100	C.CE.M.CHP	0.1uF	25V
C204	UB245100	C.CE.M.CHP	0.1uF	25V
D1	VT332900	DIODE	1SS355	
D2	VT332900	DIODE	1SS355	

Qoh		<del> </del>				
Schm Ref.	PART NO.	Description				
D3	VT332900	DIODE	1SS355			
D4	VT332900	DIODE	1SS355			
D5	VT332900	DIODE	1SS355			
D6	VT332900	DIODE	1SS355			
D7	VT332900	DIODE	1SS355			
G1	VR463400	TERM.GND	D3.5 TP00385			
G2	VR463400	TERM.GND	D3.5 TP00385			
G3	VR463400	TERM.GND	D3.5 TP00385			
G4	VR463400	TERM.GND	D3.5 TP00385			
IC1	XD600A00	IC	TC74HC02AF-TP1 NOR			
IC2	XR038A00	IC	NJM2904M OP AMP			
IC3	XG948E00	IC .	YM3436DK			
IC4	XS462B00	IC	YSS243B-F/AC3F			
IC5	XS282A00	IC	UM61256FS-15Q SRAM			
IC6	XH603A00	IC	TC74HC157AF-TP1			
IC7	XS463A00	IC	YSS245-F/HLDSP3			
IC8	XQ545A00	IC	LH5P832N-10 PS-RAM			
IC9	XF291A00	IC	uPC4570G2			
IC10	XR361A00	IC	AK4320-VM-E1			
IC11	XR361A00	IC	AK4320-VM-E1			
IC12	XR361A00	IC ·	AK4320-VM-E1			
IC13	XF291A00	IC	uPC4570G2			
IC14	XF291A00	IC	uPC4570G2			
IC15	XF291A00	IC	uPC4570G2			
IC16	iG103520	IC	NJM4558MT-1			
IC17	iG103520	IC	NJM4558MT-1			
IC18	XF291A00	IC	uPC4570G2			
IC19	XF291A00	IC	uPC4570G2			
IC20	XA507A00	IC	AN78N05			
Q1	VC124000	TR.DGT	DTA144EK			
Q2	VC124000	TR.DGT	DTA144EK			
Q3	VD303700	TR	2SC3326 A,B			
Q4	VD303700	TR	2SC3326 A,B			
Q5	VD303700	TR	2SC3326 A,B			
R11	HV453220	R.CAR.FP	2.2Ω 1/4W			
R16	HV453220	R.CAR.FP	2.2Ω 1/4W			
R17	HV453220	R.CAR.FP	2.2Ω 1/4W			
R33	HV453220	R.CAR.FP	2.2Ω 1/4W			
R50	HV454100	R.CAR.FP	10Ω 1/4W			
R51	HV453220	R.CAR.FP	2.2Ω 1/4W			
R53	HV454100	R.CAR.FP	10Ω 1/4W			
R54	HV453220	R.CAR.FP	2.2Ω 1/4W			
R55	HV454100	R.CAR.FP	10Ω 1/4W			
R56	HV453220	R.CAR.FP	2.2Ω 1/4W			
R105	HV453220	R.CAR.FP	2.2Ω 1/4W			
R106	HV453220	R.CAR.FP	2.2Ω 1/4W			
R131	HV454220	R.CAR.FP	22Ω 1/4W			
R132	HV453220	R.CAR.FP	2.2Ω 1/4W			
R133	HV453100	R.CAR.FP	1Ω 1/4W			
XL1	Vi551900	RSNR.CRYS	11.2896MHz			
XL2	VM651900	RSNR.CRYS	10.0MHz			
			· .			

<sup>\*</sup> New Parts

# INPUT P.C.B.

	Schm Ref.	PART NO.	D	escription
*		VZ507700	P.C.B.	INPUT(UC)
*		VZ507800	P.C.B.	INPUT(RT)
*		VZ507900	P.C.B.	INPUT(A)
*		VZ508000	P.C.B.	INPUT(L)
	CB11	VK025100	CN.BS.PIN	7P
	CB12	Vi879100	CN.BS.PIN	13P
	CB13	VQ963600	CN.BS.PIN	15P
	CB14	VQ048000	CN.BS.PIN	31P
	CB15	VQ047500	CN.BS.PIN	20P
	CB16	VF728300	CN	6P
	CB17	VQ047700	CN.BS.PIN	22P
	CB18	VU271500	CN.BS.PIN	15P
	CB19	Vi878200	CN.BS.PIN	4P
	CB20	Vi878400	CN.BS.PIN	6P
	CB401	Vi879100	CN.BS.PIN	13P
	CB402	Vi878500	CN.BS.PIN	7P
	CB706	VK024700	CN.BS.PIN	3P
	CB712	VP206500	HOLDER.FUS	EYF-52BC(UCRT)
	CB713	VP206500	HOLDER.FUS	EYF-52BC(UCRT)
	CB714	VP206500	HOLDER.FUS	EYF-52BC(L)
	CB715	VP206500	HOLDER.FUS	EYF-52BC(L)
	CB716	VP206500	HOLDER.FUS	EYF-52BC(AL)
	CB717	VG879900	CN.BS.PIN	2P EYF-52BC(AL)
	CB718	VP206500 VP206500	HOLDER.FUS	EYF-52BC(AL) EYF-52BC(RT)
	CB719 CB720	VP206500 VP206500	HOLDER.FUS	EYF-52BC(RT)
	C11	UA652100	C.MYLAR	100pF 50V(AL)
	C12	UA652220	C.MYLAR	220pF 50V
	C13	UA652100	C.MYLAR	100pF 50V(AL)
	C14	UA652220	C.MYLAR	220pF 50V
	C15	VF467300	C.CE.TUBLR	0.01uF 16V
	C16	VK512500	C.MYLAR	100pF 50V
	C17	VK512500	C.MYLAR	100pF 50V
	C18	UA652100	C.MYLAR	100pF 50V
	C19	UA652100	C.MYLAR	100pF 50V
	C20	VK533900	C.PP	100pF 200V
	C21	VK533900	C.PP	100pF 200V
	C22	VK512500	C.MYLAR	100pF 50V
	C23	VK512500	C.MYLAR	100pF 50V
	C24	UA652100	C.MYLAR	100pF 50V
	C25	UA652100	C.MYLAR	100pF 50V
	C26	UA652100	C.MYLAR	100pF 50V
	C27	UA652100	C.MYLAR	100pF 50V
	C28	VK533900	C.PP	100pF 200V
	C29	VK533900	C.PP	100pF 200V
	C30	VJ839200	C.EL	2.2uF 50V
	C31	VJ839200	C.EL	2.2uF 50V
	C32	VF964800	C.EL	100uF 16V
	C33	UA653910	C.MYLAR	9100pF 50V
	C34	UA654330	C.MYLAR	0.033uF 50V
	C35	UA653100	C.MYLAR	1000pF 50V
	C36	VE117600	C.EL	220uF 10V
	C37	VE117600	C.EL	220uF 10V
	* New I	- สาเธ		

Schm Ref.	PART NO.	D	escription	
C38	UA653100	C.MYLAR	1000pF	50V
C39	UA653910	C.MYLAR	9100pF	50V
C40	UA654330	C.MYLAR	0.033uF	50V
C41	VF964800	C.EL	100uF	16V
C42	VJ839200	C.EL	2.2uF	50V
C43	VJ839200	C.EL	2.2uF	50V
C44	UA652100	C.MYLAR	100pF	50V
C45	UA654270	C.MYLAR	0.027uF	50V
C46	UA654270	C.MYLAR	0.027uF	50V .
C47	UM417100	C.EL	10uF	50V
C48	UM417100	C.EL	10uF	50V
C49	UM417100	C.EL	10uF	50V
C50	UM417100	C.EL	10uF	50V
C51	UM417100	C.EL	10uF	50V
C52	UM417100	C.EL	10uF	50V
C53	VJ839100	C.EL	1uF	50V
C54	UA652100	C.MYLAR	100pF	50V
C55	UA652100	C.MYLAR	100pF	50V
C56	VJ839100	C.EL	1uF	50V
C57	VJ837200	C.EL	47uF	16V
C58	VJ837200	C.EL	47uF	16V
C59	UB245100	C.CE.M.CHP	0.1uF	25V
C60	UB052100	C.CE.M.CHP	100pF	50V
C61	UM417100	C.EL	10uF	50V
C62	UM417100	C.EL	10uF	50V
C63	UB052100	C.CE.M.CHP	100pF	50V
C64	UM417100	C.EL	10uF	50V
C65	UA652100	C.MYLAR	100pF	50V
C66	VQ082700	C.EL	10uF	16V
C67	UA652100	C.MYLAR	100pF	50V
C68	UA652100	C.MYLAR	100pF	50V
C69	VQ082700	C.EL	10uF	16V
C70	UA653330	C.MYLAR	3300pF	50V
C71	UM407220	C.EL	22uF	25V
C72	UA653120	C.MYLAR	1200pF	50V
C73	FG212150	C.CE	150pF	50V
C74	UA652100	C.MYLAR	100pF	50V
C75	UA652100	C.MYLAR	100pF	50V
C76	FG212150	C.CE	150pF	50V
C77	UM407220	C.EL	22uF	25V
C78	UA653120	C.MYLAR	1200pF	50V
C79	UA653330	C.MYLAR	3300pF	50V
C80	VG288900	C.EL	100uF	25V
C81	VG288900	C.EL.	100uF	25V
C82	VQ083100	C.EL	100uF	16V
C83	VG288900	C.EL	100uF	25V
C84	VG288900	C.EL	100uF	25V
C85	VQ083100	C.EL	100uF	16V
C86	UM416470	C.EL	4.7uF	50V
C87	UA652100	C.LL C.MYLAR	100pF	50V
C88	UA652100	C.MYLAR	100pf	50V 50V
C89	UM416470	C.EL	4.7uF	50V
C90	UA653270	C.MYLAR	2700pF	50V 50V
090	UN0002/0	O.IVIT LAT	2100PL	JU V

<sup>\*</sup> New Parts

<sup>\*</sup> New Parts

## INPUT P.C.B.

						Cahm					
	Schm Ref.	PART NO.	De	escription			Schm Ref.	PART NO.	D	escription	
	C91	UM407220	C.EL	22uF	25V		C432	VJ836900	C.EL	10uF	16V
	C92	UA653100	C.MYLAR	1000pF	50V		C433	VF904800	C.EL	2200uF	16V
	C93	FG212150	C.CE	150pF	50V		C434	VJ837200	C.EL	47uF	16V
	C94	FG212150	C.CE	150pF	50V		C435	VF466900	C.CE.TUBLR	470pF	50V
	C95	UA653100	C.MYLAR	1000pF	50V		C436	VH053100	C.CE.TUBLR	0.1uF	50V
	C96	UM407220	C.EL	22uF	25V		C437	VJ839100	C.EL	1uF	50V
	C97	UA653270	C.MYLAR	2700pF	50V		C438	VH053100	C.CE.TUBLR	0.1uF	50V
	C98	UJ667470	C.EL	47uF	50V		C439	VJ837200	C.EL	47uF	16V
	C99	VF964800	C.EL	100uF	16V		C440	UM416470	C.EL	4.7uF	50V
	C100	VF964800	C.EL	100uF	16V		C441	VG273100	C.CE.TUBLR	6.8pF	50V
	C101	UJ667470	C.EL	47uF	50V		C442	VG273100	C.CE.TUBLR	6.8pF	50V
	C102	UB052100	C.CE.M.CHP	100pF	50V		C443	VG276700	C.CE.TUBLR	24pF	50V
	C103	VH053100	C.CE.TUBLR	0.1uF	50V		C444	VG276700	C.CE.TUBLR	24pF	50V
	C104	UM416470	C.EL	4.7uF	50V		C445	VJ836900	C.EL	10uF	16V
	C105	UB245100	C.CE.M.CHP	0.1uF	25V		C446	VF760000	C.EL	100uF	10V
	C106	UB245100	C.CE,M.CHP	0.1uF	25V		C447	VG279100	C.CE.TUBLR	1200pF	16V
	C107	UM416470	C.EL	4.7uF	50V		C448	VF466900	C.CE.TUBLR	470pF	50V
	C108	UM417100	C.EL	10uF	50V		C449	VJ839100	C.EL	1uF	50V
	C109	UM417100	C.EL	10uF	50V		C450	VJ836900	C.EL	10uF	16V
	C110	VH053100	C.CE.TUBLR	0.1uF	50V		C451	VH053100	C.CE.TUBLR	0.1uF	50V
	C111	UB044100	C.CE.M.CHP	0.01uF	50V		C452	VJ837200	C.EL	47uF	16V
	C112	UB013100	C.CE.M.CHP	1000pF	50V		C453	VF964800	C.EL	100uF	16V
	C401	UM397330	C.EL	33uF	16V		C731	VH053100	C.CE.TUBLR	0.1uF	50V
	C402	VG279600	C.CE.TUBLR		16V	À	C732	UJ638470	C.EL	470uF	16V
	C403	VF466800	C.CE.TUBLR		50V		C745	FG213100	C.CE	1000pF	50V(RT)
	C404	VF466800	C.CE.TUBLR	•	50V	$\triangle$	C746	Ui377470	C.EL	47uF	63V(RT)
	C405	VJ836900	C.EL	10uF	16V		C747	Vi716700	C.MYLAR	0.01uF	50V (
	C406	UM397330	C.EL	33uF	16V		C751	UA654100	C.MYLAR	0.01uF	50V
k	C407	UR829100	C.EL	1000uF	10V	$\triangle$	C752	VS741700	C.CE.SAFTY	0.01uF	275V
	C408	VF466800	C.CE.TUBLR		50V		D11	VD631600	DIODE		76,HSS104
	C409	VF466800	C.CE.TUBLR	•	50V		D12	VD631600	DIODE		76,HSS104
k	C410	UR829100	C.EL	1000uF	10V		D13	VD631600	DIODE		76,HSS104
	C411	VF466800	C.CE.TUBLR		50V		D15	VM974200	DIODE.ZENR	HZS5C2T	
	C412	VJ836900	C.EL	10uF	16V		D401	VM974400	DIODE.ZENR	HZS6B2T	
	C413	VJ836900	C.EL	10uF	16V		D402	VD631600	DIODE		76,HSS104
	C414	VJ836900	C.EL	10uF	16V		D403	VD631600	DIODE		76,HSS104
	C415	VF466800	C.CE.TUBLR		50V		D404	VD631600	DIODE		76,HSS104
۱,	C416	UR829100	C.EL	1000uF	10V		D405	VD631600	DIODE		76,HSS104
	C417	UM397330	C.EL	33uF	16V		D406	VD631600	DIODE		76,HSS104
۱,	C418	UR829100	C.EL	1000uF	10V		D407	VD631600	DIODE		76,HSS104
	C419	VJ836900	C.EL	10uF	16V		D408	VD631600	DIODE		76,HSS104
	C420	UM407220	C.EL	22uF	25V		D409	VD631600	DIODE		76,HSS104
	C421	VH053100	C.CE.TUBLR		50V		D451	VR711500	LED(or)	SLR-325	•
	C422	VJ836900	C.EL	10uF	16V		D706	VD631600	DIODE		76,HSS104
	C423	VG276600	C.CE.TUBLR		50V	A	D707	VR253700	DIODE.BRG	· · · · · · · · · · · · · · · · · · ·	1.0A 200V
	C424	VJ836900	C.EL	10uF	16V		D708	VM975600	DIODE.ZENR		TD 12V(RT)
	C425	VH053100	C.CE.TUBLR		50V	A	F702	VS823300			5V(UCRT)
	C426	VJ836900	C.EL	10uF	16V	<u>^</u>	F703	KB002980		T2.5A 25	
	C427	VJ836900	C.EL	10uF	16V	<u> </u>	F704	KB002900		T4.0A 25	
	C428	VG276600	C.CE.TUBLR		50V	$\triangle$	F705	KB000790	i	T4.0A 25	• •
}	C429	VJ836900	C.EL.	10uF	16V	لغک	IC11	XM356A00		NJM2068	
	C430	VJ836900	C.EL	10uF	16V		IC12	XP894A00		LC78211	
	C431	VH053100	C.CE.TUBLR		50V		IC13	XP894A00		LC78211	
Į	* Now F		J.JL. I ODLI I	<u> </u>		J	* New I			2010211	<del></del>

<sup>\*</sup> New Parts

\* New Parts

# **INPUT P.C.B. & OPERATION P.C.B.**

	Schm Ref.	PART NO.	D	escription		Schm Ref.	PART NO.	D	escription	
ľ	IC14	XP896A00	IC	LC78213		R132	HL313220	R.MTL.FLM	2.2Ω	1W
	IC15	XB247301	IC	uPC4570HA		R136	HV454100	R.CAR.FP	10Ω	1/4W
	IC16	XB247301	IC	uPC4570HA		R140	HV453100	R.CAR.FP	1 $\Omega$	1/4W
	IC17	XB247301	IC	uPC4570HA		R142	HV454100	R.CAR.FP	10Ω	1/4W
	IC18	XB247301	IC	uPC4570HA		R437	VY716000	R.MTL.OXD	$270\Omega$	1W
- 1	IC19	XB247301	IC	uPC4570HA		R440	VY716000	R.MTL.OXD	270Ω	1W
- 1	IC20	XB247301	IC	uPC4570HA		R444	HV453220	R.CAR.FP	$2.2\Omega$	1/4W
-	IC21	XB247301	IC	uPC4570HA		R450	HV453220	R.CAR.FP	2.2Ω	1/4W
	IC22	XB247301	IC	uPC4570HA		R459	HV453220	R.CAR.FP	$2.2\Omega$	1/4W
*	IC23	XT787A00	IC	NJU3716L		R460	VY716000	R.MTL.OXD	$270\Omega$	1W
	IC24	XD343A00	IC	NJM79M12FA		R784	HV456560	R.CAR.FP	$5.6$ K $\Omega$	1/4W(RT)
	IC25	XJ604A00	IC	NJM78M05FA		R785	HV456560	R.CAR.FP	5.6ΚΩ	1/4W(RT)
	IC26	XF494A00	IC	LB1641	$\triangle$	RY703	VU398500	RELAY	DC LK1AF	
	IC27	XR040A00	IC	TC9299P	$\overline{\mathbb{A}}$	RY703	VV884000	RELAY		112DM8(UC)
	IC28	XB247301	IC	uPC4570HA	$\overline{\mathbb{A}}$	RY703	VY735300	RELAY	DC G5P-1	
	IC401	iG055100	IC	TC4053BP	$\overline{\mathbb{A}}$	SW702	VA961800	VOLT.SELCT	ESE-3724	
F	IC402	XH436A00	IC	LA7956	$\overline{\Lambda}$	T701	XC083A00	TRANS.PWR		` ′
	IC403	XH436A00		LA7956	$\overline{\mathbb{A}}$	T701	XC084A00	TRANS.PWR	(AL)	
į	IC404	XH436A00	IC	LA7956	<u> </u>	T701	XT331A00	TRANS.PWR	(RT)	
	IC405	iG037400	IC	uPD4066BC	$\overline{\mathbb{A}}$	TE703	VT915000	OUTLET.AC	2P(A)	
	IC406	XS502A00	IC	LC74781-9626	$\overline{\mathbb{A}}$	TE703	VU543100	OUTLET.AC	2P(UCRT)	•
	JK401	VN938100	CN.DIN	3P S	<u>^</u>	TE703	VU543400	OUTLET.AC	2P(L)	
	L401	VG668700	COIL	33uH		XL401	VV949800	RSNR.CRYS	14.31818M	Hz(UCRT)
	PJ11	VQ260900	JACK.PIN	4P		XL401	VV949900	RSNR.CRYS	17.734475	MHz(AL)
	PJ12	VV306900	JACK.PIN	4P			VJ828000	PIN	IMSA-602	
ļ	PJ13	VV306900	JACK.PIN	4P			VL391100	RADIATOR	OSH-2440	
	PJ14	VV306900	JACK.PIN	4P			VR506800	HEAT.SINK	PUH16-25	
- 1	PJ401	VV852500	JACK.PIN	3P			VR264300	PLATE.GND		` ,
	PJ402	VV325000	JACK.PIN	2P			ED330066	SCR.BND.HD	3x6 FC	RM3-BL
	Q11	VG721700	TR.DGT	DTA144ES						
- 1	Q12	VG722000	TR.DGT	DTC144ES						
	Q13	VG722000	TR.DGT	DTC144ES						
	Q401	iC174020	TR	2SC1740S R,S	*		VZ506300	P.C.B.	OPERATIO	N(UC)
- 1	Q402	iC287820	TR .	2SC2878 A,B	*		VZ506400	P.C.B.	OPERATIO	ON(RT)
- 1	Q403	iA101521	TR	2SA1015 Y	*		VZ506500		OPERATIO	
- 1	Q404	iC1815C0	TR	2SC1815 Y	*		VZ506600		OPERATIO	
- 1	Q405	iA101521	TR	2SA1015 Y		CB201	Vi878700	CN.BS.PIN	9P	
l	Q406	iC1815C0	TR	2SC1815 Y		CB251	VQ045200	CN.BS.PIN	22P	
ı	Q407	iC174020	TR	2SC1740S R,S	*	CB252	VK026800	CN.BS.PIN	9P	
	Q408	iC1815C0	TR	2SC1815 Y		CB253	VK026700	CN.BS.PIN	8P	
	Q409	VD678700	TR.DGT	DTC114ES		CB254	VK026300	CN.BS.PIN	4P	
- 1	Q410	iA101521	TR	2SA1015 Y		CB255	VB858100	CN.BS.PIN	2P	
- 1	Q411	iC053540	TR	2SC535 A,B,C		CB551	VT620100	L.DTCT	1P TORX	178A
- 1	Q412	iC224030	TR	2SC2240 GR,BL	*	CB552	VQ044300	CN.BS.PIN	7P	
- 1	Q413	iA101521	TR	2SA1015 Y		CB553	VK026600	CN.BS.PIN	7P	
- 1	Q414	iA093320	TR	2SA933S Q,R	-	CB554	Vi878000	CN.BS.PIN	2P(UCA)	
- 1	Q723	iC174020	TR	2SC1740S R,S		CB555	Vi878000	CN.BS.PIN	2P(UCA)	
- 1	Q725	VR510800	TR	2SD2396 J,K(RT)		CB601	Vi878500	CN.BS.PIN	7P	
- 1	R40	HV455100	R.CAR.FP	100Ω 1/4W		CB611	VB858300	CN.BS.PIN	4P	
	R55	I	ı	100Ω 1/4W	,	CB612	LA002410	TERM.WRAP	2P(L)	
	R121	HV453220	1	2.2Ω 1/4W		CB613	VB858100	CN.BS.PIN	2P	
	R130	HV453100		1Ω 1/4W		CB614	VB858200	CN.BS.PIN	3P	
	R131	HV454100		10Ω 1/4W		CB801	Vi878900	CN.BS.PIN	11P	
	* New F		· · · · · · · · · · · · · · · · · · ·		Į.	* New				

# **OPERATION P.C.B.**

Schm Ref.	PART NO.	D	escription	
	Vi878000	CN.BS.PIN	2P	
CB802 CB803	Vi878000	CN.BS.PIN	2P .	
	VU283100	CN.BS.FIIN	31P	
CB804		C.EL	330uF	16V
C201	VG287800			16V
C202	VG287800	C.EL	330uF	-50V
C203	UM417100	C.EL	10uF	50V
C204	UM417100	C.EL	10uF 1uF	50V 50V
C205	VJ839100	C.EL		
C206	UM215100	C.EL	0.1uF 0.1uF	50V
C207	UM215100	C.EL	47uF	50V 16V
C208	VJ837200	C.EL C.MYLAR		50V
C209	UA655120	C.MTLAN C.PP	0.12uF	200V
C210	VK533800		47pF	
C211	VJ839200	C.EL	2.2uF	50V
C212	VK533800	C.PP	47pF	200V
C213	VJ839200	C.EL	2.2uF	50V
C214	UA655120	C.MYLAR	0.12uF	50V
C215	VJ837200	C.EL	47uF	16V
C216	UM215100	C.EL	0.1uF	50V
C217	UM215100	C.EL	0.1uF	50V
C218	VJ839100	C.EL	1uF	50V
C219	UM417100	C.EL	10uF	50V
C220	VQ645600	C.MYLAR	100pF	50V
C221	VQ645600	C.MYLAR	100pF	50V
C222	UM417100		10uF	50V
C223	UA654330	C.MYLAR	0.033uF	50V
C224	UA654330	C.MYLAR	0.033uF	50V
C251	UA652100	C.MYLAR	100pF	50V
C252	UA652100	C.MYLAR	100pF	50V
C253	UM416470	C.EL	4.7uF	50V
C254	UM416470	C.EL	4.7uF	50V
C255	VJ839200	C.EL	2.2uF	50V
C256	VJ839200	C.EL	2.2uF	50V
C257	VJ839200	C.EL	2.2uF	50V
C258	UM417100	C.EL	10uF	50V
C259	VG288900	C.EL	100uF	25V
C260	UA652100	C.MYLAR	100pF	50V
C261	VF760000	C.EL	100uF	10V
C262	UA652100	C.MYLAR	100pF	50V
C263	VF760000	C.EL	100uF	10V
C264	VG288900	C.EL	100uF	25V
C265	UM417100	C.EL	10uF	50V
C266	VJ839200	C.EL	2.2uF	50V
C267	VJ839200	C.EL	2.2uF	50V
C268	UM417100	C.EL	10uF	50V
C269	UA652100	C.MYLAR	100pF	50V
C270	VF760000	C.EL	100uF	10V
C271	UA652100	C.MYLAR	100pF	50V
C272	VF760000	C.EL	100uF	10V
C273	UM417100	C.EL	10uF	50V
C274	VJ839200	C.EL	2.2uF	50V
C275	VG722100	C.EL	1uF	50V
C277	UM417100	C.EL	10uF	50V

Ref.   PART NO.   Description	Schm	DADT NO			
C279         UA652100         C.MYLAR         100pF         50V           C282         UA652100         C.MYLAR         100pF         50V           C284         VJ837200         C.EL         47uF         16V           C285         UB052100         C.CE.M.CHP         100pF         50V           C286         VJ837200         C.EL         47uF         16V           C287         UM417100         C.EL         10uF         50V           C288         UA654270         C.MYLAR         0.027uF         50V           C289         UA654270         C.MYLAR         0.027uF         50V           C290         VG288900         C.EL         100uF         25V           C291         VG288900         C.EL         100uF         25V           C292         UA654270         C.MYLAR         0.027uF         50V           C293         VG288900         C.EL         100uF         25V           C294         UM407220         C.EL         100uF         25V           C295         VG288900         C.EL         100uF         25V           C296         VG288900         C.EL         100uF         50V           C297	Ref.	PART NO.			
C282         UA652100         C.MYLAR         100pF         50V           C283         UM417100         C.EL         10uF         50V           C284         VJ837200         C.EL         47uF         16V           C285         UB052100         C.CE.M.CHP         100pF         50V           C286         VJ837200         C.EL         10uF         50V           C287         UM417100         C.EL         10uF         50V           C289         UA654270         C.MYLAR         0.027uF         50V           C290         VG288900         C.EL         100uF         25V           C291         VG288900         C.EL         10uF         50V           C293         UA654270         C.MYLAR         0.027uF         50V           C294         UM417100         C.EL         10uF         50V           C295         VG288900         C.EL         10uF         50V           C296         VG288900         C.EL         10uF         50V           C299         UM407220         C.EL         22uF         25V           C300         UM407220         C.EL         22uF         25V           C301         <					
C283         UM417100         C.EL         10uF         50V           C284         VJ837200         C.EL         47uF         16V           C285         UB052100         C.CE.M.CHP         100pF         50V           C286         VJ837200         C.EL         47uF         16V           C287         UM417100         C.EL         10uF         50V           C288         UA654270         C.MYLAR         0.027uF         50V           C290         VG288900         C.EL         100uF         25V           C291         VG288900         C.EL         100uF         25V           C292         UA654270         C.MYLAR         0.027uF         50V           C293         UA654270         C.MYLAR         0.027uF         50V           C293         UA654270         C.EL         10uF         25V           C294         UM417100         C.EL         10uF         50V           C295         VG288900         C.EL         10uF         50V           C296         VG288900         C.EL         20uF         25V           C299         UM407220         C.EL         22uF         25V           C301	-	1			
C284         VJ837200         C.EL         47uF         16V           C286         VJ837200         C.EL         47uF         16V           C286         VJ837200         C.EL         47uF         16V           C287         UM417100         C.EL         10uF         50V           C288         UA654270         C.MYLAR         0.027uF         50V           C290         VG288900         C.EL         100uF         25V           C291         VG288900         C.EL         100uF         25V           C292         UA654270         C.MYLAR         0.027uF         50V           C293         UA654270         C.MYLAR         0.027uF         50V           C293         UA654270         C.EL         10uF         50V           C294         UM417100         C.EL         10uF         50V           C295         VG288900         C.EL         10uF         50V           C296         VG288900         C.EL         10uF         50V           C297         UA654270         C.MYLAR         0.027uF         50V           C301         UA654270         C.MYLAR         0.027uF         50V           C303				•	
C285         UB052100         C.CE.M.CHP         100pF         50V           C286         VJ837200         C.EL         10uF         50V           C287         UM417100         C.EL         10uF         50V           C288         UA654270         C.MYLAR         0.027uF         50V           C290         VG288900         C.EL         100uF         25V           C291         VG288900         C.EL         100uF         25V           C292         UA654270         C.MYLAR         0.027uF         50V           C293         UA654270         C.MYLAR         0.027uF         50V           C294         UM417100         C.EL         10uF         50V           C295         VG288900         C.EL         10uF         50V           C296         VG288900         C.EL         10uF         50V           C297         UA654270         C.MYLAR         0.027uF         50V           C298         UM407220         C.EL         22uF         25V           C301         UA654270         C.MYLAR         0.027uF         50V           C302         UA654270         C.MYLAR         0.1uF         50V	C283	UM417100		10uF	50V
C286         VJ837200         C.EL         47uF         16V           C287         UM417100         C.EL         10uF         50V           C288         UA654270         C.MYLAR         0.027uF         50V           C289         UA654270         C.MYLAR         0.027uF         50V           C290         VG288900         C.EL         100uF         25V           C291         VG288900         C.EL         100uF         25V           C292         UA654270         C.MYLAR         0.027uF         50V           C293         UA654270         C.MYLAR         0.027uF         50V           C294         UM417100         C.EL         10uF         50V           C295         VG288900         C.EL         10uF         50V           C296         VG288900         C.EL         10uF         50V           C299         UM407220         C.EL         22uF         55V           C300         UM407220         C.EL         22uF         25V           C301         UA654270         C.MYLAR         0.027uF         50V           C302         UA654270         C.MYLAR         0.1uF         50V           C303 <td>C284</td> <td>VJ837200</td> <td>C.EL</td> <td>47uF</td> <td>16V</td>	C284	VJ837200	C.EL	47uF	16V
C287         UM417100         C.EL         10uF         50V           C288         UA654270         C.MYLAR         0.027uF         50V           C289         UA654270         C.MYLAR         0.027uF         50V           C290         VG288900         C.EL         100uF         25V           C291         VG288900         C.EL         100uF         25V           C292         UA654270         C.MYLAR         0.027uF         50V           C293         UA654270         C.MYLAR         0.027uF         50V           C294         UM417100         C.EL         10uF         50V           C295         VG288900         C.EL         10uF         50V           C296         VG288900         C.EL         10uF         50V           C297         UA654270         C.MYLAR         0.027uF         50V           C303         UM407220         C.EL         22uF         25V           C301         UA654270         C.MYLAR         0.027uF         50V           C303         UA654390         C.MYLAR         0.027uF         50V           C304         UA654390         C.MYLAR         0.1uF         50V	C285	UB052100		100pF	50V
C288         UA654270         C.MYLAR         0.027uF         50V           C289         UA654270         C.MYLAR         0.027uF         50V           C290         VG288900         C.EL         100uF         25V           C291         VG288900         C.EL         100uF         25V           C292         UA654270         C.MYLAR         0.027uF         50V           C293         UA654270         C.MYLAR         0.027uF         50V           C294         UM417100         C.EL         100uF         25V           C295         VG288900         C.EL         100uF         25V           C296         VG288900         C.EL         100uF         25V           C297         UA654270         C.MYLAR         0.027uF         50V           C299         UM407220         C.EL         22uF         25V           C300         UM407220         C.EL         22uF         25V           C301         UA654270         C.MYLAR         0.027uF         50V           C302         UA654270         C.MYLAR         0.027uF         50V           C303         UA653680         C.MYLAR         0.1uF         50V	C286	VJ837200	C.EL	47uF	16V
C289         UA654270         C.MYLAR         0.027uF         50V           C290         VG288900         C.EL         100uF         25V           C291         VG288900         C.EL         100uF         25V           C292         UA654270         C.MYLAR         0.027uF         50V           C293         UA654270         C.MYLAR         0.027uF         50V           C294         UM417100         C.EL         100uF         25V           C295         VG288900         C.EL         100uF         25V           C296         VG288900         C.EL         100uF         25V           C297         UA654270         C.MYLAR         0.027uF         50V           C298         UA654270         C.MYLAR         0.027uF         50V           C300         UM407220         C.EL         22uF         25V           C301         UA654270         C.MYLAR         0.027uF         50V           C302         UA654270         C.MYLAR         0.027uF         50V           C303         UA654270         C.MYLAR         0.027uF         50V           C304         UA653680         C.MYLAR         0.1uF         50V <tr< td=""><td>C287</td><td>UM417100</td><td>C.EL</td><td>10uF</td><td>50V</td></tr<>	C287	UM417100	C.EL	10uF	50V
C290         VG288900         C.EL         100uF         25V           C291         VG288900         C.EL         100uF         25V           C292         UA654270         C.MYLAR         0.027uF         50V           C293         UA654270         C.MYLAR         0.027uF         50V           C294         UM417100         C.EL         10uF         50V           C295         VG288900         C.EL         100uF         25V           C296         VG288900         C.EL         100uF         25V           C297         UA654270         C.MYLAR         0.027uF         50V           C298         UA654270         C.MYLAR         0.027uF         50V           C300         UM407220         C.EL         22uF         25V           C301         UA654270         C.MYLAR         0.027uF         50V           C302         UA654270         C.MYLAR         0.027uF         50V           C303         UA654270         C.MYLAR         0.1uF         50V           C303         UA653680         C.MYLAR         0.1uF         50V           C304         UA653680         C.MYLAR         0.039uF         50V	C288	UA654270	C.MYLAR	0.027uF	50V
C291         VG288900         C.EL         100uF         25V           C292         UA654270         C.MYLAR         0.027uF         50V           C293         UA654270         C.MYLAR         0.027uF         50V           C294         UM417100         C.EL         10uF         50V           C295         VG288900         C.EL         10ouF         25V           C296         VG288900         C.EL         10ouF         25V           C297         UA654270         C.MYLAR         0.027uF         50V           C298         UA654270         C.MYLAR         0.027uF         50V           C300         UM407220         C.EL         22uF         25V           C301         UA654270         C.MYLAR         0.027uF         50V           C302         UA654270         C.MYLAR         0.027uF         50V           C303         UA654390         C.MYLAR         0.027uF         50V           C303         UA654390         C.MYLAR         0.039uF         50V           C304         UA654390         C.MYLAR         0.039uF         50V           C313         UM417100         C.EL         10uF         50V <tr< td=""><td>C289</td><td>UA654270</td><td>C.MYLAR</td><td>0.027uF</td><td>50V .</td></tr<>	C289	UA654270	C.MYLAR	0.027uF	50V .
C292         UA654270         C.MYLAR         0.027uF         50V           C293         UA654270         C.MYLAR         0.027uF         50V           C294         UM417100         C.EL         10uF         50V           C295         VG288900         C.EL         100uF         25V           C296         VG288900         C.EL         100uF         25V           C297         UA654270         C.MYLAR         0.027uF         50V           C298         UA4654270         C.MYLAR         0.027uF         50V           C300         UM407220         C.EL         22uF         25V           C301         UA654270         C.MYLAR         0.027uF         50V           C301         UA654270         C.MYLAR         0.027uF         50V           C301         UA654270         C.MYLAR         0.027uF         50V           C303         UA653620         C.MYLAR         0.027uF         50V           C303         UA653680         C.MYLAR         0.027uF         50V           C304         UA654390         C.MYLAR         0.1uF         50V           C313         UM416470         C.EL         4.7uF         50V	C290	VG288900	C.EL	100uF	25V
C293         UA654270         C.MYLAR         0.027uF         50V           C294         UM417100         C.EL         10uF         50V           C295         VG288900         C.EL         100uF         25V           C296         VG288900         C.EL         100uF         25V           C297         UA654270         C.MYLAR         0.027uF         50V           C298         UA654270         C.MYLAR         0.027uF         50V           C300         UM407220         C.EL         22uF         25V           C301         UA654270         C.MYLAR         0.027uF         50V           C301         UA654270         C.MYLAR         0.027uF         50V           C302         UA654270         C.MYLAR         0.027uF         50V           C303         UA654390         C.MYLAR         0.027uF         50V           C303         UA654390         C.MYLAR         0.039uF         50V           C305         UA653680         C.MYLAR         0.039uF         50V           C314         UB245100         C.CE.M.CHP         0.1uF         25V           C315         UB245100         C.CE.M.CHP         0.1uF         25V	C291	VG288900	C.EL	100uF	25V
C294         UM417100         C.EL         10uF         50V           C295         VG288900         C.EL         100uF         25V           C296         VG288900         C.EL         100uF         25V           C297         UA654270         C.MYLAR         0.027uF         50V           C298         UA654270         C.MYLAR         0.027uF         50V           C300         UM407220         C.EL         22uF         25V           C301         UA654270         C.MYLAR         0.027uF         50V           C302         UA654270         C.MYLAR         0.027uF         50V           C303         UA654270         C.MYLAR         0.027uF         50V           C303         UA654390         C.MYLAR         0.039uF         50V           C304         UA654390         C.MYLAR         0.039uF         50V           C305         UA653680         C.MYLAR         0.039uF         50V           C313         UM417100         C.EL         10uF         50V           C314         UB245100         C.CE.M.CHP         0.1uF         25V           C315         UB245100         C.CE.M.CHP         0.1uF         25V	C292	UA654270	C.MYLAR	0.027uF	50V
C295         VG288900         C.EL         100uF         25V           C296         VG288900         C.EL         100uF         25V           C297         UA654270         C.MYLAR         0.027uF         50V           C298         UA654270         C.MYLAR         0.027uF         50V           C299         UM407220         C.EL         22uF         25V           C300         UM407220         C.EL         22uF         25V           C301         UA654270         C.MYLAR         0.027uF         50V           C302         UA654270         C.MYLAR         0.027uF         50V           C303         UA653490         C.MYLAR         0.039uF         50V           C304         UA654390         C.MYLAR         0.039uF         50V           C305         UA653680         C.MYLAR         6800pF         50V           C301         UM46740         C.EL         10uF         50V           C313         UM416470         C.EL         4.7uF         50V           C315         UB245100         C.CE.M.CHP         0.1uF         25V           C316         UM417100         C.EL         10uF         50V	C293	UA654270	C.MYLAR	0.027uF	50V
C296         VG288900         C.EL         100uF         25V           C297         UA654270         C.MYLAR         0.027uF         50V           C298         UA654270         C.MYLAR         0.027uF         50V           C299         UM407220         C.EL         22uF         25V           C300         UM407220         C.EL         22uF         25V           C301         UA654270         C.MYLAR         0.027uF         50V           C302         UA654270         C.MYLAR         0.027uF         50V           C303         UA655100         C.MYLAR         0.039uF         50V           C304         UA654390         C.MYLAR         0.039uF         50V           C305         UA653680         C.MYLAR         6800pF         50V           C313         UM416470         C.EL         10uF         50V           C314         UB245100         C.CE.M.CHP         0.1uF         25V           C315         UB245100         C.EL         10uF         50V           C317         UM416470         C.EL         10uF         50V           C318         UM407220         C.EL         22uF         50V	C294	UM417100	C.EL	10uF	50V
C297         UA654270         C.MYLAR         0.027uF         50V           C298         UA654270         C.MYLAR         0.027uF         50V           C299         UM407220         C.EL         22uF         25V           C300         UM407220         C.EL         22uF         25V           C301         UA654270         C.MYLAR         0.027uF         50V           C302         UA654270         C.MYLAR         0.027uF         50V           C303         UA655100         C.MYLAR         0.039uF         50V           C304         UA654390         C.MYLAR         0.039uF         50V           C305         UA653680         C.MYLAR         6800pF         50V           C313         UM417100         C.EL         10uF         50V           C314         UB245100         C.CE.M.CHP         0.1uF         25V           C315         UB245100         C.EL         4.7uF         50V           C317         UM416470         C.EL         10uF         50V           C318         UM417100         C.EL         10uF         50V           C551         UB245100         C.CE.M.CHP         22pF         50V	C295	VG288900	C.EL	100uF	25V
C297         UA654270         C.MYLAR         0.027uF         50V           C298         UA654270         C.MYLAR         0.027uF         50V           C299         UM407220         C.EL         22uF         25V           C300         UM407220         C.EL         22uF         25V           C301         UA654270         C.MYLAR         0.027uF         50V           C302         UA654270         C.MYLAR         0.027uF         50V           C303         UA655100         C.MYLAR         0.039uF         50V           C304         UA654390         C.MYLAR         0.039uF         50V           C305         UA653680         C.MYLAR         6800pF         50V           C313         UM417100         C.EL         10uF         50V           C314         UB245100         C.CE.M.CHP         0.1uF         25V           C315         UB245100         C.EL         4.7uF         50V           C317         UM416470         C.EL         10uF         50V           C318         UM417100         C.EL         10uF         50V           C551         UB245100         C.CE.M.CHP         22pF         50V	C296	VG288900	C.EL	100uF	25V
C299         UM407220         C.EL         22uF         25V           C300         UM407220         C.EL         22uF         25V           C301         UA654270         C.MYLAR         0.027uF         50V           C302         UA654270         C.MYLAR         0.027uF         50V           C303         UA655100         C.MYLAR         0.039uF         50V           C304         UA654390         C.MYLAR         0.039uF         50V           C305         UA653680         C.MYLAR         0.039uF         50V           C306         UM417100         C.EL         10uF         50V           C313         UM416470         C.EL         4.7uF         50V           C314         UB245100         C.CE.M.CHP         0.1uF         25V           C315         UB245100         C.EL         10uF         50V           C317         UM416470         C.EL         4.7uF         50V           C318         UM417100         C.EL         4.7uF         50V           C319         UB245100         C.CE.M.CHP         0.1uF         25V           C551         UB245100         C.CE.M.CHP         22uF         50V	C297	UA654270	C.MYLAR	0.027uF	50V
C299         UM407220         C.EL         22uF         25V           C300         UM407220         C.EL         22uF         25V           C301         UA654270         C.MYLAR         0.027uF         50V           C302         UA654270         C.MYLAR         0.027uF         50V           C303         UA655100         C.MYLAR         0.039uF         50V           C304         UA654390         C.MYLAR         0.039uF         50V           C305         UA653680         C.MYLAR         0.039uF         50V           C306         UM417100         C.EL         10uF         50V           C313         UM416470         C.EL         4.7uF         50V           C314         UB245100         C.CE.M.CHP         0.1uF         25V           C315         UB245100         C.EL         4.7uF         50V           C317         UM416470         C.EL         4.7uF         50V           C318         UM417100         C.EL         4.7uF         50V           C319         UB245100         C.CE.M.CHP         0.1uF         25V           C551         UB245100         C.CE.M.CHP         22uF         50V	C298	UA654270	C.MYLAR	0.027uF	50V
C300         UM407220         C.EL         22uF         25V           C301         UA654270         C.MYLAR         0.027uF         50V           C302         UA654270         C.MYLAR         0.027uF         50V           C303         UA654270         C.MYLAR         0.039uF         50V           C304         UA654390         C.MYLAR         0.039uF         50V           C305         UA653680         C.MYLAR         6800pF         50V           C306         UM417100         C.EL         10uF         50V           C313         UM416470         C.EL         10uF         50V           C314         UB245100         C.CE.M.CHP         0.1uF         25V           C315         UB245100         C.EL         10uF         50V           C317         UM416470         C.EL         4.7uF         50V           C318         UM417100         C.EL         10uF         50V           C318         UM417100         C.EL         22uF         25V           C551         UB245100         C.CE.M.CHP         0.1uF         25V           C552         UM407220         C.EL         22pF         50V <td< td=""><td></td><td>l i</td><td>C.EL</td><td>22uF</td><td></td></td<>		l i	C.EL	22uF	
C301         UA654270         C.MYLAR         0.027uF         50V           C302         UA654270         C.MYLAR         0.027uF         50V           C303         UA655100         C.MYLAR         0.1uF         50V           C304         UA654390         C.MYLAR         0.039uF         50V           C305         UA653680         C.MYLAR         6800pF         50V           C306         UM417100         C.EL         10uF         50V           C313         UM416470         C.EL         4.7uF         50V           C314         UB245100         C.CE.M.CHP         0.1uF         25V           C315         UB245100         C.EL         10uF         50V           C317         UM416470         C.EL         10uF         50V           C318         UM417100         C.EL         10uF         50V           C318         UM407220         C.EL         22uF         25V           C551         UB245100         C.CE.M.CHP         22pF         50V           C552         UM407220         C.EL         22uF         25V           C553         UB051220         C.CE.M.CHP         0.1uF         25V				22uF	
C302         UA654270         C.MYLAR         0.027uF         50V           C303         UA655100         C.MYLAR         0.1uF         50V           C304         UA654390         C.MYLAR         0.039uF         50V           C305         UA653680         C.MYLAR         6800pF         50V           C306         UM417100         C.EL         10uF         50V           C313         UM416470         C.EL         4.7uF         50V           C315         UB245100         C.CE.M.CHP         0.1uF         25V           C316         UM417100         C.EL         10uF         50V           C317         UM416470         C.EL         4.7uF         50V           C318         UM417100         C.EL         10uF         50V           C318         UM417100         C.EL         10uF         50V           C551         UB245100         C.CE.M.CHP         0.1uF         25V           C552         UM407220         C.EL         22uF         50V           C554         UB051220         C.CE.M.CHP         22pF         50V           C555         UB245100         C.CE.M.CHP         0.1uF         25V	l :		1		
C303         UA655100         C.MYLAR         0.1uF         50V           C304         UA654390         C.MYLAR         0.039uF         50V           C305         UA653680         C.MYLAR         6800pF         50V           C306         UM417100         C.EL         10uF         50V           C313         UM416470         C.EL         4.7uF         50V           C314         UB245100         C.CE.M.CHP         0.1uF         25V           C315         UB245100         C.CE.M.CHP         0.1uF         25V           C316         UM417100         C.EL         10uF         50V           C317         UM416470         C.EL         10uF         50V           C318         UM417100         C.EL         10uF         50V           C318         UM407220         C.EL         22uF         25V           C551         UB245100         C.CE.M.CHP         22pF         50V           C552         UM407220         C.EL         22uF         25V           C553         UB051220         C.CE.M.CHP         22pF         50V           C556         UB245100         C.CE.M.CHP         0.1uF         25V			1		
C304         UA654390         C.MYLAR         0.039uF         50V           C305         UA653680         C.MYLAR         6800pF         50V           C306         UM417100         C.EL         10uF         50V           C313         UM416470         C.EL         4.7uF         50V           C314         UB245100         C.CE.M.CHP         0.1uF         25V           C315         UB245100         C.CE.M.CHP         0.1uF         25V           C316         UM417100         C.EL         10uF         50V           C317         UM416470         C.EL         4.7uF         50V           C318         UM417100         C.EL         10uF         50V           C551         UB245100         C.CE.M.CHP         0.1uF         25V           C552         UM407220         C.EL         22uF         25V           C553         UB051220         C.CE.M.CHP         22pF         50V           C555         UM407220         C.EL         22uF         25V           C556         UB245100         C.CE.M.CHP         0.1uF         25V           C559         UB051120         C.CE.M.CHP         0.1uF         25V					
C305         UA653680         C.MYLAR         6800pF         50V           C306         UM417100         C.EL         10uF         50V           C313         UM416470         C.EL         4.7uF         50V           C314         UB245100         C.CE.M.CHP         0.1uF         25V           C315         UB245100         C.CE.M.CHP         0.1uF         25V           C316         UM417100         C.EL         10uF         50V           C317         UM416470         C.EL         4.7uF         50V           C318         UM417100         C.EL         10uF         50V           C551         UB245100         C.CE.M.CHP         0.1uF         25V           C552         UM407220         C.EL         22uF         25V           C553         UB051220         C.CE.M.CHP         22pF         50V           C554         UB051220         C.CE.M.CHP         0.1uF         25V           C555         UB45100         C.CE.M.CHP         0.1uF         25V           C556         UB245100         C.CE.M.CHP         0.1uF         25V           C559         UB051100         C.CE.M.CHP         0.1uF         25V					
C306         UM417100         C.EL         10uF         50V           C313         UM416470         C.EL         4.7uF         50V           C314         UB245100         C.CE.M.CHP         0.1uF         25V           C315         UB245100         C.CE.M.CHP         0.1uF         25V           C316         UM417100         C.EL         10uF         50V           C317         UM416470         C.EL         4.7uF         50V           C318         UM417100         C.EL         10uF         50V           C318         UM417100         C.EL         10uF         50V           C318         UM407220         C.EL         22uF         25V           C551         UB245100         C.CE.M.CHP         0.1uF         25V           C552         UM407220         C.EL         22uF         25V           C553         UB051220         C.CE.M.CHP         22pF         50V           C555         UM407220         C.EL         22uF         25V           C556         UB245100         C.CE.M.CHP         0.1uF         25V           C557         UB245100         C.CE.M.CHP         0.1uF         25V					
C313         UM416470         C.EL         4.7uF         50V           C314         UB245100         C.CE.M.CHP         0.1uF         25V           C315         UB245100         C.CE.M.CHP         0.1uF         25V           C316         UM417100         C.EL         10uF         50V           C317         UM416470         C.EL         4.7uF         50V           C318         UM417100         C.EL         10uF         50V           C551         UB245100         C.CE.M.CHP         0.1uF         25V           C552         UM407220         C.EL         22uF         25V           C553         UB051220         C.CE.M.CHP         22pF         50V           C554         UB051220         C.CE.M.CHP         22pF         50V           C555         UM407220         C.EL         22uF         25V           C556         UB245100         C.CE.M.CHP         0.1uF         25V           C557         UB245100         C.CE.M.CHP         0.1uF         25V           C559         UB051100         C.CE.M.CHP         0.1uF         25V           C561         UB245100         C.CE.M.CHP         0.1uF         25V					
C314         UB245100         C.CE.M.CHP         0.1uF         25V           C315         UB245100         C.CE.M.CHP         0.1uF         25V           C316         UM417100         C.EL         10uF         50V           C317         UM416470         C.EL         4.7uF         50V           C318         UM417100         C.EL         10uF         50V           C551         UB245100         C.CE.M.CHP         0.1uF         25V           C552         UM407220         C.EL         22uF         25V           C553         UB051220         C.CE.M.CHP         22pF         50V           C554         UB051220         C.CE.M.CHP         22pF         50V           C555         UM407220         C.EL         22uF         25V           C556         UB245100         C.CE.M.CHP         0.1uF         25V           C557         UB245100         C.CE.M.CHP         0.1uF         25V           C559         UB051100         C.CE.M.CHP         0.1uF         25V           C560         UB245100         C.CE.M.CHP         0.1uF         25V           C561         UB245100         C.CE.M.CHP         0.1uF         25V     <					
C315         UB245100         C.CE.M.CHP         0.1uF         25V           C316         UM417100         C.EL         10uF         50V           C317         UM416470         C.EL         4.7uF         50V           C318         UM417100         C.EL         10uF         50V           C551         UB245100         C.CE.M.CHP         0.1uF         25V           C552         UM407220         C.EL         22uF         25V           C553         UB051220         C.CE.M.CHP         22pF         50V           C554         UB051220         C.CE.M.CHP         22uF         25V           C555         UM407220         C.EL         22uF         25V           C555         UB051220         C.CE.M.CHP         0.1uF         25V           C556         UB245100         C.CE.M.CHP         0.1uF         25V           C557         UB245100         C.CE.M.CHP         0.1uF         25V           C559         UB051100         C.CE.M.CHP         0.1uF         25V           C561         UB245100         C.CE.M.CHP         0.1uF         25V           C562         VF760000         C.EL         100uF         50V					
C316         UM417100         C.EL         10uF         50V           C317         UM416470         C.EL         4.7uF         50V           C318         UM417100         C.EL         10uF         50V           C551         UB245100         C.CE.M.CHP         0.1uF         25V           C552         UM407220         C.EL         22uF         25V           C553         UB051220         C.CE.M.CHP         22pF         50V           C554         UB051220         C.CE.M.CHP         22pF         50V           C555         UM407220         C.EL         22uF         25V           C555         UM407220         C.EL         22uF         25V           C556         UB245100         C.CE.M.CHP         0.1uF         25V           C557         UB245100         C.CE.M.CHP         0.1uF         25V           C558         UB245100         C.CE.M.CHP         0.1uF         25V           C561         UB245100         C.CE.M.CHP         0.1uF         25V           C562         VF760000         C.EL         100uF         10V           C563         UB013100         C.CE.M.CHP         220pF         50V					
C317         UM416470         C.EL         4.7uF         50V           C318         UM417100         C.EL         10uF         50V           C551         UB245100         C.CE.M.CHP         0.1uF         25V           C552         UM407220         C.EL         22uF         25V           C553         UB051220         C.CE.M.CHP         22pF         50V           C554         UB051220         C.CE.M.CHP         22pF         50V           C555         UM407220         C.EL         22uF         25V           C556         UB245100         C.CE.M.CHP         0.1uF         25V           C557         UB245100         C.CE.M.CHP         0.1uF         25V           C558         UB245100         C.CE.M.CHP         0.1uF         25V           C560         UB245100         C.CE.M.CHP         0.1uF         25V           C561         UB245100         C.CE.M.CHP         0.1uF         25V           C562         VF760000         C.EL         100uF         10V           C563         UB013100         C.CE.M.CHP         220pF         50V           C604         VH053100         C.CE.TUBLR         0.1uF         50V					1
C318         UM417100         C.EL         10uF         50V           C551         UB245100         C.CE.M.CHP         0.1uF         25V           C552         UM407220         C.EL         22uF         25V           C553         UB051220         C.CE.M.CHP         22pF         50V           C554         UB051220         C.CE.M.CHP         22pF         50V           C555         UM407220         C.EL         22uF         25V           C556         UB245100         C.CE.M.CHP         0.1uF         25V           C557         UB245100         C.CE.M.CHP         0.1uF         25V           C558         UB245100         C.CE.M.CHP         0.1uF         25V           C559         UB051100         C.CE.M.CHP         0.1uF         25V           C561         UB245100         C.CE.M.CHP         0.1uF         25V           C562         VF760000         C.EL         100uF         10V           C563         UB013220         C.CE.M.CHP         220pF         50V           C564         UB013100         C.CE.TUBLR         0.1uF         50V           C602         VH053100         C.CE.TUBLR         0.1uF         50V <td></td> <td></td> <td></td> <td></td> <td></td>					
C551         UB245100         C.CE.M.CHP         0.1uF         25V           C552         UM407220         C.EL         22uF         25V           C553         UB051220         C.CE.M.CHP         22pF         50V           C554         UB051220         C.CE.M.CHP         22pF         50V           C555         UM407220         C.EL         22uF         25V           C556         UB245100         C.CE.M.CHP         0.1uF         25V           C557         UB245100         C.CE.M.CHP         0.1uF         25V           C558         UB245100         C.CE.M.CHP         0.1uF         25V           C559         UB051100         C.CE.M.CHP         0.1uF         25V           C560         UB245100         C.CE.M.CHP         0.1uF         25V           C561         UB245100         C.CE.M.CHP         0.1uF         25V           C562         VF760000         C.EL         100uF         10V           C563         UB012220         C.CE.M.CHP         220pF         50V           C664         UB013100         C.CE.TUBLR         0.1uF         50V           C602         VH053100         C.CE.TUBLR         0.1uF					
C552         UM407220         C.EL         22uF         25V           C553         UB051220         C.CE.M.CHP         22pF         50V           C554         UB051220         C.CE.M.CHP         22pF         50V           C555         UM407220         C.EL         22uF         25V           C556         UB245100         C.CE.M.CHP         0.1uF         25V           C557         UB245100         C.CE.M.CHP         0.1uF         25V           C558         UB245100         C.CE.M.CHP         0.1uF         25V           C559         UB051100         C.CE.M.CHP         0.1uF         25V           C560         UB245100         C.CE.M.CHP         0.1uF         25V           C561         UB245100         C.CE.M.CHP         0.1uF         25V           C562         VF760000         C.EL         100uF         10V           C563         UB012220         C.CE.M.CHP         220pF         50V           C604         UB013100         C.CE.TUBLR         0.1uF         50V           C602         VH053100         C.CE.TUBLR         0.1uF         50V           C603         VF466800         C.CE.TUBLR         100pF					
C553 UB051220 C.CE.M.CHP 22pF 50V C554 UB051220 C.EL 22uF 25V C555 UM407220 C.EL 22uF 25V C556 UB245100 C.CE.M.CHP 0.1uF 25V C557 UB245100 C.CE.M.CHP 0.1uF 25V C558 UB245100 C.CE.M.CHP 0.1uF 25V C559 UB051100 C.CE.M.CHP 10pF 50V C560 UB245100 C.CE.M.CHP 0.1uF 25V C561 UB245100 C.CE.M.CHP 0.1uF 25V C561 UB245100 C.CE.M.CHP 0.1uF 25V C561 UB245100 C.CE.M.CHP 0.1uF 25V C562 VF760000 C.EL 100uF 10V C563 UB012220 C.CE.M.CHP 220pF 50V C564 UB013100 C.CE.M.CHP 1000pF 50V C601 VH053100 C.CE.TUBLR 0.1uF 50V C602 VH053100 C.CE.TUBLR 0.1uF 50V C603 VF466800 C.CE.TUBLR 100pF 50V C604 VF466800 C.CE.TUBLR 100pF 50V C604 VF466800 C.CE.TUBLR 100pF 50V C601 UJ648100 C.EL 100uF 25V					
C554         UB051220         C.CE.M.CHP         22pF         50V           C555         UM407220         C.EL         22uF         25V           C556         UB245100         C.CE.M.CHP         0.1uF         25V           C557         UB245100         C.CE.M.CHP         0.1uF         25V           C558         UB245100         C.CE.M.CHP         0.1uF         25V           C559         UB051100         C.CE.M.CHP         10pF         50V           C560         UB245100         C.CE.M.CHP         0.1uF         25V           C561         UB245100         C.CE.M.CHP         0.1uF         25V           C562         VF760000         C.EL         100uF         10V           C563         UB012220         C.CE.M.CHP         220pF         50V           C564         UB013100         C.CE.M.CHP         1000pF         50V           C601         VH053100         C.CE.TUBLR         0.1uF         50V           C602         VF466800         C.CE.TUBLR         100pF         50V           C604         VF466800         C.CE.TUBLR         100pF         50V           C611         UJ648100         C.EL         100uF <t< td=""><td>0000</td><td></td><td>0.22</td><td>A</td><td></td></t<>	0000		0.22	A	
C555         UM407220         C.EL         22uF         25V           C556         UB245100         C.CE.M.CHP         0.1uF         25V           C557         UB245100         C.CE.M.CHP         0.1uF         25V           C558         UB245100         C.CE.M.CHP         0.1uF         25V           C559         UB051100         C.CE.M.CHP         10pF         50V           C560         UB245100         C.CE.M.CHP         0.1uF         25V           C561         UB245100         C.CE.M.CHP         0.1uF         25V           C562         VF760000         C.EL         100uF         10V           C563         UB012220         C.CE.M.CHP         220pF         50V           C564         UB013100         C.CE.M.CHP         1000pF         50V           C601         VH053100         C.CE.TUBLR         0.1uF         50V           C602         VH053100         C.CE.TUBLR         100pF         50V           C603         VF466800         C.CE.TUBLR         100pF         50V           C604         VF466800         C.CE.TUBLR         100pF         50V           C611         UJ648100         C.EL         100uF         <				-	
C556         UB245100         C.CE.M.CHP         0.1uF         25V           C557         UB245100         C.CE.M.CHP         0.1uF         25V           C558         UB245100         C.CE.M.CHP         0.1uF         25V           C559         UB051100         C.CE.M.CHP         10pF         50V           C560         UB245100         C.CE.M.CHP         0.1uF         25V           C561         UB245100         C.CE.M.CHP         0.1uF         25V           C562         VF760000         C.EL         100uF         10V           C563         UB012220         C.CE.M.CHP         220pF         50V           C564         UB013100         C.CE.M.CHP         1000pF         50V           C601         VH053100         C.CE.TUBLR         0.1uF         50V           C602         VF466800         C.CE.TUBLR         100pF         50V           C604         VF466800         C.CE.TUBLR         100pF         50V           C611         UJ648100         C.EL         100uF         25V				-	
C557         UB245100         C.CE.M.CHP         0.1uF         25V           C558         UB245100         C.CE.M.CHP         0.1uF         25V           C559         UB051100         C.CE.M.CHP         10pF         50V           C560         UB245100         C.CE.M.CHP         0.1uF         25V           C561         UB245100         C.CE.M.CHP         0.1uF         25V           C562         VF760000         C.EL         100uF         10V           C563         UB012220         C.CE.M.CHP         220pF         50V           C564         UB013100         C.CE.M.CHP         1000pF         50V           C601         VH053100         C.CE.TUBLR         0.1uF         50V           C602         VH053100         C.CE.TUBLR         100pF         50V           C603         VF466800         C.CE.TUBLR         100pF         50V           C604         VF466800         C.CE.TUBLR         100pF         50V           C611         UJ648100         C.EL         100uF         25V			1		
C558         UB245100         C.CE.M.CHP         0.1uF         25V           C559         UB051100         C.CE.M.CHP         10pF         50V           C560         UB245100         C.CE.M.CHP         0.1uF         25V           C561         UB245100         C.CE.M.CHP         0.1uF         25V           C562         VF760000         C.EL         100uF         10V           C563         UB012220         C.CE.M.CHP         220pF         50V           C564         UB013100         C.CE.M.CHP         1000pF         50V           C601         VH053100         C.CE.TUBLR         0.1uF         50V           C602         VH053100         C.CE.TUBLR         100pF         50V           C603         VF466800         C.CE.TUBLR         100pF         50V           C604         VF466800         C.CE.TUBLR         100pF         50V           C611         UJ648100         C.EL         100uF         25V			1		
C559 UB051100 C.CE.M.CHP 10pF 50V   C560 UB245100 C.CE.M.CHP 0.1uF 25V   C561 UB245100 C.CE.M.CHP 0.1uF 25V   C562 VF760000 C.EL 100uF 10V   C563 UB012220 C.CE.M.CHP 220pF 50V   C564 UB013100 C.CE.M.CHP 1000pF 50V   C601 VH053100 C.CE.TUBLR 0.1uF 50V   C602 VH053100 C.CE.TUBLR 0.1uF 50V   C603 VF466800 C.CE.TUBLR 100pF 50V   C604 VF466800 C.CE.TUBLR 100pF 50V   C604 VF466800 C.CE.TUBLR 100pF 50V   C611 UJ648100 C.EL 100uF 25V					
C560         UB245100         C.CE.M.CHP         0.1uF         25V           C561         UB245100         C.CE.M.CHP         0.1uF         25V           C562         VF760000         C.EL         100uF         10V           C563         UB012220         C.CE.M.CHP         220pF         50V           C564         UB013100         C.CE.M.CHP         1000pF         50V           C601         VH053100         C.CE.TUBLR         0.1uF         50V           C602         VH053100         C.CE.TUBLR         0.1uF         50V           C603         VF466800         C.CE.TUBLR         100pF         50V           C604         VF466800         C.CE.TUBLR         100pF         50V           C611         UJ648100         C.EL         100uF         25V					
C561 UB245100 C.CE.M.CHP 0.1uF 25V 100uF 10V				•	
C562         VF760000         C.EL         100uF         10V           C563         UB012220         C.CE.M.CHP         220pF         50V           C564         UB013100         C.CE.M.CHP         1000pF         50V           C601         VH053100         C.CE.TUBLR         0.1uF         50V           C602         VH053100         C.CE.TUBLR         0.1uF         50V           C603         VF466800         C.CE.TUBLR         100pF         50V           C604         VF466800         C.CE.TUBLR         100pF         50V           C611         UJ648100         C.EL         100uF         25V					-
C563         UB012220         C.CE.M.CHP         220pF         50V           C564         UB013100         C.CE.M.CHP         1000pF         50V           C601         VH053100         C.CE.TUBLR         0.1uF         50V           C602         VH053100         C.CE.TUBLR         0.1uF         50V           C603         VF466800         C.CE.TUBLR         100pF         50V           C604         VF466800         C.CE.TUBLR         100pF         50V           C611         UJ648100         C.EL         100uF         25V		!			
C564         UB013100         C.CE.M.CHP         1000pF         50V           C601         VH053100         C.CE.TUBLR         0.1uF         50V           C602         VH053100         C.CE.TUBLR         0.1uF         50V           C603         VF466800         C.CE.TUBLR         100pF         50V           C604         VF466800         C.CE.TUBLR         100pF         50V           C611         UJ648100         C.EL         100uF         25V					
C601         VH053100         C.CE.TUBLR         0.1uF         50V           C602         VH053100         C.CE.TUBLR         0.1uF         50V           C603         VF466800         C.CE.TUBLR         100pF         50V           C604         VF466800         C.CE.TUBLR         100pF         50V           C611         UJ648100         C.EL         100uF         25V	i I		i	•	
C602         VH053100         C.CE.TUBLR         0.1uF         50V           C603         VF466800         C.CE.TUBLR         100pF         50V           C604         VF466800         C.CE.TUBLR         100pF         50V           C611         UJ648100         C.EL         100uF         25V	1			•	
C603         VF466800         C.CE.TUBLR         100pF         50V           C604         VF466800         C.CE.TUBLR         100pF         50V           C611         UJ648100         C.EL         100uF         25V	1				
C604         VF466800         C.CE.TUBLR         100pF         50V           C611         UJ648100         C.EL         100uF         25V					i
C611 UJ648100 C.EL 100uF 25V				•	1
	1			-	
	C612	UM417100	C.EL	100uF 10uF	50V

<sup>\*</sup> New Parts

## OPERATION P.C.B.

Schm Ref.	PART NO.	De	escription			Schm Ref.	PART NO.
C613	VH053100	C.CE.TUBLR		50V		L551	GE901970
C614	UJ638470	C.EL	470uF	16V	*	PJ551	VZ537500
C801	UB245100	C.CE.M.CHP	0.1uF	25V		PJ601	VV325100
C802	VU545000	C.EL	47000uF	5.5V		Q251	VD678700
C803	VJ839200	C.EL	2.2uF	50V		Q252	iC287820
C804	UB044100	C.CE.M.CHP	0.01uF	50V		Q253	iC287820
C805	VH053100	C.CE.TUBLR	0.1uF	50V		Q254	iC287820
C806	VF637900	C.EL	1000uF	10V		Q255	iC287820
C807	VF637900	C.EL	1000uF	10V		Q611	VR402300
C808	VJ839100	C.EL	1uF	50V		Q612	iC1815C0
C809	UB245100		0.1uF	25V	·	Q801	VG722000
C810	UB245100	C.CE.M.CHP	0.1uF	25V		Q802	iA093320
C811	UB245100	C.CE.M.CHP	0.1uF	25V		Q803	iA093320
C812	UB245100	C.CE.M.CHP	0.1uF	25V		R229	HL314100
C813	UB044100	C.CE.M.CHP	0.01uF	50V		R230	HL314100
C814	UB245100		0.1uF	25V		R276	HV454100
C815	UB012470	C.CE.M.CHP	470pF	50V		R277	HV454100
C816	UB245100	C.CE.M.CHP	0.1uF	25V		R562	HV453220
C817	UM417100		10uF	50V		R611	HL313220
C818	UB052100	C.CE.M.CHP	100pF	50V		R618	VZ640800
D551	VT332900	DIODE	1SS355			R619	VZ640800
D552	VT332900	DIODE	1SS355		<u>^</u> *	R620	VZ640800
D611	VD631600	DIODE	•	76,HSS104	<b>^</b> *	R621	VZ640800
D612	VD631600	DIODE	188133,17	76,HSS104		SW201	VV8850.00
D801	VD631600	DIODE		76,HSS104		SW551	VS602600
D802	VD631600	DIODE	188133,17	76,HSS104		SW552	VS602600
D803	VM974100		HZS5B2T	D 5.0V		SW805	VG392900
D804	VM974700		HZS7B2T			SW806	VG392900
D805	VV625100	LED(re)	SIM-22ST			SW807	VG392900
D806	VD631600	DIODE	-	76,HSS104		SW808	VG392900
D807	VM974100		HZS5B2T			SW809	VG392900
D808	VD631600	DIODE	-	76,HSS104		SW810	VG392900
D809	VD631600	DIODE		76,HSS104		SW811	VG392900
D810	VD631600			76,HSS104		SW812	VG392900
G801	l .	TERM.GND	D3.5 TP	00385	-	SW813	
IC201	XM356A00		NJM2068				VG392900
IC202	XB247301	IC	uPC4570			SW815	
IC251	XB247301	1	uPC4570			SW816	
IC252	XB247301		uPC4570	HA		SW817	
IC253	XM356A00	IC [	NJM2068	LD		SW818	VG392900
IC254	XM356A00	IC	NJM2068	LD		SW819	VG392900
IC255	XP896A00		LC78213		·	SW820	
IC256	XB247301	ic	uPC4570	HA		SW821	
IC257	XB247301		uPC4570	HA		SW822	VG392900
IC259	XB247301	IC	uPC4570	HA		SW823	l .
IC261	XR040A00		TC9299P			SW824	t .
IC551	iG142200	IC ·	TC74HCL	J04AP		SW825	ľ
IC552	XT208A00		HD74HC1				VG392900
IC801	XU347A00		HD64337			SW827	
IC802	XL493A00	IC	TC74HC4	051AP		SW828	
JK551	VJ726800	JACK.MNI	(UCA)	4		SW829	
JK552	VJ726800	JACK.MNI	(UCA)	1 4		t	VG392900
JK601	VU245200	CN.DIN	1P .			SW831	VG392900

	Schm Ref.	PART NO.	. D	escription	
	L551	GE901970	COIL	68uH	$\dashv$
*	PJ551	VZ537500	JACK.PIN	2P	
·	PJ601	VV325100	JACK.PIN	3P	1
	Q251	VD678700	TR.DGT	DTC114ES	
	Q252	iC287820	TR	2SC2878 A,B	
	Q253	iC287820	TR	2SC2878 A,B	1
	Q254	iC287820	TR	2SC2878 A.B	
	Q255	iC287820	TR	2SC2878 A,B	
	Q611	VR402300	TR	2SB647 C,D	
	Q612	iC1815C0	TR	2SC1815 Y	
	Q801	VG722000	TR.DGT	DTC144ES	
	Q802	iA093320	TR	2SA933S Q,R	
	Q803	iA093320	TR	2SA933S Q,R	
	R229	HL314100	R.MTL.OXD	10Ω 1W	
	R230	HL314100	R.MTL.OXD	10Ω 1W	
	R276	HV454100	R.CAR.FP	10Ω 1/4W	
	R277	HV454100	R.CAR.FP	10Ω 1/4W	
	R562	HV453220	R.CAR.FP	2.2Ω 1/4W	
	R611	HL313220	R.MTL.FLM	2.2Ω 1W	
*	R618	VZ640800	R.WW	0.1Ω 5W(L)	
*	R619	VZ640800	R.WW	0.1Ω 5W(L)	
*	R620	VZ640800	R.WW	0.1Ω 5W(L)	
*	R621	VZ640800	R.WW	0.1Ω 5W(L)	
	SW201	VV8850.00	SW.PUSH	SPUN22 2	
	SW551	VS602600	SW.SLIDE	SS070-P022 A(RT)	
	SW552	VS602600	SW.SLIDE	SS070-P022 A	1
	SW805	VG392900	SW.TACT	SKHVAA	1
	SW806	VG392900	SW.TACT	SKHVAA	
	SW807	VG392900	SW.TACT	SKHVAA	-
	SW808	VG392900	SW.TACT	SKHVAA	
	SW809	VG392900	SW.TACT	SKHVAA	
	SW810	VG392900	SW.TACT	SKHVAA	
	SW811	VG392900	SW.TACT	SKHVAA	
	SW812	VG392900	SW.TACT	SKHVAA	
	SW813	VG392900	SW.TACT	SKHVAA	ļ
	SW814	VG392900	SW.TACT	SKHVAA	
	SW815	VG392900	SW.TACT	SKHVAA	
	SW816	VG392900	SW.TACT	SKHVAA	ŀ
	SW817	VG392900	SW.TACT	SKHVAA	
	SW818	VG392900	SW.TACT	SKHVAA	
	SW819	VG392900	SW.TACT	SKHVAA	
	SW820	VG392900	SW.TACT	SKHVAA	
	SW821	VG392900	SW.TACT	SKHVAA	ı
	SW822	VG392900	SW.TACT	SKHVAA	
	SW823	VG392900	SW.TACT	SKHVAA	
	SW824	VG392900	SW.TACT	SKHVAA	
	SW825	VG392900	SW.TACT	SKHVAA	-
	SW826	VG392900	SW.TACT	SKHVAA	Ì
	SW827	VG392900	SW.TACT	SKHVAA	I
	SW828	VG392900	SW.TACT	SKHVAA	١
	SW829	VG392900	SW.TACT	SKHVAA	
	SW830	VG392900	SW.TACT	SKHVAA	
	SW831	VG392900	SW.TACT	SKHVAA	╛

<sup>\*</sup> New Parts

## **OPERATION P.C.B. & MAIN P.C.B.**

	Schm Ref.	PART NO.	D	escription
	SW832	VG392900	SW.TACT	SKHVAA
	SW833	VG392900 VG392900	SW.TACT	SKHVAA
	SW834	VG392900	SW.TACT	SKHVAA
	SW835	VG392900	SW.TACT	SKHVAA
	SW836	VG392900	SW.TACT	SKHVAA
	SW837	VG392900	SW.TACT	SKHVAA
	SW838	VG392900	SW.TACT	SKHVAA
	SW839	VG392900	SW.TACT	SKHVAA
	SW840	VG392900	SW.TACT	SKHVAA
	SW841	VG392900	SW.TACT	SKHVAA
	SW842	VG392900	SW.TACT	SKHVAA
	SW843	VG392900	SW.TACT	SKHVAA
	U801	VU591000	L.DTCT	GP1U271X
*	V801	VZ310500	FL.DSPLY	16-BT-53GK
	VR201	VP741800	VR	Β20ΚΩ
	VR202	VP741900	VR	G25KΩ
	VR203	VP742000	VR	MN100KΩ
	VR251	VV613500	VR	Α100ΚΩ
	XL801	VE222400	RSNR.CE	8MHz
		BB071360	SCR.TERM	8.3x13
		VS588900	SHEET	
		VV499900	SPACER	FL-T7.5
		VY760000	SPACER	(UCA)
		V <b>7</b> 507200	PCB	ΜΔΙΝ/ΠΟΩΤ)
*		VZ507200 VZ507300	P.C.B. P.C.B	MAIN(UCRT) MAIN(A)
* * *		VZ507300	P.C.B.	MAIN(A)
*	CB501			
*	CB501 CB502	VZ507300 VZ507400	P.C.B. P.C.B.	MAIN(A) MAIN(L)
*		VZ507300 VZ507400 Vi878600	P.C.B. P.C.B. CN.BS.PIN	MAIN(A) MAIN(L) 8P
*	CB502	VZ507300 VZ507400 Vi878600 VK025500	P.C.B. P.C.B. CN.BS.PIN CN.BS.PIN	MAIN(A) MAIN(L) 8P 11P
*	CB502 CB521	VZ507300 VZ507400 Vi878600 VK025500 VQ584800	P.C.B. P.C.B. CN.BS.PIN CN.BS.PIN CN.BS.PIN	MAIN(A) MAIN(L) 8P 11P 6P
*	CB502 CB521 CB522	VZ507300 VZ507400 Vi878600 VK025500 VQ584800 VQ584800	P.C.B. R.C.B. CN.BS.PIN CN.BS.PIN CN.BS.PIN CN.BS.PIN	MAIN(A) MAIN(L) 8P 11P 6P 6P
*	CB502 CB521 CB522 CB523	VZ507300 VZ507400 Vi878600 VK025500 VQ584800 VQ584800 VQ585000	P.C.B. P.C.B. CN.BS.PIN CN.BS.PIN CN.BS.PIN CN.BS.PIN CN.BS.PIN CN.BS.PIN	MAIN(A) MAIN(L) 8P 11P 6P 6P 8P
*	CB502 CB521 CB522 CB523 CB524	VZ507300 VZ507400 Vi878600 VK025500 VQ584800 VQ584800 VQ585000 VQ585000 Vi879000 Vi878100	P.C.B. P.C.B. CN.BS.PIN CN.BS.PIN CN.BS.PIN CN.BS.PIN CN.BS.PIN CN.BS.PIN CN.BS.PIN CN.BS.PIN CN.BS.PIN	MAIN(A) MAIN(L) 8P 11P 6P 6P 8P 12P 3P
*	CB502 CB521 CB522 CB523 CB524 CB525 CB526 CB529	VZ507300 VZ507400 Vi878600 VK025500 VQ584800 VQ584800 VQ585000 VQ585000 Vi879000 Vi878100 LA002110	P.C.B. P.C.B. CN.BS.PIN	MAIN(A) MAIN(L) 8P 11P 6P 6P 8P 12P 3P 2P
*	CB502 CB521 CB522 CB523 CB524 CB525 CB526 CB529 CB530	VZ507300 VZ507400 Vi878600 VK025500 VQ584800 VQ585000 VQ585000 Vi879000 Vi878100 LA002110 LA002110	P.C.B. P.C.B. CN.BS.PIN CN.BS.PIN CN.BS.PIN CN.BS.PIN CN.BS.PIN CN.BS.PIN CN.BS.PIN CN.BS.PIN TERM.WRAP	MAIN(A) MAIN(L) 8P 11P 6P 6P 8P 12P 3P 2P
*	CB502 CB521 CB522 CB523 CB524 CB525 CB526 CB529 CB530 CB531	VZ507300 VZ507400 Vi878600 VK025500 VQ584800 VQ585000 VQ585000 Vi879000 Vi878100 LA002110 LA002110 LA002110	P.C.B. P.C.B. CN.BS.PIN CN.BS.PIN CN.BS.PIN CN.BS.PIN CN.BS.PIN CN.BS.PIN CN.BS.PIN CN.BS.PIN TERM.WRAP TERM.WRAP	MAIN(A) MAIN(L) 8P 11P 6P 6P 8P 12P 3P 2P 2P
*	CB502 CB521 CB522 CB523 CB524 CB525 CB526 CB529 CB530 CB531 CB532	VZ507300 VZ507400 Vi878600 VK025500 VQ584800 VQ585000 VQ585000 Vi879000 Vi878100 LA002110 LA002110 LA002110 LA002320	P.C.B. P.C.B. CN.BS.PIN CN.BS.PIN CN.BS.PIN CN.BS.PIN CN.BS.PIN CN.BS.PIN CN.BS.PIN TERM.WRAP TERM.WRAP TERM.WRAP	MAIN(A) MAIN(L) 8P 11P 6P 6P 8P 12P 3P 2P 2P 2P 3P
*	CB502 CB521 CB522 CB523 CB524 CB525 CB526 CB529 CB530 CB531 CB532 CB550	VZ507300 VZ507400 VI878600 VK025500 VQ584800 VQ585000 VQ585000 VI879000 VI878100 LA002110 LA002110 LA002110 LA002320 VI878200	P.C.B. P.C.B. CN.BS.PIN CN.BS.PIN CN.BS.PIN CN.BS.PIN CN.BS.PIN CN.BS.PIN CN.BS.PIN TERM.WRAP TERM.WRAP TERM.WRAP TERM.WRAP CN.BS.PIN	MAIN(A) MAIN(L)  8P 11P 6P 6P 8P 12P 3P 2P 2P 2P 3P 4P
*	CB502 CB521 CB522 CB523 CB524 CB525 CB526 CB529 CB530 CB531 CB532 CB550 CB551	VZ507300 VZ507400 VI878600 VK025500 VQ584800 VQ585000 VQ585000 VI879000 VI878100 LA002110 LA002110 LA002110 LA002320 VI878200 VD004500	P.C.B. P.C.B. CN.BS.PIN CN.BS.PIN CN.BS.PIN CN.BS.PIN CN.BS.PIN CN.BS.PIN CN.BS.PIN TERM.WRAP TERM.WRAP TERM.WRAP TERM.WRAP TERM.WRAP CN.BS.PIN CN.BS.PIN CN.BS.PIN TERM.WRAP	MAIN(A) MAIN(L) 8P 11P 6P 6P 8P 12P 3P 2P 2P 2P 4P 2P
*	CB502 CB521 CB522 CB523 CB524 CB525 CB526 CB529 CB530 CB531 CB532 CB550 CB551 CB551	VZ507300 VZ507400 VI878600 VK025500 VQ584800 VQ584800 VQ585000 VI879000 VI878100 LA002110 LA002110 LA002110 LA002320 VI878200 VD004500 VD004900	P.C.B. P.C.B. CN.BS.PIN CN.BS.PIN CN.BS.PIN CN.BS.PIN CN.BS.PIN CN.BS.PIN CN.BS.PIN TERM.WRAP TERM.WRAP TERM.WRAP TERM.WRAP TERM.WRAP CN.BS.PIN CN.BS.PIN CN.BS.PIN CN.BS.PIN CN.BS.PIN	MAIN(A) MAIN(L) 8P 11P 6P 6P 8P 12P 3P 2P 2P 2P 2P 2P 2P 4P 2P 6P
*	CB502 CB521 CB522 CB523 CB524 CB525 CB526 CB529 CB530 CB531 CB532 CB550 CB551 CB552 CB552	VZ507300 VZ507400 VI878600 VK025500 VQ584800 VQ585000 VQ585000 VI879000 VI878100 LA002110 LA002110 LA002320 VI878200 VD004500 VD004900 VF728300	P.C.B. P.C.B. CN.BS.PIN CN.BS.PIN CN.BS.PIN CN.BS.PIN CN.BS.PIN CN.BS.PIN CN.BS.PIN TERM.WRAP	MAIN(A) MAIN(L) 8P 11P 6P 6P 8P 12P 3P 2P 2P 2P 2P 4P 2P 6P 6P
*	CB502 CB521 CB522 CB523 CB524 CB525 CB526 CB529 CB530 CB531 CB532 CB550 CB551 CB552 CB701 CB702	VZ507300 VZ507400 VI878600 VK025500 VQ584800 VQ585000 VQ585000 VI879000 VI878100 LA002110 LA002110 LA002320 VI878200 VD004500 VD004500 VF728300 VK024900	P.C.B. P.C.B. CN.BS.PIN CN.BS.PIN CN.BS.PIN CN.BS.PIN CN.BS.PIN CN.BS.PIN CN.BS.PIN CN.BS.PIN TERM.WRAP TERM.WRAP TERM.WRAP TERM.WRAP TERM.WRAP TERM.WRAP CN.BS.PIN CN.BS.PIN CN.BS.PIN CN.BS.PIN CN.BS.PIN CN.BS.PIN CN.BS.PIN	MAIN(A) MAIN(L) 8P 11P 6P 6P 8P 12P 3P 2P 2P 2P 2P 4P 2P 6P 6P 6P 6P 6P 6P
*	CB502 CB521 CB522 CB523 CB524 CB525 CB526 CB529 CB530 CB531 CB532 CB550 CB551 CB552 CB701 CB702 CB703	VZ507300 VZ507400 VI878600 VK025500 VQ584800 VQ584800 VQ585000 VI879000 VI879000 VI878100 LA002110 LA002110 LA002110 LA002320 VI878200 VD004500 VD004900 VF728300 VK024900 Vi878300	P.C.B. P.C.B. CN.BS.PIN CN.BS.PIN CN.BS.PIN CN.BS.PIN CN.BS.PIN CN.BS.PIN CN.BS.PIN CN.BS.PIN TERM.WRAP TERM.WRAP TERM.WRAP TERM.WRAP TERM.WRAP TERM.WRAP CN.BS.PIN CN.BS.PIN CN.BS.PIN CN.BS.PIN CN.BS.PIN CN.BS.PIN CN.BS.PIN	MAIN(A) MAIN(L) 8P 11P 6P 6P 8P 12P 3P 2P 2P 2P 2P 2P 6P 6P 6P 6P 6P 5P
*	CB502 CB521 CB522 CB523 CB524 CB525 CB526 CB529 CB530 CB531 CB532 CB550 CB551 CB552 CB701 CB702 CB703 CB704	VZ507300 VZ507400 VI878600 VK025500 VQ584800 VQ584800 VQ585000 VG585000 Vi879000 Vi878100 LA002110 LA002110 LA002110 LA002320 Vi878200 VD004500 VD004900 VF728300 VK024900 Vi878300 Vi878800	P.C.B. P.C.B. CN.BS.PIN CN.BS.PIN CN.BS.PIN CN.BS.PIN CN.BS.PIN CN.BS.PIN CN.BS.PIN CN.BS.PIN TERM.WRAP TERM.WRAP TERM.WRAP TERM.WRAP TERM.WRAP TERM.WRAP CN.BS.PIN	MAIN(A) MAIN(L) 8P 11P 6P 6P 8P 12P 3P 2P 2P 2P 2P 6P 6P 6P 6P 6P 5P 10P
*	CB502 CB521 CB522 CB523 CB524 CB525 CB526 CB529 CB530 CB531 CB532 CB550 CB551 CB552 CB701 CB702 CB703 CB704 CB705	VZ507300 VZ507400 VI878600 VK025500 VQ584800 VQ584800 VQ585000 VI879000 VI878100 LA002110 LA002110 LA002110 LA002320 VI878200 VD004500 VD004900 VF728300 VK024900 Vi878800 VK024800 VK024800	P.C.B. P.C.B. CN.BS.PIN CN.BS.PIN CN.BS.PIN CN.BS.PIN CN.BS.PIN CN.BS.PIN CN.BS.PIN CN.BS.PIN TERM.WRAP TERM.WRAP TERM.WRAP TERM.WRAP TERM.WRAP CN.BS.PIN	MAIN(A) MAIN(L) 8P 11P 6P 6P 8P 12P 3P 2P 2P 2P 2P 6P 6P 6P 6P 5P 10P 4P
*	CB502 CB521 CB522 CB523 CB524 CB525 CB526 CB529 CB530 CB531 CB532 CB551 CB552 CB701 CB702 CB703 CB704 CB705 CB708	VZ507300 VZ507400 VI878600 VK025500 VQ584800 VQ584800 VQ585000 VI879000 VI878100 LA002110 LA002110 LA002110 LA002320 VI878200 VD004500 VD004500 VF728300 VK024900 VI878300 VK024900 VK024800 VK024800 VK024800	P.C.B. P.C.B. CN.BS.PIN CN.BS.PIN CN.BS.PIN CN.BS.PIN CN.BS.PIN CN.BS.PIN CN.BS.PIN CN.BS.PIN TERM.WRAP TERM.WRAP TERM.WRAP TERM.WRAP TERM.WRAP CN.BS.PIN	MAIN(A) MAIN(L) 8P 11P 6P 6P 8P 12P 3P 2P 2P 2P 2P 5P 6P 6P 6P 5P 5P 10P 4P 4P
*	CB502 CB521 CB522 CB523 CB524 CB525 CB526 CB529 CB530 CB531 CB532 CB550 CB551 CB552 CB701 CB702 CB703 CB704 CB705 CB708 CB709	VZ507300 VZ507400 VI878600 VK025500 VQ584800 VQ584800 VQ585000 VI879000 VI878100 LA002110 LA002110 LA002110 LA002320 VI878200 VD004500 VD004500 VF728300 VK024900 VI878800 VK024800 VK024800 VK024800 VK024800 VK024800 VK024800 VK024800 VK024800 VK024800 VK024800	P.C.B. P.C.B. CN.BS.PIN CN.BS.PIN CN.BS.PIN CN.BS.PIN CN.BS.PIN CN.BS.PIN CN.BS.PIN CN.BS.PIN TERM.WRAP TERM.WRAP TERM.WRAP TERM.WRAP TERM.WRAP TERM.WRAP CN.BS.PIN	MAIN(A) MAIN(L) 8P 11P 6P 6P 8P 12P 3P 2P 2P 2P 4P 2P 6P 6P 6P 5P 5P 10P 4P 4P 10P
*	CB502 CB521 CB522 CB523 CB524 CB525 CB526 CB529 CB530 CB531 CB532 CB551 CB552 CB701 CB702 CB703 CB704 CB705 CB708	VZ507300 VZ507400 VI878600 VK025500 VQ584800 VQ584800 VQ585000 VI879000 VI878100 LA002110 LA002110 LA002110 LA002320 VI878200 VD004500 VD004500 VF728300 VK024900 VI878300 VK024900 VK024800 VK024800 VK024800	P.C.B. P.C.B. CN.BS.PIN CN.BS.PIN CN.BS.PIN CN.BS.PIN CN.BS.PIN CN.BS.PIN CN.BS.PIN CN.BS.PIN TERM.WRAP TERM.WRAP TERM.WRAP TERM.WRAP TERM.WRAP CN.BS.PIN	MAIN(A) MAIN(L) 8P 11P 6P 6P 8P 12P 3P 2P 2P 2P 2P 5P 6P 6P 6P 5P 5P 10P 4P 4P

Schm	PART NO.	D	escription	
Ref.			•	
CB712	Vi878400	CN.BS.PIN	6P	
CB750	VD004500	CN.BS.PIN	2P	
CB751	VD004600	CN.BS.PIN	3P	E01/
C501	UM416470	C.EL	4.7uF	50V
C503	UM417100	C.EL	10uF	50V
C504	UM417100	C.EL	10uF	50V
C505	VF760000	C.EL	100uF	10V
C506	VK399200	C.MYLAR.ML	0.39uF	50V
C507	UM416470	C.EL	4.7uF	50V
C508	FU451330	C.MICA	33pF	500V(UCR)
C508	FU452220	C.MICA	220pF	500V(AL)
C509	VQ645600	C.MYLAR	100pF	50V
C510	FU451330	C.MICA	33pF	500V(UCR)
C510	FU452220	C.MICA	220pF	500V(AL)
C511	VQ645600	C.MYLAR	100pF	50V
C512	FG212100	C.CE	100pF	50V(AL)
C512	FG251330	C.CE	33pF	50V(UCRT)
C513	UM417100	C.EL	10uF	50V
C514	UA652100	C.MYLAR	100pF	50V
C515	UM417100	C.EL	10uF	50V
C516	VK399200	C.MYLAR.ML	0.39uF	50V
C517	FU451330	C.MICA	33pF	500V
C518	VJ837200	C.EL	47uF	16V
C519	UA653100	C.MYLAR	1000pF	50V
C520	FU451330	C.MICA	33pF	500V
C521	VJ837200	C.EL	47uF	16V
C522	UA653100	C.MYLAR	1000pF	50V
C523	FU451330	C.MICA	33pF	500V
C524	VJ837200	C.EL	47uF	16V
C525	UA653100	C.MYLAR	1000pF	50V
C526	VK533900	C.PP	100pF	200V
C527	UJ667470	C.EL	47uF	50V
C528	UJ667470	C.EL	47uF	50V
C529	VK533900	C.PP	100pF	200V
C530	VK347900	C.EL	470uF	63V
C531	VK533900	C.PP	100pF	200V
C532	UJ667470	C.EL	47uF	50V
C533	UJ667470	C.EL	47uF	50V
C534	VK533900	C.PP	100pF	200V
C535	VR325000	C.MYLAR	100pF	100V
C536	UJ667470	C.EL	47uF	50V
C537	UJ667470	C.EL	47uF	50V
C538	VR325000	C.MYLAR	100pF	100V
C539	VJ836900	C.EL	10uF	16V
C540	VJ839200	C.EL	2.2uF	50V
C541	VJ839100	C.EL	1uF	50V
C542	UA654680	C.MYLAR	0.068uF	50V
C543	UA654680	C.MYLAR	0.068uF	50V
C544	UA654680	C.MYLAR	0.068uF	50V
C545	UA654100	C.MYLAR	0.01uF	50V(AL)
C546	UA654220	C.MYLAR	0.022uF	50V(AL)
C547	UA654220	C.MYLAR	0.022uF	50V(AL)
C548	UA654220	C.MYLAR	0.022uF	50V(AL)
* New F	-arts			

<sup>\*</sup> New Parts

# MAIN P.C.B.

	Schm Ref.	PART NO.	De	escription			Schm Ref.	PART NO.	De	escription	
	C549	UA654220	C.MYLAR	0.022uF	50V(AL)		C746	VS745400	C.POL.MTL	0.1uF	100V
	C550	UA654100	C.MYLAR	0.01uF	50V(AL)	A	C747	UJ749470	C.EL	4700uF	25V
	C551	UA654100	C.MYLAR	0.01uF	50V(AL)		C748	VF466900	C.CE.TUBLR	470pF	50V
<u>^</u> *	C552	VZ500600	C.EL		63V		C749	VF466900	C.CE.TUBLR	470pF	50V
	C553	VZ500600	C.EL	12000uF			C750	VF466900	C.CE.TUBLR	470pF	50V
ا ٠	C554	UA654100	C.MYLAR	0.01uF	50V(AL)		C751	VF466900	C.CE.TUBLR	470pF	50V
	C555	UA654100	C.MYLAR	0.01uF	50V ´		C752	VF466900	C.CE.TUBLR	470pF	50V
	C556	VS745400	C.POL.MTL	0.1uF	100V		C753	VF466900	C.CE.TUBLR	470pF	50V
	C557	VS745400	C.POL.MTL	0.1uF	100V		C754	UA654220	C.MYLAR	0.022uF	50V(AL)
	C558	VH053100	C.CE.TUBLR	0.1uF	50V		C755	UA654100	C.MYLAR	0.01uF	50V(AL)
	C559	UJ167330	C.EL	33uF	50V		C756	UA654100	C.MYLAR	0.01uF	50V(AL)
	C701	UA652100	C.MYLAR	100pF	50V		C757	VH053100	C.CE.TUBLR	0.1uF	50V
	C702	UM416470	C.EL	4.7uF	50V		C758	UA654220	C.MYLAR	0.022uF	50V(AL)
	C703	UA652470	C.MYLAR	470pF	50V		C759	UA654220	C.MYLAR	0.022uF	50V(AL)
	C704	VJ837200	C.EL	47uF	16V		D501	VM976500	DIODE.ZENR	HZS302T	D 30V
	C705	UA652470	C.MYLAR	470pF	50V		D502	VD631600	DIODE		76,HSS104
	C706	UM416470		4.7uF	50V		D503	VM974500	DIODE.ZENR	HZS6C2T	
	C707	UA652100	C.MYLAR	100pF	50V		D504	VD631600	DIODE		76,HSS104
	C708	VR516400	C.CE	15p	500V		D505	VM974400	DIODE.ZENR	HZS6B2T	D 6.0V
	C709	VJ837200	C.EL	47uF	16V		D506	VN008700	DIODE	1SS270A	
	C710	UA653100	C.MYLAR	1000pF	50V		D507	VN008700	DIODE	1SS270A	
	C711	VH053100	C.CE.TUBLR	0.1uF	50V		D508	VN008700	DIODE	1SS270A	
	C712	UH178100	C.EL	100uF	63V	^	D509	VD631600	DIODE		76,HSS104
	C713	UA653100	C.MYLAR	1000pF	50V	<u> </u>	D510	VN011400	DIODE.BRG	D5SB20	5A 200V
	C714	VJ837200	C.EL	47uF	16V		D511	VD631600	DIODE		76,HSS104
	C715	VR516400	C.CE	15p	500V		D512	VD631600	DIODE		76,HSS104
	C716	VR325000	C.MYLAR	100pF	100V		D513	VM975700	DIODE.ZENR	HZS12C2	
	C717	UJ667470	C.EL	47uF	50V		D701	VM975700	DIODE.ZENR	HZS12C2	
	C718	UJ667470	C.EL	47uF	50V		D702	VN008700	DIODE	1SS270A	
	C719	VR325000	C.MYLAR	100pF	100V		D703	VN008700	DIODE	1SS270A	
	C720	UH178100	C.EL	100uF	63V		D705	VM976300	DIODE.ZENR	HZS242T	
	C721	VR325000	C.MYLAR	100pF	100V	<b>A</b>	D706	VD631600	DIODE		76,HSS104
	C722	UJ667470	C.EL	47uF	50V	<u>^</u>	D707	VU264100	DIODE	1SR139-4	
·	C723	UJ667470	C.EL	47uF	50V	<u>^</u>	D708	VU264100	DIODE	1SR139-4	
	C724	VR325000	C.MYLAR	100pF	100V	<u>^</u>	D709	VR253700	DIODE.BRG		1.0A 200V
	C725	UA654680		0.068uF		<u> </u>	D710	VR253700	DIODE.BRG		1.0A 200V
•	C726	UA654680	C.MYLAR	0.068uF	50V	À	D711	VD631600	i		76,HSS104
	C727	Ui377470	C.EL	47uF	63V 63V	$\stackrel{\frown}{\mathbb{A}}$	IC701 IC702	XJ608A00 XJ608A00	IC IC	NJM7812 NJM7812	
	C728 C729	Ui377470 UJ667470	C.EL C.EL	47uF 47uF	50V	Z.: \( \)	JK501	VY687200	JACK.PHONE		2-030 NUT
	C730	VJ839000	C.EL	0.47uF	50V 50V		L501	VR906600	COIL	0.95uH	2-030 NOT
	C732	VH053100	C.CE.TUBLR	0.47 uF	50V		L502	VR906600	COIL	0.95uH	
	C735	UJ667470	C.EL	47uF	50V		L701	VP575600	COIL	1.5uH	
	C736	VJ839000	C.EL	0.47uF	50V		L701	VP575600	COIL	1.5uH	
	C737	UJ638470	C.EL	470uF	16V		L702	VP575600	COIL	1.5uH	
	C738	UM417100		10uF	50V		PJ701	VR245000	JACK.PIN	6P	•
	C739	UJ768470	C.EL	470uF	50V 50V		Q502	VK432900	TR	2SD1915I	FS.T
	C740	VS745400	l l	0.1uF	100V		Q502	VK432900	TR	2SD1915I	
	C741	VS745400	l l	0.1uF	100V		Q505	VK432900	TR	2SD1915I	
	C742	VS745400		0.1uF	100V	,	Q506	iA101521	TR	2SA1015	
<u>^</u> *	C743	UR749680		6800uF	25V		Q507	VP883000	TR	2SA893A	
<u>                                   </u>	C744	VS745400		0.1uF	100V		Q508	VP883000	TR	2SA893A	
$\triangle$	C745	UJ649220	C.EL	2200uF	25V		Q509	VP883000	TR	2SA893A	
	* New F		L		·····	1	* New		···		·

## MAIN P.C.B.

CS10		Schm Ref.	PART NO.	Description			Schm Ref.	PART NO.	D	escription	
Call   VP883000   TR			iC224030	TR	2SC2240 GR BI			VK432900	TR	2SD1915	FST
C612								l .			
GS13								l I			
Δh         Q514         IC174020         TR         2SC1740S R.S         RS54         Hu316560         RMTLOXD         5.6KQ         IW           Δh         Q516         IC174020         TR         2SC2229 Q,Y         Δ         R557         HV455820         R.CAR.FP         2.7KQ         1/4W           Δ         Q517         VR325600         TR         2SC2229 Q,Y         Δ         R559         VR189000         R.FUS         1/4W           Δ         Q519         VR325600         TR         2SC2229 Q,Y         A R559         VR189000         R.FUS         1/4W           Δ         Q519         VR325600         TR         2SC3229 Q,Y         A R559         VR189000         R.FUS         1/4W           Δ         Q521         IA033320         TR         2SA3358         A R566         H.1314100         R.MTLOXD         5.6KQ         IW           Δ         Q5221         IA033360         TR         2SA1558         A R566         VK189000         R.FUS         IKCA         1/4W           Δ         Q522A         IK603580         TR         2SA1558         A R566         VK189000         R.FUS         IKCQ         I/4W           Δ         Q527C								l I			
Δ         Ω615 (D174020)         TR 2560740S RS         Δ         R555 (RASR FP)         2.7KΩ (14W)         1/4W           Δ         Q616 (D174020)         TR 25C1740S RS         Δ         R555 (RASF FP)         R45820 (RASR FP)         2.7KΩ (14W)         1/4W           Δ         Q616 (D174020)         TR 25C1740S RS         Δ         R558 (RASF FP)         R458470 (RASR FP)         R458470 (RASR FP)         R470 (14W)         R40 (14W)         R40 (14W)         R559 (RASR FP)         R458470 (RASR FP)         R470 (14W)         R40 (14W)         R40 (14W)         R40 (14W)         R559 (RASR FP)         R458470 (RASR FP)         R470 (14W)         R40 (14W)         R40 (14W)         R569 (RASR FP)         R40 (RASR FP)         R470 (14W)         R40 (14W)         R569 (RASR FP)         R40 (RASR FP)         R470 (RASR FP)											
Δ         Q517         VR325600         TR         2SC2229 Q,Y         A         R569         VK189000         R.FUS         1/4W         1/4W           Δ         Q519         VR325600         TR         2SC2229 Q,Y         A         R569         HV347470         RCAR,FP         47Ω         1/4W           Δ         Q521         VR932700         TR         2SC3229 Q,Y         R560         H.1316500         RMTL,OXD         5.6KΩ         1W           Δ         Q522         1609380         TR         2SA393S Q,R         R565         H.1316500         RMTL,OXD         5.6KΩ         1W           Δ         Q522         1609380         TR         2SA1358         A         R563         HV456270         R.CAR,FP         2.7KΩ         1/4W           Δ         Φ5220         1608500         TR         2SA1358         A         R566         HV4546270         R.CAR,FP         2.7KΩ         1/4W           Δ         Q5220         1608500         TR         2SA1358         A         R566         HV4546270         R.CAR,FP         47Ω         1/4W           Δ         Q5220         1608500         TR         2SC34221         A         R569         HV34470	<u></u>					<b>^</b>		1			
Δ         Q517         VR325600         TR         2SC2229 Q,Y         A         R569         VK189000         R.FUS         1/4W         1/4W           Δ         Q519         VR325600         TR         2SC2229 Q,Y         A         R569         HV347470         RCAR,FP         47Ω         1/4W           Δ         Q521         VR932700         TR         2SC3229 Q,Y         R560         H.1316500         RMTL,OXD         5.6KΩ         1W           Δ         Q522         1609380         TR         2SA393S Q,R         R565         H.1316500         RMTL,OXD         5.6KΩ         1W           Δ         Q522         1609380         TR         2SA1358         A         R563         HV456270         R.CAR,FP         2.7KΩ         1/4W           Δ         Φ5220         1608500         TR         2SA1358         A         R566         HV4546270         R.CAR,FP         2.7KΩ         1/4W           Δ         Q5220         1608500         TR         2SA1358         A         R566         HV4546270         R.CAR,FP         47Ω         1/4W           Δ         Q5220         1608500         TR         2SC34221         A         R569         HV34470	$\overline{\wedge}$										
Δ         Q518         C174020         TR         2SC1740S R.S         Δ         R559         HV454470         RCAR.FP         47Ω         1/4W           Δ         Q519         VP872700         TR         2SC2229 O.Y         R560         H.314100         RMTLOXD         5.6KΩ         1W           Δ         Q520         VP872700         TR         2SC2486 S.T         R561         H.316560         RMTLOXD         5.6KΩ         1W           Δ         Q522         16093580         TR         2SA1356         Λ         R565         HV456270         R.CAR.FP         2.7KΩ         1/4W           Δ         Q522         16693580         TR         2SA1356         Λ         R565         W1456820         R.CAR.FP         820         1/4W           Δ         Q5226         16693580         TR         2SA1962 R.O         Λ         R566         W1456270         R.CAR.FP         47Ω         1/4W           Δ         Q527A         16694690         TR         2SA1952 R.O         Λ         R567         HV455270         R.CAR.FP         47Ω         1/4W           Δ         Q530C         16693590         TR         2SA1952 R.O         Λ         R572         HV456270 <td><math>\overline{\wedge}</math></td> <td></td> <td></td> <td></td> <td></td> <td></td> <td>1</td> <td></td> <td></td> <td></td> <td></td>	$\overline{\wedge}$						1				
Δ         Q559         VR325800         TR         28C2222 0 Y         R         B560         HL314100         RMTLOXD         D0         1W           Q521         IA093320         TR         2SA833S Q.R         A         R561         HL316560         RMTLOXD         5.6KΩ         1W           Δ         Q522         IX605580         TR         2SA1358         A         R562         HL316560         RMTLOXD         5.6KΩ         1W           Δ         Φ         C622         IX605580         TR         2SA1358         A         R565         HK56520         RCAR.FP         2KG         1/4W           Δ         Φ         C6230         IX636500         TR         2SA1358         A         R567         HK164520         RCAR.FP         2KG         1/4W           Δ         Q5260         IX605580         TR         2SC3421         A         R567         HV456270         RCAR.FP         2TKQ         1/4W           Δ         Q5270         IX636500         TR         2SC3421         A         R570         HV456270         RCAR.FP         2TKQ         1/4W           Δ         Q534         IX693500         TR         2SC3421         A	$\overline{\wedge}$						1	1			
Q520	$\overline{\Lambda}$						1				ľ
OS21							1				
Δ   0522   X600580   TR   2SA1388   Δ   R663   HV456270   R.CAR.FP   820Ω   1/4W   Δ # Q5230   X636490   TR   2SA1386   Δ   R666   HV456270   R.CAR.FP   820Ω   1/4W   Δ # Q5230   X636490   TR   2SC5242   R.O   Δ   R666   HV454470   R.CAR.FP   47Ω   1/4W   Δ # Q5270   X636500   TR   2SC3421   R.686   HV456270   R.CAR.FP   47Ω   1/4W   Δ # Q5270   X636500   TR   2SC3421   R.686   HV365270   R.CAR.FP   47Ω   1/4W   Δ # Q5270   X636500   TR   2SC3421   R.686   HV365270   R.CAR.FP   47Ω   1/4W   Δ # Q5270   X636500   TR   2SC3421   R.686   HV365270   R.CAR.FP   47Ω   1/4W   Δ # Q5300   X603580   TR   2SA1386   Δ   R673   HV456270   R.CAR.FP   820Ω   1/4W   Δ # Q5310   X603580   TR   2SA1386   Δ   R673   HV4563470   R.CAR.FP   47Ω   1/4W   Δ # Q5310   X603580   TR   2SC3421   Δ   R674   HV453470   R.CAR.FP   47Ω   1/4W   Δ # Q5310   X603580   TR   2SC36242 R.O   Δ   R686   HV453470   R.CAR.FP   47Ω   1/4W   Δ # Q5310   X603580   TR   2SC36242 R.O   Δ   R686   HV453470   R.CAR.FP   47Ω   1/4W   Δ Q5310   X603580   TR   2SC3624 R.O   Δ   R686   HV453470   R.CAR.FP   47Ω   1/4W   Δ Q5310   X603580   TR   2SC3690 R.B.   Δ   R686   HV453470   R.CAR.FP   47Ω   1/4W   Δ Q5310   X603590   TR   2SC3690 R.B.   Δ   R686   HV453470   R.CAR.FP   47Ω   1/4W   Δ Q5310   X603590   TR   2SC1890A D.E   Δ   R686   HV453470   R.CAR.FP   47Ω   1/4W   Δ Q5310   X603590   TR   2SC1890A D.E   Δ   R686   HV453470   R.CAR.FP   47Ω   1/4W   Δ Q5310   X603590   TR   2SC1890A D.E   Δ   R686   HV453470   R.CAR.FP   47Ω   1/4W   Δ Q5310   X603590   TR   2SC1890A D.E   Δ   R686   HV453470   R.CAR.FP   47Ω   1/4W   Δ Q5310   X603590   TR   2SC1890A D.E   R686   HV453470   R.CAR.FP   47Ω   1/4W   Δ Q5310   X603590   TR   2SC1890A D.E   R690   HL314100   R.MTL.OXD   1/4W   Δ Q5310   X603590   TR   2SC1490   TR   2SC1490   R6890   R689   HV453470   R.CAR.FP   47Ω   1/4W   Δ Q7010   X603590   TR   2SC240   R.B.   R681   HV454470   R.CAR.FP   47Ω   1/4W   Δ Q7010   X603590   TR   2SC240   R.B.   R681   HV454470   R.CAR.FP   47Ω   1/4W   Δ Q7010   X6035					•		1	1			1
Δh         #         G6222         IX603580         TR         2SA1362 RO         Δh         R565         HV456820         R.CAR.FP         8200         1/4W           Δh         #         G6230         IX636690         TR         2SA1362 RO         Δh         R566         VK189000         R.FUS         IXΩ         1/4W           Δh         G0226 IX603580         TR         2SC3242 RO         Δh         R667         HV456470         R.CAR.FP         470         1/4W           Δh         G0226 IX603590         TR         2SC3421         A         R669         HU316560         R.MTL.OXD         5.6KΩ         1W           Δh         G027A         IX636490         TR         2SC3421         Δh         R670         HV456270         R.CAR.FP         8200         1/4W           Δh         G531A         IX636580         TR         2SA1368         A         R573         HV455820         R.CAR.FP         470         1/4W           Δh         G531A         IX636580         TR         2SC13428         A         R574         HV454470         R.CAR.FP         470         1/4W           Δh         G531A         IX636580         TR         2SC13496 RS         A </td <td>Æ</td> <td></td> <td></td> <td></td> <td></td> <td><math>\wedge</math></td> <td>1</td> <td></td> <td></td> <td></td> <td>1</td>	Æ					$\wedge$	1				1
Å # 0523A   K636490 TR         28A1962 R,O         Å R666 K18900 R,FUS         1KΩ 1/4W 47Ω 1/4	<u> </u>						1	1			1
Δ # 0523C   K6935500 TR         2SC5242 R,O         Δ         R 567 HV454470 R.CAR.FP         47Ω 1/4W         1/4W D. 5.6KΩ 1W           Δ   Ω5260   K693590 TR         2SA1358 2SC3421 R.G.         R 568 HL316560 R.MTL.OXD S.6KΩ 1W         5.6KΩ 1W         1/4W           Λ # σ 0527C   K693590 TR         2SA31962 R.O         Λ R570 HV4568270 R.CAR.FP L.CAR.FP         2.7KΩ 1/4W         1/4W           Λ # σ 0527C   K693590 TR         2SC5242 R.O         Λ R570 HV4568270 R.CAR.FP         2.7KΩ 1/4W         1/4W           Λ Φ 0530A   K693580 TR         2SC3421 A. R5840 TR         2SA1958 A. R573 HV455820 R.CAR.FP         4.7Ω 1/4W         1/4W           Λ Φ 0530C   K693590 TR         2SC3421 A. R5840 TR         2SA1962 R.O         Λ R574 HV4554470 R.CAR.FP         4.7Ω 1/4W         1/4W           Λ Φ 351C   K936500 TR         2SC3421 R.O         Λ R580 HV453470 R.CAR.FP         4.7Ω 1/4W							1				1
Δ         QS26A         iK603580         TR         2SA31368         R568         HL316560         R.MTL.OXD         5.6KΩ         1W           Δ         QS26C         iK803580         TR         2SC3421         R569         HL316560         R.MTL.OXD         5.6KΩ         1W           Δ         #         QS27A         iK836490         TR         2SA1982 R.O         Λ         R572         HV455820         R.CAR.FP         2.7KΩ         1/4W           Λ         Q530A         iK603580         TR         2SA3158         Λ         R573         VK189000         R.FCB         HKQ         1/4W           Λ         Φ30C         iK603580         TR         2SA31982 R.O         Λ         R560         HV455820         R.CAR.FP         47Ω         1/4W           Λ         #         Q531C         iK603580         TR         2SC3242 R.O         Λ         R580         HV453470         R.CAR.FP         47Ω         1/4W           Λ         #	<u>*</u> #						1				1
Δ         ±         Cos22C         IX680490         TR         2SCA421         AB569         HL316560         RMTLOXD         5.6KΩ         1W           Δ         #         Cos27C         IX636490         TR         2SA1962 R,O         Δ         R670         HV4568270         R.CAR.FP         22CQ         1/4W           Δ         Cos30C         IX603580         TR         2SC3421         Δ         R672         HV4568270         R.CAR.FP         82CQ         1/4W           Δ         Cos30C         IX603580         TR         2SC3421         Δ         R673         VK189000         R.FUS         1KQ         1/4W           Δ         #         Cos31A         IX603590         TR         2SC3421 R,O         Δ         R581         VK188400         R.CAR.FP         47Ω         1/4W           Δ         # </td <td></td> <td></td> <td></td> <td></td> <td></td> <td></td> <td>1</td> <td>·</td> <td></td> <td></td> <td>1</td>							1	·			1
Å # Q527A         λ(836490)         TR         2SA1962 R,O         Å         R570         HV456270         R.CAR.FP         2.7KΩ         1/4W           Å # Q527C         λ(803500)         TR         2SC5242 R,O         Å         R572         HV455820         R.CAR.FP         2.7KΩ         1/4W           Å         Q530C         λ(803590)         TR         2SA1358         Å         R573         HV455820         R.CAR.FP         4.7Ω         1/4W           Å         Φ301         λ(803590)         TR         2SA3962 R,O         Å         R573         HV454470         R.CAR.FP         47Ω         1/4W           Å         #         4531C (X636490)         TR         2SA3962 R,O         Å         R580         HV453470         R.CAR.FP         47Ω         1/4W           Å         #         4531C (X636490)         TR         2SA970 GR,BL         Å         R583         HV453470         R.CAR.FP         4.7Ω         1/4W           Å         Q534         H083100         TR         2SC1890A D,E         Å         R584         HV453470         R.CAR.FP         4.7Ω         1/4W           Å         Q537         VP883100         TR         2SC17405 R,S         Å	$\overline{\mathbb{A}}$		i i				1	1			
Å#         Q527C         iX636500         TR         2SC5242 R,O         Å         R572         HV455820         R,CAR,FP         820Ω         1/4W           Å         Q530A         iX603580         TR         2SA3421         Å         R573         VK189000         R,FUS         1/4Ω         1/4W           Å         #         Q531A         iX636490         TR         2SA3168         Å         R580         HV453470         R,CAR,FP         4.7Ω         1/4W           Å         #         Q531A         iX636490         TR         2SA3168         Å         R580         HV453470         R,CAR,FP         4.7Ω         1/4W           Å         Q531 (3636500)         TR         2SC5242 R,O         Å         R581         VK188400         R,FUS         330Ω         1/4W           Å         Q535         VP883100         TR         2SC1890A D,E         Å         R584         HV453470         R,CAR,FP         4.7Ω         1/4W           Å         Q537         VP883100         TR         2SC1740S R,S         Å         R587         HV453470         R,CAR,FP         4.7Ω         1/4W           Q539         iC174020         TR         2SC1740S R,S         Å						$\wedge$	1				i
Λ         Q530A         iX603580         TR         2SA1358         Λ         R573         VK189000         R.FUS         1KΩ         1/4W           Λ         Φ         G5301A         iX863690         TR         2SC3421         Λ         R574         HV454470         R.CAR.FP         47Ω         1/4W           Λ         #         G531C         iX636500         TR         2SC422 R,O         Λ         R580         HV453470         R.CAR.FP         47Ω         1/4W           Δ         Q535         VR983100         TR         2SC1890A D,E         Λ         R585         HV453470         R.CAR.FP         4.7Ω         1/4W           Λ         Q536         VP883100         TR         2SC1890A D,E         Λ         R585         VK188400         R.FUS         330Ω         1/4W           Λ         Q537         VP883100         TR         2SC1740S R,S         Λ         R585         VK188400         R.FUS         330Ω         1/4W           Q538         IC174020         TR         2SC1740S R,S         Λ         R589         VK188400         R.FUS         330Ω         1/4W           Q701         VK432900         TR         2SD1915F S,T         Λ         <	<u>^</u> #						ł				
Å #         QS31A         IX636400         TR         2SA1962 R,O         Å         R580         HV453470         R.CAR.FP         4.7Ω         1/4W           Å #         QS31C         IX636500         TR         2SC5242 R,O         Å         R581         HV453470         R.CAR.FP         4.7Ω         1/4W           Å         QS34         IA097000         TR         2SA970 GR,BL         Å         R583         HV453470         R.CAR.FP         4.7Ω         1/4W           Å         QS35         VP883100         TR         2SC1890A D,E         Å         R584         HV453470         R.CAR.FP         4.7Ω         1/4W           Å         QS37         VP883100         TR         2SC1890A D,E         Å         R588         HV453470         R.CAR.FP         4.7Ω         1/4W           QS38         IC174020         TR         2SC1740S R,S         Å         R588         HV453470         R.CAR.FP         4.7Ω         1/4W           Q539         IC174020         TR         2SC1740S R,S         Å         R589         WK188400         R.FUS         330Ω         1/4W           Q701         VK432900         TR         2SD1915F S,T         Å         R590         HZ003780	$\overline{\Lambda}$				· ·		1				I
Å #         QS31A         IX636400         TR         2SA1962 R,O         Å         R580         HV453470         R.CAR.FP         4.7Ω         1/4W           Å #         QS31C         IX636500         TR         2SC5242 R,O         Å         R581         HV453470         R.CAR.FP         4.7Ω         1/4W           Å         QS34         IA097000         TR         2SA970 GR,BL         Å         R583         HV453470         R.CAR.FP         4.7Ω         1/4W           Å         QS35         VP883100         TR         2SC1890A D,E         Å         R584         HV453470         R.CAR.FP         4.7Ω         1/4W           Å         QS37         VP883100         TR         2SC1890A D,E         Å         R588         HV453470         R.CAR.FP         4.7Ω         1/4W           QS38         IC174020         TR         2SC1740S R,S         Å         R588         HV453470         R.CAR.FP         4.7Ω         1/4W           Q539         IC174020         TR         2SC1740S R,S         Å         R589         WK188400         R.FUS         330Ω         1/4W           Q701         VK432900         TR         2SD1915F S,T         Å         R590         HZ003780	$\overline{\wedge}$						1				
Δ # Q531C   X636500   TR   Q5S242 R,O   Q534   IA097000   TR   Q5A970 GR,BL   A   R583   HV453470   R.CAR.FP   4.7Ω   1/4W   A   Q535   VP883100   TR   Q5C1890A D,E   A   R583   HV453470   R.CAR.FP   4.7Ω   1/4W   A   Q536   VP883100   TR   Q5C1890A D,E   A   R585   VK188400   R.FUS   330Ω   1/4W   A   Q537   VP883100   TR   Q5C1890A D,E   A   R585   VK188400   R.FUS   330Ω   1/4W   Q539   IC174020   TR   Q5C1740S R,S   A   R588   HV453470   R.CAR.FP   4.7Ω   1/4W   Q539   IC174020   TR   Q5C1740S R,S   A   R589   HV453470   R.CAR.FP   4.7Ω   1/4W   Q539   IC174020   TR   Q5C1740S R,S   A   R589   HV453470   R.CAR.FP   4.7Ω   1/4W   Q539   IC174020   TR   Q5C1740S R,S   A   R589   HV453470   R.CAR.FP   4.7Ω   1/4W   Q539   IC174020   TR   Q5C1740S R,S   A   R589   HV453470   R.CAR.FP   4.7Ω   1/4W   Q539   IC174020   TR   Q5C1740S R,S   A   R589   HV453470   R.CAR.FP   4.7Ω   1/4W   Q702   VK432900   TR   Q5A893A D,E   R599   HL314100   R.MTL.CXD   10Ω   1W   Q704   VP883000   TR   Q5A893A D,E   R609   HL314100   R.MTL.CXD   10Ω   1W   Q704   VP883000   TR   Q5A893A D,E   R609   HL314100   R.MTL.CXD   10Ω   1W   Q706   VP883000   TR   Q5C2240 GR,BL   R613   HV454100   R.CAR.FP   10Ω   1/4W   Q708   VR325600   TR   Q5C2229 Q,Y   R615   VP944500   R.MTL.CXD   390Ω   1W   Q709   VR325600   TR   Q5C2229 Q,Y   R615   VP944500   R.MTL.CXD   390Ω   1W   Q7110   IC224030   TR   Q5C2229 Q,Y   R615   VP944500   R.WW   Q.22Ω   3W   Q7110   IC324030   TR   Q5C3229 Q,Y   R615   VP944500   R.WW   Q.22Ω   3W   Q7110   IC324030   TR   Q5C3240 GR,BL   A   R629   V7689500   R.WW   Q.22Ω   3W   Q7110   IC360560   TR   Q5C3240 GR,BL   A   R629   V7689500   R.WW   Q.22Ω   3W   Q7110   IC360560   TR   Q5C3260 Q,Y   R615   VP84500   R.WW   Q.22Ω   3W   Q7110   IC360640   TR   Q5C3260 Q,Y   R731   HL316560   R.MTL.OXD   5.6KΩ   1W   Q7156   VP883100   TR   Q5C3860 Q,P   R732   HV454470   R.CAR.FP   47Ω   1/4W   Q716   VP883100   TR   Q5C3860 Q,P   R731   HL316560   R.MTL.OXD   5.6KΩ   1W   Q716   VP883100   TR	<u>*</u> #		1				1				
Q534         iA097000         TR         2SA970 GR,BL         Λ         R583         HV453470         R.CAR.FP         4.7Ω         1/4W           Λ         Q535         VP883100         TR         2SC1890A D,E         Λ         R584         HV453470         R.CAR.FP         4.7Ω         1/4W           Λ         Q536         VP883100         TR         2SC1890A D,E         Λ         R585         VK188400         R.FUS         330Ω         1/4W           Λ         Q538         iC174020         TR         2SC1890A D,E         Λ         R588         HV453470         R.CAR.FP         4.7Ω         1/4W           Q538         iC174020         TR         2SC1740S R,S         Λ         R588         HV453470         R.CAR.FP         4.7Ω         1/4W           Q539         iC174020         TR         2SC1740S R,S         Λ         R588         HV453470         R.CAR.FP         4.7Ω         1/4W           Q701         VK432900         TR         2SD1915F S,T         Λ         R590         HZ003780         R.MTL.PLAT         0.22Ω+0.22 bW           Λ         Q702         VK432900         TR         2SA893A D,E         R591         H2453470         R.CAR.FP         4.7Ω	<u>*</u> #		I				1				
Δ         Q535         VP883100         TR         2SC1890A D,E         Δ         R584         HV453470         R.CAR.FP         4.7Ω         1/4W           Δ         Q536         VP883100         TR         2SC1890A D,E         Δ         R585         VK188400         R.CAR.FP         4.7Ω         1/4W           Δ         Q537         VP883100         TR         2SC1740S R,S         Δ         R588         HV453470         R.CAR.FP         4.7Ω         1/4W           Q539         iC174020         TR         2SC1740S R,S         Δ         R589         VK188400         R.FUS         330Ω         1/4W           Q701         VK432900         TR         2SD1915F S,T         Δ         R599         HZ003780         R.MTL.PLAT         0.22Ω+0.22 5W           Δ         Q703         VP883000         TR         2SA893A D,E         R598         HL314100         R.MTL.OXD         10Ω         1W           Δ         Q705         VP883000         TR         2SA893A D,E         R603         HL314100         R.MTL.OXD         10Ω         1W           Δ         Q706         VP883000         TR         2SA893A D,E         R601         HV454100         R.MTL.OXD         10Ω			I				1				I
Λ         Q536         VP883100         TR         2SC1890A D,E         Λ         R585         VK188400         R.FUS         330Ω         1/4W           Λ         Q537         VP883100         TR         2SC1890A D,E         Λ         R588         HV453470         R.CAR.FP         4.7Ω         1/4W           Q539         iC174020         TR         2SC1740S R,S         Λ         R588         HV453470         R.CAR.FP         4.7Ω         1/4W           Q701         VK432900         TR         2SD1915F S,T         Λ         R590         HZ003780         R.MTL.PLAT         0.22Ω+0.22 5W           Q702         VK432900         TR         2SA893A D,E         R590         HZ003780         R.MTL.PLAT         0.22Ω+0.22 5W           Q704         VP883000         TR         2SA893A D,E         R591         HV453470         R.CAR.FP         4.7Ω         1/4W           Δ         Q705         VP883000         TR         2SA893A D,E         R609         HL314100         R.MTL.OXD         10Ω         1W           Δ         Q706         VP883000         TR         2SC3893A D,E         R611         HV454100         R.CAR.FP         10Ω         1/4W           Δ         Q	Æ		I				1				I
Δ         Q537         VP883100         TR         2SC1890A D,E         Δ         R587         HV453470         R.CAR.FP         4.7Ω         1/4W           Q538         iC174020         TR         2SC1740S R,S         Δ         R588         HV453470         R.CAR.FP         4.7Ω         1/4W           Q539         iC174020         TR         2SC1740S R,S         Δ         R589         VK188400         R.FUS         330Ω         1/4W           Q701         VK432900         TR         2SD1915F S,T         Δ         R591         HV453470         R.CAR.FP         4.7Ω         1/4W           Δ         Q703         VP883000         TR         2SA893A D,E         R598         HL314100         R.MTL.DAT         0.22Ω+0.22         5W           Δ         Q704         VP883000         TR         2SA893A D,E         R603         HL314100         R.MTL.OXD         10Ω         1W           Δ         Q705         VP883000         TR         2SA893A D,E         R619         H613         HV454100         R.CAR.FP         10Ω         1/4W           Δ         Q707         iC224030         TR         2SC2229 O,Y         R613         HV454100         R.CAR.FP         10Ω	$\triangle$		I				11	1			
Q538   iC174020   TR   2SC1740S R,S   Λ   R588   HV453470   R.CAR.FP   4.7Ω   1/4W   R589   VK188400   R.FUS   330Ω   1/4W   R.FUS   330Ω   1/4W   R.FUS   R589   VK188400   R.FUS   R589   VK188400   R.FUS   R.FUS   R589   R.MTL.PLAT   0.22Ω+0.22 5W   R.FUS   R589   HV453470   R.CAR.FP   4.7Ω   1/4W   R.FUS   R.FUS   R589   HV453470   R.CAR.FP   4.7Ω   1/4W   R.FUS   R590   HV453470   R.CAR.FP   4.7Ω   1/4W   R.FUS   R590   HV453470   R.CAR.FP   R.FUS   R	$\triangle$		I				T .	I			- 1
Q539   iC174020   TR					· ·		1	I			
Q701         VK432900         TR         2SD1915F S,T         Λ         R590         HZ003780         R.MTL.PLAT         0.22Ω+0.22 5W           Λ         Q702         VK432900         TR         2SD1915F S,T         Λ         R591         HV453470         R.CAR.FP         4.7Ω         1/4W           Λ         Q703         VP883000         TR         2SA893A D,E         R603         HL314100         R.MTL.OXD         10Ω         1W           Λ         Q705         VP883000         TR         2SA893A D,E         R609         HL314100         R.MTL.OXD         10Ω         1W           Λ         Q706         VP883000         TR         2SA893A D,E         R609         HL314100         R.MTL.OXD         10Ω         1W           Λ         Q706         VP883000         TR         2SA893A D,E         R611         HV454100         R.CAR.FP         10Ω         1/4W           Λ         Q707         iC224030         TR         2SC2229 O,Y         R611         HV454100         R.CAR.FP         10Ω         1/4W           Λ         Q709         VR325600         TR         2SC2229 O,Y         R615         VP944500         R.MTL.OXD         390Ω         1W					· ·		l .	I	1		
Q702         VK432900         TR         2SD1915F S,T         Λ         R591         HV453470         R.CAR.FP         4.7Ω         1/4W           Λ         Q703         VP883000         TR         2SA893A D,E         R598         HL314100         R.MTL.OXD         10Ω         1W           Λ         Q705         VP883000         TR         2SA893A D,E         R603         HL314100         R.MTL.OXD         10Ω         1W           Λ         Q706         VP883000         TR         2SA893A D,E         R609         HL314100         R.MTL.OXD         10Ω         1W           Λ         Q706         VP883000         TR         2SA893A D,E         R609         HL314100         R.MTL.OXD         10Ω         1W           Λ         Q707         IC224030         TR         2SC2229 O,Y         R611         HV454100         R.CAR.FP         10Ω         1/4W           Λ         Q709         VR325600         TR         2SC2229 O,Y         R615         VP944500         R.MTL.OXD         390Ω         1W           Λ         Q7110         iC224030         TR         2SC32240 GR,BL         Λ         R628         VY689500         R.WW         0.22Ω         3W	ĺ						1				
Δ         Q703         VP883000         TR         2SA893A D.E         R598         HL314100         R.MTL.OXD         10Ω         1W           Δ         Q704         VP883000         TR         2SA893A D.E         R603         HL314100         R.MTL.OXD         10Ω         1W           Δ         Q705         VP883000         TR         2SA893A D.E         R609         HL314100         R.MTL.OXD         10Ω         1W           Δ         Q706         VP883000         TR         2SA893A D.E         R609         HL314100         R.MTL.OXD         10Ω         1/W           Δ         Q707         IC224030         TR         2SA893A D.E         R611         HV454100         R.CAR.FP         10Ω         1/4W           Δ         Q707         IC224030         TR         2SC2229 O,Y         R614         VP944500         R.MTL.OXD         390Ω         1W           Δ         Q709         VR325600         TR         2SC2229 O,Y         R615         VP944500         R.MTL.OXD         390Ω         1W           Δ         Q710         IC224030         TR         2SC32240 GR,BL         Λ         R628         VY689500         R.WW         0.22Ω         3W			1		· ·						
Δ         Q704         VP883000         TR         2SA893A D,E         R603         HL314100         R.MTL.OXD         10Ω         1W           Δ         Q705         VP883000         TR         2SA893A D,E         R609         HL314100         R.MTL.OXD         10Ω         1W           Δ         Q706         VP883000         TR         2SA893A D,E         R611         HV454100         R.CAR.FP         10Ω         1/4W           Δ         Q707         iC224030         TR         2SC2229 O,Y         R613         HV454100         R.CAR.FP         10Ω         1/4W           Δ         Q709         VR325600         TR         2SC2229 O,Y         R614         VP944500         R.MTL.OXD         390Ω         1W           Δ         Q710         iC224030         TR         2SC2229 O,Y         R615         VP944500         R.MTL.OXD         390Ω         1W           Δ         Q711A         iX603580         TR         2SC3229 O,Y         R628         VY689500         R.WW         0.22Ω         3W           Δ         Q711C         iX603580         TR         2SC3421         Λ         R629         VY689500         R.WW         0.22Ω         3W <t< td=""><td><math>\triangle</math></td><td></td><td></td><td></td><td></td><td></td><td></td><td></td><td></td><td></td><td></td></t<>	$\triangle$										
Δ         Q705         VP883000         TR         2SA893A D,E         R609         HL314100         R.MTL.OXD         10Ω         1W           Δ         Q706         VP883000         TR         2SA893A D,E         R611         HV454100         R.CAR.FP         10Ω         1/4W           Δ         Q707         iC224030         TR         2SC2240 GR,BL         R613         HV454100         R.CAR.FP         10Ω         1/4W           Δ         Q709         VR325600         TR         2SC2229 O,Y         R615         VP944500         R.MTL.OXD         390Ω         1W           Δ         Q710         iC224030         TR         2SC2240 GR,BL         Λ         R628         VY689500         R.WW         0.22Ω         3W           Δ         Q711A         iX603580         TR         2SC3421         Λ         R629         VY689500         R.WW         0.22Ω         3W           Δ         Q711A         iX603590         TR         2SC3421         Λ         R631         VY689500         R.WW         0.22Ω         3W           Δ         Q713A         iX603590         TR         2SC3421         Λ         R631         VY689500         R.WW         0.22Ω		1	VP883000								
⚠         Q706         VP883000         TR         2SA893A D,E         R611         HV454100         R.CAR.FP         10Ω         1/4W           ⚠         Q707         iC224030         TR         2SC2240 GR,BL         R613         HV454100         R.CAR.FP         10Ω         1/4W           ⚠         Q708         VR325600         TR         2SC2229 O,Y         R614         VP944500         R.MTL.OXD         390Ω         1W           ⚠         Q709         VR325600         TR         2SC22240 GR,BL         ⚠         R615         VP944500         R.MTL.OXD         390Ω         1W           ⚠         Q710         iC224030         TR         2SC2240 GR,BL         ⚠         R628         VY689500         R.WW         0.22Ω         3W           ⚠         Q711A         iX603580         TR         2SC3421         ⚠         R629         VY689500         R.WW         0.22Ω         3W           ⚠         Q713A         iX603580         TR         2SC3421         ⚠         R631         VY689500         R.WW         0.22Ω         3W           ⚠         Q713C         iX606460         TR         2SC3421         R718         HL316560         R.MTL.OXD         5.6K											
Δ         Q707         iC224030         TR         2SC2240 GR,BL         R613         HV454100         R.CAR.FP         10Ω         1/4W           Δ         Q708         VR325600         TR         2SC2229 O,Y         R614         VP944500         R.MTL.OXD         390Ω         1W           Δ         Q709         VR325600         TR         2SC2229 O,Y         R615         VP944500         R.MTL.OXD         390Ω         1W           Δ         Q710         iC224030         TR         2SC22240 GR,BL         Δ         R628         VY689500         R.WW         0.22Ω         3W           Δ         Q711C         iX603580         TR         2SC3421         Δ         R629         VY689500         R.WW         0.22Ω         3W           Δ         Q711C         iX603590         TR         2SC3421         Δ         R631         VY689500         R.WW         0.22Ω         3W           Δ         Q713C         iX606460         TR         2SC3421         R718         HL316560         R.MTL.OXD         5.6KΩ         1W           Δ         Q715C         iX606470         TR         2SC3856 O,P,Y         Λ         R723         HV454470         R.CAR.FP         47Ω	$\triangle$	Q706	VP883000	TR			R611	HV454100			
⚠         Q708         VR325600         TR         2SC2229 O,Y         R614         VP944500         R.MTL.OXD         390Ω         1W           ⚠         Q709         VR325600         TR         2SC2229 O,Y         R615         VP944500         R.MTL.OXD         390Ω         1W           ⚠         Q710         iC224030         TR         2SC32240 GR,BL         ⚠         R628         VY689500         R.WW         0.22Ω         3W           ⚠         Q711C         iX603580         TR         2SA1358         ⚠         R629         VY689500         R.WW         0.22Ω         3W           ⚠         Q713A         iX603590         TR         2SA1358         ⚠         R630         VY689500         R.WW         0.22Ω         3W           ⚠         Q713C         iX603590         TR         2SA1358         ⚠         R631         VY689500         R.WW         0.22Ω         3W           ⚠         Q713C         iX603590         TR         2SC3421         R718         HL316560         R.MTL.OXD         5.6KΩ         1W           ⚠         Q715C         iX606460         TR         2SC3856 O,P,Y         ⚠         R723         HV454470         R.CAR.FP	$\triangle$	Q707	iC224030	TR	2SC2240 GR,BL		R613		R.CAR.FP		1/4W
⚠         Q710         iC224030         TR         2SC2240 GR,BL         ⚠         R628         VY689500         R.WW         0.22Ω         3W           ⚠         Q711A         iX603580         TR         2SC3421         ⚠         R629         VY689500         R.WW         0.22Ω         3W           ⚠         Q713A         iX603580         TR         2SC3421         ⚠         R630         VY689500         R.WW         0.22Ω         3W           ⚠         Q713C         iX603590         TR         2SC3421         №         R631         VY689500         R.WW         0.22Ω         3W           ⚠         Q713C         iX603590         TR         2SC3421         №         R631         VY689500         R.WW         0.22Ω         3W           ⚠         Q713C         iX606460         TR         2SC3421         R631         VY689500         R.WW         0.22Ω         3W           ♠         Q715C         iX606460         TR         2SC3421         R718         HL316560         R.MTL.OXD         5.6KΩ         1W           ♠         Q718C         VP883100         TR         2SC1890A D,E         R726         HV454470         R.CAR.FP         47Ω	<u> </u>	Q708	VR325600	TR	2SC2229 O,Y		R614	VP944500	R.MTL.OXD		
⚠         Q710         iC224030         TR         2SC2240 GR,BL         ⚠         R628         VY689500         R.WW         0.22Ω         3W           ⚠         Q711A         iX603580         TR         2SC3421         ⚠         R629         VY689500         R.WW         0.22Ω         3W           ⚠         Q713A         iX603580         TR         2SC3421         ⚠         R630         VY689500         R.WW         0.22Ω         3W           ⚠         Q713C         iX603590         TR         2SC3421         №         R631         VY689500         R.WW         0.22Ω         3W           ⚠         Q713C         iX603590         TR         2SC3421         №         R631         VY689500         R.WW         0.22Ω         3W           ⚠         Q713C         iX606460         TR         2SC3421         R631         VY689500         R.WW         0.22Ω         3W           ♠         Q715C         iX606460         TR         2SC3421         R718         HL316560         R.MTL.OXD         5.6KΩ         1W           ♠         Q718C         VP883100         TR         2SC1890A D,E         R726         HV454470         R.CAR.FP         47Ω	<u> </u>	Q709	VR325600	TR	2SC2229 O,Y		R615	VP944500	R.MTL.OXD	$390\Omega$	1W
Λ         Q711A         iX603580         TR         2SA1358         Λ         R629         VY689500         R.WW         0.22Ω         3W           Λ         Q711C         iX603590         TR         2SC3421         Λ         R630         VY689500         R.WW         0.22Ω         3W           Λ         Q713C         iX603580         TR         2SC3421         Λ         R631         VY689500         R.WW         0.22Ω         3W           Λ         Q713C         iX603590         TR         2SC3421         Λ         R631         VY689500         R.WW         0.22Ω         3W           Λ         Q715C         iX606460         TR         2SC3421         R718         HL316560         R.MTL.OXD         5.6KΩ         1W           Λ         Q715C         iX606470         TR         2SC3856 O,P,Y         Λ         R723         HV454470         R.CAR.FP         47Ω         1/4W           Λ         Q718C         iX606460         TR         2SC1890A D,E         R730         HL316560         R.MTL.OXD         5.6KΩ         1W           Λ         Q718C         iX606470         TR         2SC3856 O,P,Y         R731         HL316560         R.MTL.OXD	<u> </u>	Q710	iC224030	TR	2SC2240 GR,BL	$\Lambda$	R628	VY689500	R.WW		1
Λ         Q711C         iX603590         TR         2SC3421         Λ         R630         VY689500         R.WW         0.22Ω         3W           Λ         Q713C         iX603580         TR         2SC3421         Λ         R631         VY689500         R.WW         0.22Ω         3W           Λ         Q713C         iX603590         TR         2SC3421         R718         HL316560         R.MTL.OXD         5.6KΩ         1W           Λ         Q715C         iX606460         TR         2SC3856 O,P,Y         Λ         R723         HV454470         R.CAR.FP         47Ω         1/4W           Λ         Q716         VP883100         TR         2SC1890A D,E         Λ         R726         HV454470         R.CAR.FP         47Ω         1/4W           Λ         Q718C         iX606460         TR         2SC1890A D,E         R730         HL316560         R.MTL.OXD         5.6KΩ         1W           Λ         Q719         VP883100         TR         2SC1890A D,E         R731         HL316560         R.MTL.OXD         5.6KΩ         1W           Λ         Q723         VN996900         TR         2SC1890A D,E         R732         HV453470         R.CAR.FP         <	$\triangle$	Q711A	iX603580	TR	2SA1358		R629	VY689500	R.WW	$0.22\Omega$	зW
Λ         Q713A         iX603580         TR         2SA1358         Λ         R631         VY689500         R.WW         0.22Ω         3W           Λ         Q713C         iX603590         TR         2SC3421         Λ         R718         HL316560         R.MTL.OXD         5.6KΩ         1W           Λ         Q715A         iX606460         TR         2SC3421         Λ         R719         HL316560         R.MTL.OXD         5.6KΩ         1W           Λ         Q715C         iX606470         TR         2SC3856 O,P,Y         Λ         R723         HV454470         R.CAR.FP         47Ω         1/4W           Λ         Q718A         iX606460         TR         2SC1890A D,E         Λ         R726         HV454470         R.CAR.FP         47Ω         1/4W           Λ         Q718C         iX606470         TR         2SC3856 O,P,Y         R730         HL316560         R.MTL.OXD         5.6KΩ         1W           Λ         Q719         VP883100         TR         2SC1890A D,E         R731         HL316560         R.MTL.OXD         5.6KΩ         1W           Λ         Q723         VN996900         TR         2SC1890A D,E         R732         HV453470         <	$\triangle$	Q711C	iX603590	TR	2SC3421		R630	VY689500	R.WW	0.22Ω	зW
Λ         Q713C         iX603590         TR         2SC3421         R718         HL316560         R.MTL.OXD         5.6KΩ         1W           Λ         Q715A         iX606460         TR         2SA1492 O,P,Y         R719         HL316560         R.MTL.OXD         5.6KΩ         1W           Λ         Q715C         iX606470         TR         2SC3856 O,P,Y         Λ         R723         HV454470         R.CAR.FP         47Ω         1/4W           Λ         Q718A         iX606460         TR         2SC1890A D,E         R730         HL316560         R.MTL.OXD         5.6KΩ         1W           Λ         Q718C         iX606470         TR         2SC3856 O,P,Y         R731         HL316560         R.MTL.OXD         5.6KΩ         1W           Q719         VP883100         TR         2SC1890A D,E         R731         HU316560         R.MTL.OXD         5.6KΩ         1W           Λ         Q719         VP883100         TR         2SC1890A D,E         R732         HV453470         R.CAR.FP         4.7Ω         1/4W           Λ         Q723         VN996900         TR         2SC4495         R733         HV456270         R.CAR.FP         2.7ΚΩ         1/4W	$\triangle$	Q713A	iX603580	TR	2SA1358		R631	VY689500			<b>I</b>
Λ         Q715A         iX606460         TR         2SA1492 O,P,Y         R719         HL316560         R.MTL.OXD         5.6KΩ         1W           Λ         Q715C         iX606470         TR         2SC3856 O,P,Y         Λ         R723         HV454470         R.CAR.FP         47Ω         1/4W           Λ         Q716         VP883100         TR         2SC1890A D,E         R726         HV454470         R.CAR.FP         47Ω         1/4W           Λ         Q718A         iX606460         TR         2SC3856 O,P,Y         R730         HL316560         R.MTL.OXD         5.6KΩ         1W           Q718C         iX606470         TR         2SC3856 O,P,Y         R731         HL316560         R.MTL.OXD         5.6KΩ         1W           Q719         VP883100         TR         2SC1890A D,E         R732         HV453470         R.CAR.FP         4.7Ω         1/4W           Λ         Q723         VN996900         TR         2SC4495         R733         HV456270         R.CAR.FP         2.7ΚΩ         1/4W           Q724         iC174020         TR         2SC1740S R,S         Λ         R734         VK188400         R.FUS         330Ω         1/4W	<u> </u>	Q713C	iX603590	TR	2SC3421		R718	HL316560			1
Λ         Q715C         iX606470         TR         2SC3856 O,P,Y         Λ         R723         HV454470         R.CAR.FP         47Ω         1/4W           Λ         Q716         VP883100         TR         2SC1890A D,E         Λ         R726         HV454470         R.CAR.FP         47Ω         1/4W           Λ         Q718A         iX606460         TR         2SA1492 O,P,Y         R730         HL316560         R.MTL.OXD         5.6KΩ         1W           Q718C         iX606470         TR         2SC3856 O,P,Y         R731         HL316560         R.MTL.OXD         5.6KΩ         1W           Q719         VP883100         TR         2SC1890A D,E         R732         HV453470         R.CAR.FP         4.7Ω         1/4W           Δ         Q723         VN996900         TR         2SC4495         R733         HV456270         R.CAR.FP         2.7ΚΩ         1/4W           Q724         iC174020         TR         2SC1740S R,S         Λ         R734         VK188400         R.FUS         330Ω         1/4W	<u> </u>	Q715A	iX606460	TR	2SA1492 O,P,Y		1				<b>I</b>
Q716         VP883100         TR         2SC1890A D,E         Λ         R726         HV454470         R.CAR.FP         47Ω         1/4W           Λ         Q718A         iX606460         TR         2SA1492 O,P,Y         R730         HL316560         R.MTL.OXD         5.6KΩ         1W           Q718C         iX606470         TR         2SC3856 O,P,Y         R731         HL316560         R.MTL.OXD         5.6KΩ         1W           Q719         VP883100         TR         2SC1890A D,E         R732         HV453470         R.CAR.FP         4.7Ω         1/4W           Q723         VN996900         TR         2SC4495         R733         HV456270         R.CAR.FP         2.7KΩ         1/4W           Q724         iC174020         TR         2SC1740S R,S         Λ         R734         VK188400         R.FUS         330Ω         1/4W		Q715C	iX606470	TR		<u> </u>	1	HV454470			
Λ         Q718A         iX606460         TR         2SA1492 O,P,Y         R730         HL316560         R.MTL.OXD         5.6KΩ         1W           Λ         Q718C         iX606470         TR         2SC3856 O,P,Y         R731         HL316560         R.MTL.OXD         5.6KΩ         1W           Q719         VP883100         TR         2SC1890A D,E         R732         HV453470         R.CAR.FP         4.7Ω         1/4W           Q723         VN996900         TR         2SC4495         R733         HV456270         R.CAR.FP         2.7KΩ         1/4W           Q724         iC174020         TR         2SC1740S R,S         Λ         R734         VK188400         R.FUS         330Ω         1/4W		Q716	VP883100				I				<b>I</b>
Λ         Q718C         iX606470         TR         2SC3856 O,P,Y         R731         HL316560         R.MTL.OXD         5.6KΩ         1W           Λ         Q719         VP883100         TR         2SC1890A D,E         R732         HV453470         R.CAR.FP         4.7Ω         1/4W           Λ         Q723         VN996900         TR         2SC4495         R733         HV456270         R.CAR.FP         2.7KΩ         1/4W           Q724         iC174020         TR         2SC1740S R,S         Λ         R734         VK188400         R.FUS         330Ω         1/4W			iX606460	TR			1	1			1
Q719     VP883100     TR     2SC1890A D,E     R732     HV453470     R.CAR.FP     4.7Ω     1/4W       Q723     VN996900     TR     2SC4495     R733     HV456270     R.CAR.FP     2.7KΩ     1/4W       Q724     iC174020     TR     2SC1740S R,S     Λ     R734     VK188400     R.FUS     330Ω     1/4W		Q718C	iX606470	TR			1				<b> </b>
Δ     Q723     VN996900     TR     2SC4495     R733     HV456270     R.CAR.FP     2.7KΩ     1/4W       Q724     iC174020     TR     2SC1740S R,S     Λ     R734     VK188400     R.FUS     330Ω     1/4W		Q719	VP883100	TR	2SC1890A D,E		R732	HV453470	R.CAR.FP	$4.7\Omega$	1/4W
	<u> </u>	Q723	VN996900	TR	2SC4495		R733	HV456270	R.CAR.FP		1/4W
		Q724		TR	2SC1740S R,S	$\triangle$	R734	VK188400	R.FUS	$330\Omega$	1/4W
		Q725	iC224030	TR	2SC2240 GR,BL	_	R736	HV455820	R.CAR.FP	820Ω	1/4W

## MAIN P.C.B. & TUNER P.C.B.

		<del> </del>		<del> </del>	
	Schm Ref.	PART NO.	D	escription	
	R737	VK189000	R.FUS	1ΚΩ	1/4W
$\triangle$	R738	HV453470	R.CAR.FP	4.7Ω	1/4W
<u>د ن</u>	R739	HL314100	R.MTL.OXD	10Ω	1W
	R740	HV453470	R.CAR.FP	4.7Ω	1/4W
	R741	VK189000	R.FUS	1ΚΩ	1/4W
	R743	HV455820	R.CAR.FP	820Ω	1/4W
$\triangle$	R744	VK188400	R.FUS	330Ω	1/4W
<u> </u>	R745	HV456270	R.CAR.FP	2.7ΚΩ	1/4VV 1/4W
	R746	HV453470	R.CAR.FP	$4.7\Omega$	1/4VV 1/4W
<b>A</b>	R749	VU981700	R.MTL.PLAT	$0.22\Omega + 0.2$	
<u>↑</u> <u>↑</u> <u>↑</u>	R752	HL314100	R.MTL.OXD	10Ω	1W
<u> </u>	R753	HL314100	R.MTL.OXD	10Ω	1W
<u> </u>	R755	VU981700	R.MTL.PLAT	$0.22\Omega + 0.2$	
Z <u>:</u> \	R759	HV453220	R.CAR.FP	2.2Ω	1/4W
$\wedge$	R761	HV453100	R.CAR.FP	1Ω	1/4W
$\stackrel{igwedge}{igwedge}$	R762	HV453100	R.CAR.FP	1Ω	1/4W
<u> </u>	R767	HV453220	R.CAR.FP	2.2Ω	1/4W
	R781	HV454100	R.CAR.FP	10Ω	1/4W
	R782	HV454100	R.CAR.FP	10Ω	1/4W
	R783	HV454100	R.CAR.FP	10Ω	1/4W
	RY501	VK438300	RELAY	DH24D2-0	
2	RY701	VK438300	RELAY	DH24D2-0	
	RY702	VU566700	RELAY	DG24D2-	
	SW501	VV523900	SW.PUSH	PBS-YM-	
	SW502	VS602600	SW.SLIDE	SS070-P0	
$\Lambda$	SW701	VZ361100	SW.SLIDE	SL13B-02	
	TE501	VC313700	TERM.SP	8P(UCRT/	
	TE501	VU819700	TERM.SP	8P(L)	
	TE701	VS578600	TERM.SP	8P	
		VJ828000	PIN	IMSA-602	4-03E
		BB071360	SCR.TERM	8.3x13	
		VS606000	HEAT.SINK	DPS35-45	5
		EP600140	SCR.BND.HD	3x10 M	IFZN2-BL
					<b>.</b>
		VV610200	P.C.B.	TUNER(U	
		VV610300	P.C.B.	TUNER(R	
	CD4	VV610400	P.C.B.	TUNER(A	L)
	CB4	VQ961800	CN.BS.PIN	15P	16V
	C1	VG287800	C.EL	330uF	
	C3 C4	UB050800	C.CE.M.CHP C.EL	8pF 47uF	50V 50V
	C5	VG291200 UB044100	C.CE.M.CHP	0.01uF	50V 50V
	C6	VG288900	C.EL	100uF	25V
	C7	VJ839100	C.EL	1uF	50V
	C8	UB044100	C.CE.M.CHP	0.01uF	50V 50V
	C9	UB044100	C.CE.M.CHP	0.01uF	50V
	C10	UB044100	C.CE.M.CHP	0.01uF	50V
	C11	UB013100	C.CE.M.CHP	1000pF	50V
	C12	VJ836900	C.EL	1006pi 10uF	16V
	C13	VJ836900	C.EL	10uF	16V
	C14	UB052100	C.CE.M.CHP	100pF	50V
				<del></del>	

Schm Ref.	PART NO.	D	escription	
C15	UB013100	C.CE.M.CHP	1000pF	50V
C16	UB051470		47pF	50V
C17	VG291200		47uF	50V
C19	VA761200	C.CE	33pF	50V
C20	VG291200	C.EL	47uF	50V
C21	UB044470	C.CE.M.CHP	0.047uF	50V
C22	UM216330	i	3.3uF	50V
C23	UB044100	C.CE.M.CHP		50V 50V
C24	UM416470		0.01uF	
			4.7uF	50V
C25	UM216330		3.3uF	50V
C26	VJ836900	C.EL	10uF	16V
C27	UB044100	C.CE.M.CHP	0.01uF	50V
C28	VA761200	C.CE	33pF	50V
C29	VJ839100	C.EL	1uF	50V
C30	VJ839100	C.EL	1uF	50V
C31	VG291200	C.EL	47uF	50V
C32	VJ839000	C.EL	0.47uF	50V
C33	VJ839100	C.EL	1uF	50V
C34	UA654470	C.MYLAR	0.047uF	50V
C35	UM216330		3.3uF	50V
C36	UA652470	C.MYLAR	470pF	50V(AL)
C36	UA653100	C.MYLAR	1000pF	50V(UCRT)
C37	UA652470	C.MYLAR	470pF	50V(AL)
C37	UA653100	C.MYLAR	1000pF	50V(UCRT)
C38	UB012470	C.CE.M.CHP	470pF	50V(00111)
			•	
C39	VJ836900	C.EL	10uF	16V
C40	UM216330	C.EL	3.3uF	50V
C41	UA653390	C.MYLAR	3900pF	50V
C42	UM407220	C.EL	22uF	25V
C43	UA653390	C.MYLAR	3900pF	50V
C44	UM216330	C.EL	3.3uF	50V
C45	VG291200	C.EL	47uF	50V
C46	VG291200	C.EL	47uF	50V
C49	UA652120	C.MYLAR	120pF	50V(AL)
C49	UA652470	C.MYLAR	470pF	50V(UCRT)
C50	UB044470	C.CE.M.CHP	0.047uF	50V
D1	VT332900	DIODE	1SS355	
D2	VT332900	DIODE	1SS355	
D3	VU993100	DIODE.ZENR	MA8056-H	1 5.8V
Fi1	GG000560	FLTR.CE		1S3GHY-A
Fi2	GG000560	FLTR.CE		IS3GHY-A
Fi3	VC219000	FLTR.CE	SFZ450JL	
IC1	XB760A00	IC IC	LA1266	.
IC2	XQ944A00	IC IC	LC72131	
				1.0
IC3	iG158100	IC	LA3401	
L1	VU889500	COIL	220uH	
L2	VU889500	COIL	220uH	
L3	VU889500	COIL	220uH	
PK1	VQ987600	TUNER.PK	EXV-1729	` ' 1
PK1	VR242200	TUNER.PK	EXV-17296	G1(UCRT)
PK2	VU333700	COIL.RF.AM	94053605	1A
Q1	iC053540	TR	2SC535 A	,B,C
Q2	iC053540	TR	2SC535 A	,B,C
	Parts			

## TUNER P.C.B.

## Schm Ref. PART NO. Description VD678500 TR.DGT DTA114ES QЗ VC218900 TR Q4 2SC3330 R,S,T Q5 VG722000 TR.DGT DTC144ES Q6 iC1815C0 | TR 2SC1815 Y VD678500 TR.DGT Q7 DTA114ES SW1 VS602600 SW.SLIDE SS070-P022 A(RT) VC218600 COIL.DT.FM 10.7MHz T2 VR895700 COIL.IF 450KHz ТЗ VT486800 COIL XYA2(AL) T4 VQ138200 FLTR.LC 19KHz T5 VQ138200 FLTR.LC 19KHz TE1 VU477800 TERM.ANT AJ-2038-040 TP1 VT969000 PIN.TEST IRS-2049 TP2 VT969000 PIN.TEST IRS-2049 VR1 VJ694000 VR.TRIM Β47ΚΩ VR2 VJ694000 VR.TRIM B47KΩXL1 QU003800 RSNR.CRYS 7.2MHz XL2 GG000750 RSNR.CE 18.95KHz BB071360 SCR.TERM 8.3x13 VR282500 PLATE ANT.

\* New Parts

# **■ Chip Resistor**

Schm Ref.	PART NO.	D	escriptio	า
	RD253220	R.CAR.CHP	2.2Ω	1/10W
	RD254220	R.CAR.CHP	22Ω	1/10W
	RD254470	R.CAR.CHP	47Ω	1/10W
	RD254820	R.CAR.CHP	82Ω	1/10W
*	RD255100	R.CAR.CHP	100Ω	1/10W
	RD255150	R.CAR.CHP	150Ω	1/10W
	RD255200	R.CAR.CHP	200Ω	1/10W
	RD255220	R.CAR.CHP	220Ω	1/10W
	RD255270	R.CAR.CHP	270Ω	1/10W
	RD255330	R.CAR.CHP	330Ω	1/10W
	RD255470	R.CAR.CHP	470Ω	1/10W
	RD255620	R.CAR.CHP	620Ω	1/10W
	RD255680	R.CAR.CHP	680Ω	1/10W
	RD255820	R.CAR.CHP	820Ω	1/10W
	RD256100	R.CAR.CHP	1ΚΩ	1/10W
	RD256110	R.CAR.CHP	1.1ΚΩ	1/10W
	RD256120	R.CAR.CHP	1.2ΚΩ	1/10W
	RD256130	R.CAR.CHP	1.3ΚΩ	.1/10W
	RD256150	R.CAR.CHP	1.5ΚΩ	1/10W
	RD256180	R.CAR.CHP	1.8ΚΩ	1/10W
	RD256220	R.CAR.CHP	2.2ΚΩ	1/10W
	RD256240	R.CAR.CHP	2.4ΚΩ	1/10W
	RD256270	R.CAR.CHP	2.7ΚΩ	1/10W
	RD256330	R.CAR.CHP	3.3ΚΩ	1/10W
	RD256360	R.CAR.CHP	3.6ΚΩ	1/10W
	RD256390	R.CAR.CHP	3.9ΚΩ	1/10W
	RD256470	R.CAR.CHP	4.7ΚΩ	1/10W
	RD256510	R.CAR.CHP	5.1ΚΩ	1/10W
	RD256560	R.CAR.CHP	5.6KΩ	1/10W
	RD256680	R.CAR.CHP	6.8KΩ	1/10W
	RD256820	R.CAR.CHP	8.2ΚΩ	1/10W
	RD256910	R.CAR.CHP	9.1ΚΩ	1/10W
	RD257100	R.CAR.CHP	10ΚΩ	1/10W
	RD257120	R.CAR.CHP	12ΚΩ	1/10W
	RD257130	R.CAR.CHP	13ΚΩ	1/10W
	RD257150	R.CAR.CHP	15ΚΩ	1/10W
	RD257180	R.CAR.CHP	18ΚΩ	1/10W
	RD257220	R.CAR.CHP	22ΚΩ	1/10W
	RD257270	R.CAR.CHP	27ΚΩ	1/10W
	RD257330	R.CAR.CHP	33ΚΩ	1/10W
	RD257390	R.CAR.CHP	39ΚΩ	1/10W
	RD257470	R.CAR.CHP	47KΩ	1/10W
	RD257510	R.CAR.CHP	51ΚΩ	1/10W
	RD257560	R.CAR.CHP	56ΚΩ	1/10W
	RD257750	R.CAR.CHP	75ΚΩ	1/10W
.	RD257820	R.CAR.CHP	82ΚΩ	1/10W
	RD257910	R.CAR.CHP	91ΚΩ	1/10W
	RD258100	R.CAR.CHP	100KΩ	1/10W
	RD258330	R.CAR.CHP	330ΚΩ	1/10W
	RD258470	R.CAR.CHP	470KΩ	1/10W
	RD259100	R.CAR.CHP	1ΜΩ	1/10W
İ	110200100	1.1.07 11 1.01 11	111132	./ 1011

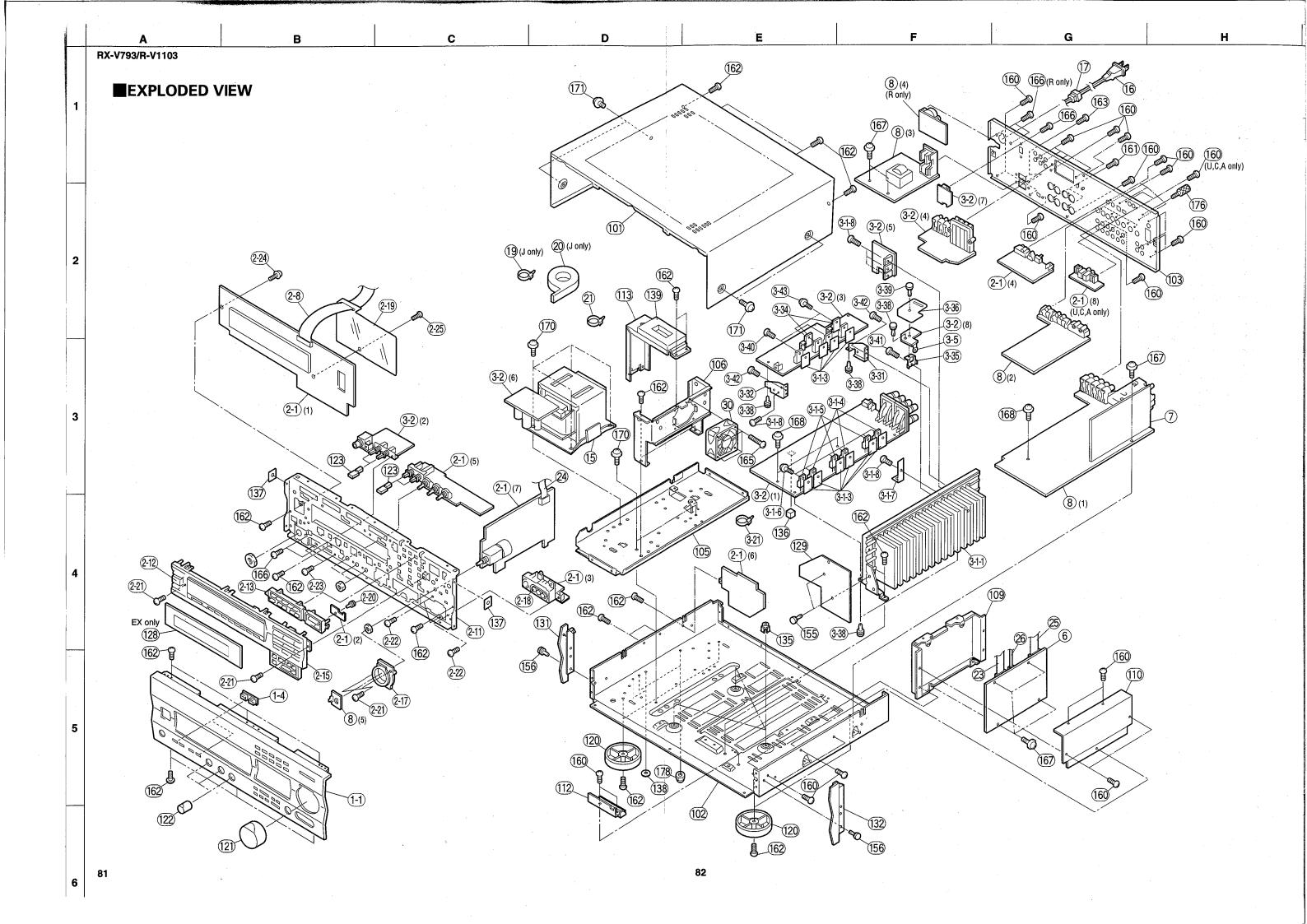
# Parts List for Carbon Resistors

Value	1/4W Type Part No.	1/6W Type Part No.	Value	1/4W Type Part No.	1/6W Type Part No.
1.0 Ω	нлз5 3100	HF85 3100	10 kΩ	HF45 7100	HF45 7100
1.8 Ω	нлз5 3180	*	11 kΩ	HF45 7110	HF45 7110
2.2 Ω	HJ35 3220	HF85 3220	12 kΩ	HJ35 7120	HF85 7120
3.3 Ω	HJ35 3330	HF85 3330	13 kΩ	HF45 7130	HF45 7130
4.7 Ω	нлз5 3470	HF85 3470	15 kΩ	HF45 7150	HF45 7150
5.6 Ω	нлз5 3560	HF85 3560	18 kΩ	HF45 7180	HF45 7180
10 Ω	HF45 4100	HF45 4100	22 kΩ	HF45 7220	HF45 7220
15 Ω	нлз5 4150	HF85 4150	24 kΩ	HF45 7240	HF45 7240
22 Ω	HF45 4220	HF45 4220	27 kΩ	HJ35 7270	HF85 7270
27 Ω	нлз 4270	HF85 4270	30 kΩ	HF45 7300	HF45 7300
33 Ω	HF45 4330	HF45 4330	33 kΩ	HF45 7330	HF45 7330
39 Ω	нлз5 4390	HF85 4390	36 kΩ	HF45 7360	HF45 7360
47 Ω	HF45 4470	HF45 4470	39 kΩ	HF45 7390	HF45 7390
56 Ω	HF45 4560	HF45 4560	47 kΩ	HF45 7470	HF45 7470
68 Ω	HF45 4680	HF45 4680	51 kΩ	HF45 7510	HF45 7510
75 Ω	HF45 4750	HF45 4750	56 kΩ	HF45 7560	HF45 7560
82 Ω	HF45 4820	HF45 4820	62 kΩ	HF45 7620	HF45 7620
91 Ω	HF45 4910	HF45 4910	68 kΩ	HF45 7680	HF45 7680
100 Ω	HF45 5100	HF45 5100	82 kΩ	HF45 7820	HF45 7820
110 Ω	нлз5 5110	HF85 5110	91 kΩ	HF45 7910	HF45 7910
120 Ω	HF45 5120	HF45 5120	100 kΩ	HF45 8100	HF45 8100
150 Ω	HF45 5150	HF45 5150	110 kΩ	HF45 8110	HF45 8110
160 Ω	нлз5 5160	*	120 kΩ	HF45 8120	HF45 8120
180 Ω	HF45 5180	HF45 5180	150 kΩ	HF45 8150	HF45 8150
200 Ω	HF45 5200	HF45 5200	. 180 kΩ	HF45 8180	HF45 8180
220 Ω	HF45 5220	HF45 5220	220 kΩ	нлз5 8220	HF85 8220
270 Ω	HF45 5270	HF45 5270	270 kΩ	HF45 8270	HF45 8270
330 Ω	HF45 5330	HF45 5330	300 kΩ	HF45 8300	HF45 8300
390 Ω	HF45 5390	HF45 5390	330 kΩ	HF45 8330	HF45 8330
430 Ω	HF45 5430	HF45 5430	390 kΩ	НЈ35 8390	HF85 8390
470 Ω	HF45 5470	HF45 5470	470 kΩ	HF45 8470	HF45 8470
510 Ω	HF45 5510	HF45 5510	560 kΩ	нуз5 8560	HF85 <b>8560</b>
560 Ω	HF45 5560	HF45 5560	680 kΩ	нј35 8680	HF85 8680
680 Ω	HF45 5680	HF45 5680	820 kΩ	нуз5 8820	HF85 8820
820 Ω	HF45 5820	HF45 5820	1.0 ΜΩ	HF45 9100	HF45 9100
910 Ω	HF45 5910	HF45 5910	1.2 ΜΩ	нуз5 9120	*
1.0 kΩ	HF45 6100	HF45 6100	1.5 MΩ	нј35 9150	HF85 9150
1.2 kΩ	HF45 6120	HF45 6120	1.8 ΜΩ	нлз5 9180	HF85 9180
1.5 kΩ	HF45 6150	HF45 6150	2.2 ΜΩ	нј35 9220	HF85 9220
1.8 kΩ	HF45 6180	HF45 6180	3.3 MΩ	нјз5 9330	HF85 9330
2.0 kΩ	нлз5 6200	HF85 6200	3.9 MΩ	нјз5 9390	*
2.2 kΩ	HF45 6220	HF45 6220	4.7 MΩ	нуз5 9470	HF85 9470
2.4 kΩ	нлз5 6240	HF85 6240			
2.7 kΩ	HF45 6270	HF45 6270			
3.0 kΩ	HF45 6300	HF45 6300			1/4W Type
3.3 kΩ	HF45 6330	HF45 6330			HF45 0000
3.6 kΩ	нлз5 6360	HF85 6360		1/4W Type	1/6W Type
3.9 kΩ	HF45 6390	HF45 6390		HJ35 🔾 🔾	HF85 0000
4.7 kΩ	HF45 6470	HF45 6470		← 10mm →	l
5.1 kΩ	HF45 6510	HF45 6510			←5mm→
5.6 kΩ	HF45 6560	HF45 6560			
6.8 kΩ	HF45 6680	HF45 6680		U U	
8.2 kΩ	HF45 6820	HF45 6820	!		
9.1 kΩ	HF45 6910	HF45 6910	!		

\*: Not available

1992

\* New Parts



# **MECHANICAL PARTS**

	Ref. No.	PART NO.	Description	1	Remarks	Markets
*	1- 1	VZ304100	FRONT PANEL		RX-V793 BL	
*	1-1	VZ304500	FRONT PANEL		R-V1103	
*	1- 1	VZ892100	FRONT PANEL	•	RX-V793 GD	
	1-4	VV123700	ESCUTCHEON, 3/8	2P		
*	2- 1	VZ506300	P.C.B. ASS'Y	OPERATION		(UC)
*	2- 1	VZ506400	P.C.B. ASS'Y	OPERATION		(RT)
*	2- 1	VZ506500	P.C.B. ASS'Y	OPERATION		(A)
*	2- 1	VZ506600	P.C.B. ASS'Y	OPERATION		(L)
*	2-8	MF231250	FLEXIBLE FLAT CABLE, S	31P 250mm		
	2-11	VV140700	SUB CHASSIS	130		
*	2-12	VZ531400	BUTTON CASE	8	BL ·	
*	2-12	VZ891100	BUTTON CASE	8	GD	
*	2-13	V0016800	BUTTON, DSP	4.	GD	
	2-13	VV137500	BUTTON, DSP		BL	
*	2-15	VZ283900	SUB PANEL CASE	8	RX-V793 BL	
*	2-15	VZ284100	SUB PANEL CASE	8	R-V1103	
*	2-15	VZ890900	SUB PANEL CASE	8	RX-V793 GD	
*	2-17	V0017000	ESCUTCHEON, VOL		RX-V793 GD	
	2-17	VV149500	ESCUTCHEON, VOL		RX-V793 BL	
	2-17	VV626400	ESCUTCHEON, VOL		R-V1103	(UCA)
	2-17	VZ031500	ESCUTCHEON, VOL		R-V1103	(RT)
	2-18	VV149800	ESCUTCHEON, PJ		BL	
*	2-18	VZ891500	ESCUTCHEON, PJ		GD	
	2-19	VZ531700	SHEET, PROTECTOR			
	2-20	VQ368500	PUSH RIVET	P3545-B		
	2-21	Ei330086	BIND HEAD B-TITE SCREW	3x8 FCRM3-BL		
	2-22	VN413300	BIND HEAD BONDING B-T. SCREW	3x8 MFZN2-BL		
	2-23	ED330066	BIND HEAD SCREW	3x6 FCRM3-BL		
	2-24	VT669300	PW HEAD B-TITE SCREW	3x8-8 MFC2		
	2-25	EP630220	BIND HEAD P-TITE SCREW	3x8 ZMC2-BL		
*	3-1-1	VZ333200	HEAT SINK ASS'Y	*		
	3-1-3	VK195900	SHEET	19x24		
	3-1-4	iX636490	TRANSISTOR	2SA1962 R,O	Q523A,527A,531A	
	3-1-5	iX636500	TRANSISTOR	2SC5242 R,O	Q523C,527C,531C	
	3-1-6	VK173200	SCREW, TRANSISTOR	3x15 SP FCM3		
	3-1-7	VV518700	SUPPORT, HEAT SINK	L		
	3-1-8	Ei330086	BIND HEAD B-TITE SCREW	3x8 FCRM3-BL		(LICOT):
*	3-2	VZ507200	P.C.B. ASS'Y	MAIN		(UCRT)
*	3-2	VZ507300	P.C.B. ASS'Y	MAIN		(A)
*	3-2	VZ507400	P.C.B. ASS'Y	MAIN	T11704	(L)
	3-5	VM842300	THERMISTOR	PTH9M04 BF (80°C)	TH701	
	3-21	VU590000	BINDING TIE	CBTD001B		
	3-31	VV517000	SUPPORT	RA-L	·	
	3-32	VV517100	SUPPORT	RA-R		
.	3-34	VR724200	SUPPORT, TR			
	3-35	VY934600	SUPPORT, PS			
	3-36	VZ763500	SHEET, PS	DOE 45 D		
	3-38	VQ368500	PUSH RIVET	P3545-B		
	3-39	VQ368600	PUSH RIVET	P3555-B		
	3-40	VK173200	SCREW, TRANSISTOR	3x15 SP FCM3		
	3-41	Ei330086	BIND HEAD B-TITE SCREW	3x8 FCRM3-BL		
	3-42	ED330066	BIND HEAD SCREW	3x6 FCRM3-BL		
	3-43	VK865300	HEX. HEAD TAP. SCREW WITH WS	3x18 FCRM3-BL		

<sup>\*</sup> New Parts

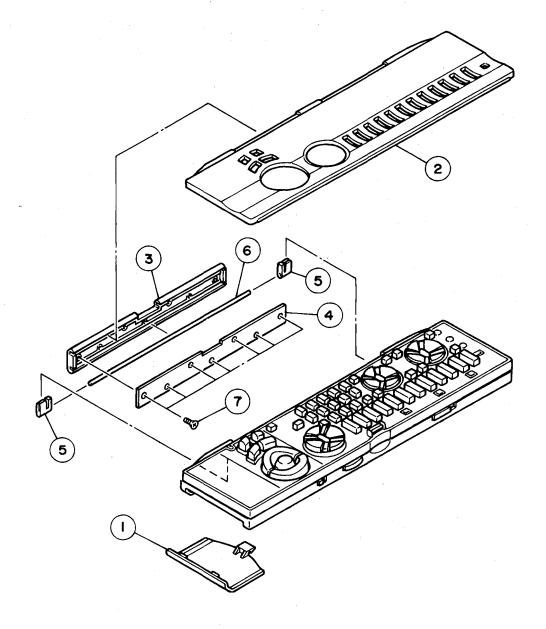
	Ref. No.	PART NO.	Description	1 .	Remarks	Markets
*	6	VZ506800	P.C.B. ASS'Y	DSP		
	7	VV610200	P.C.B. ASS'Y	TUNER		(UC)
	7	VV610300	P.C.B. ASS'Y	TUNER		(RT)
	7	VV610400	P.C.B. ASS'Y	TUNER		(AL)
*	8	VZ507700	P.C.B. ASS'Y	INPUT		(UC)
*	8	VZ507800	P.C.B. ASS'Y	INPUT		(RT)
*	8	VZ507900	P.C.B. ASS'Y	INPUT		(A)
*	8	VZ507900 VZ508000	P.C.B. ASS'Y	INPUT		1
	1 -			INFOI		(L)
\ \ \	15	XT967A00	POWER TRANSFORMER			(U)
* /	15	XT968A00	POWER TRANSFORMER			(C)
<b>*</b>	15	XT969A00	POWER TRANSFORMER			(RT)
\ \ \	15	XT970A00	POWER TRANSFORMER			(A)
<b>*</b>	15	XT971A00	POWER TRANSFORMER			(L)
7	16	VL238100	POWER CORD ASS'Y			(R)
7	16	VN363700	POWER CORD ASS'Y			(L)
7	16	VQ508600	POWER CORD ASS'Y			(A)
7	16	VV437200	POWER CORD ASS'Y			(UC)
7	16	VZ542500	POWER CORD ASS'Y			(T)
	17	VN158600	CORD STOPPER	No.2104		
*	20	V0039300	FERRITE CORE	ESD-R-38D-B		(J)
	21	VU590000	BINDING TIE	CBTD001B		` '
*	23	MF215140	FLEXIBLE FLAT CABLE, S	15P 140mm		
*	24	MF122140	FLEXIBLE FLAT CABLE	22P 140mm	,	
*	25	MF120140	FLEXIBLE FLAT CABLE	20P 140mm		
*	26	MF107250	FLEXIBLE FLAT CABLE	7P 250mm		
-4-	30	VV272500	DC FAN MOTOR	2410ML-05W-B20-L00		
	i		TOP COVER	24 TOIVIL-03VV-020-L00	BL	
	101	VV121300				
*	101	VZ884500	TOP COVER		GD	
*	102	VY758300	CHASSIS			
*	103	VZ307800	REAR PANEL		RX-V793	(U)
*	103	VZ307900	REAR PANEL		RX-V793	(C)
*	103	VZ308000	REAR PANEL		RX-V793	(RT)
*	103	VZ308100	REAR PANEL		RX-V793	(A)
*	103	VZ308200	REAR PANEL		RX-V793	(L)
*	103	VZ308600	REAR PANEL		R-V1103	(U)
*	103	VZ308700	REAR PANEL		R-V1103	(C)
*	103	VZ308800	REAR PANEL		R-V1103	(RT)
*	103	VZ308900	REAR PANEL		R-V1103	(A)
	105	VV123100	FRAME, TRANS			` .
*	106	VZ332900	FRAME, FAN			
*	109	VZ332700	SHIELD CASE			
*	110	VZ332800	SHIELD CASE COVER			
*	112	VZ332000 VZ333000	SUPPORT, PCB			
*	1	i I				
ጥ	113	VZ333100	SUPPORT, TRANS.	DenvH24	B.V(1102	(LICA)
	120	VV544300	LEG	D60xH21	R-V1103	(UCA)
	120	VV544600	LEG	D60xH21	R-V1103	(RT)
	121	VV150100	KNOB, LED	D40	BL	
*	121	VZ911700	KNOB, LED	D40	GD	
*	122	V0016700	KNOB	D14	GD	
	122	VV123300	KNOB	D14	BL	
*	123	V0016900	BUTTON, 3/8		GD	,
	123	VV123500	BUTTON, 3/8		BL	
	128	VV259400	SHEET, WINDOW PANEL	į.	I	l

<sup>\*</sup> New Parts

	Ref. No.	PART NO.	Description		Remarks	Markets
	129	VZ531600	SHHET			
	131	VV124300	PLATE SIDE L	130	BL	
*	131	VZ891600	PLATE SIDE L	130	GD	
	132	VV124500	PLATE SIDE R	130	BL	
*	132	VZ891700	PLATE SIDE R	130	GD	
	135	VR264400	SPACER	H8	,	
	136	VQ366100	DAMPER, PCB			
	137	VY989400	DAMPER	SIDE		
	138	V2064200	DAMPER			
	139	VP922800	DAMPER	10x50x80		
	155	VQ368500	PUSH RIVET	P3545-B	•	
	156	VQ368600	PUSH RIVET	P3555-B		
	160	VN413300	BIND HEAD BONDING B-T. SCREW	3x8 MFZN2-BL		
	161	VY731200	BONDING HEAD TAPPING SCREW	3x10 MFNI33		
	162	Ei330086	BIND HEAD B-TITE SCREW	3x8 FCRM3-BL		
	163	Ei030086	BIND HEAD B-TITE SCREW	3x8 ZMC2-Y		
	165	VV220300	BIND HEAD B-TITE SCREW	3x30 MFZN2-BL	* * * * * * * * * * * * * * * * * * * *	
	166	ED330066	BIND HEAD SCREW	3x6 FCRM3-BL		
	167	VT669300	PW HEAD B-TITE SCREW	3x8-8 MFC2	*	
	168	VT669400	PW HEAD B-TITE SCREW	3x15-8 MFC2	<i>‡</i>	
	170	EK365090	PW HEAD S-TITE SCREW	4x8-10 FCRM3-BL	. •	
	171	EK365090	PW HEAD S-TITE SCREW	4x8-10 FCRM3-BL	BL	
	171	VD069600	PW HEAD S-TITE SCREW	4x8-10 MFNI-33	GD	
	176	AA627310	GROUND TERMINAL	•		
	178	EX604260	HEXAGONAL CAP NUT	4.0 MFNI33		
			ACCESSORIES			
*		VZ338300	REMOTE CONTROL TRANSMITTER	RRC4000	*	
		VQ147100	ANTENNA, FM	1P 1.4m		
		VR248500	ANTENNA, AM LOOP	1P 1.0m		
		VT948000	ANTENNA ADAPTER		·	(UC)
		VY731700	LABEL, REMOTE CONTROL			
			BATTERY, MANGANESE	SUM-3,AA,R06		
						•
				* *		
			•			
				·		
			•		٠.	
			*			

#### \* New Parts

**■**EXPLODED VIEW (Remote Control Transmitter)



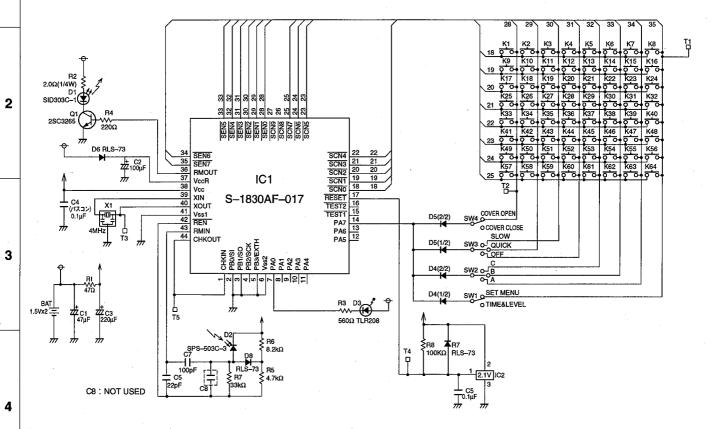
Ref. No.	PART NO.	Description	ı,	Remarks	Markets
:	VZ338300	REMOTE CONTROL TRANSMITTER	RRC4000		
1	CX680040	COVER, BATTERY	·	103RRC11101R	
2	CX680600	LID		103RRC11203R	
3	CX680060	BRACKET	Α	503RRC00401R	
4	CX680070	BRACKET	В	503RRC00501R	
5	CX680080	GUIDE PIN		522RRC00101R	
6	CX680090	PIN		524RRC00101R	
7	EX603910	SCREW	M1.7x13.5	ABB1703321001	

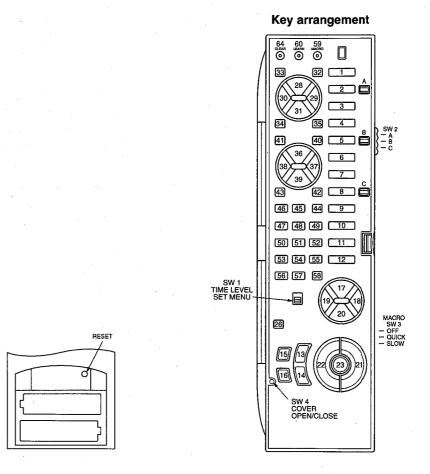
<sup>\*</sup> New Parts

1

# REMOTE CONTROL TRANSMITTER

**■ SCHEMATIC DIAGRAM** 

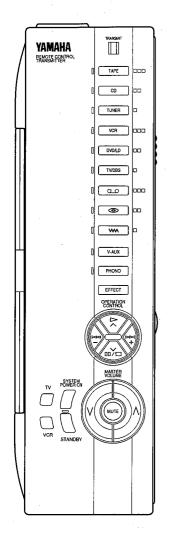


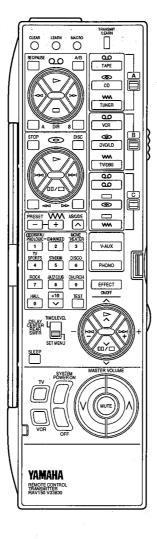


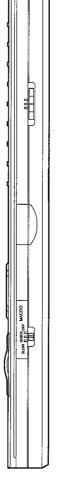
5

6

### RX-V793/R-V1103







## **MACRO transmission**

Transmission code of initial setting shows under the below. (key No.) Each transmission code is the fixed or learning code.

	COVER		-	- (	CLOSE	Ē			
Key	SW 2	Don't care.							
No.	SW 3			QUIC	K or S	SLOW			
	MACRO order	1	2	3	4	5	6	7	
1	TAPE	K13	K1	K28-A	_	_	-	-	
2	CD	K13	K2	K36-A		<u> </u>	_	<u> </u>	
3	TUNER	K13	КЗ	_	_	-	-	-	
4	VCR	K13	K4	K28-B	_	-	-	_	
5	DVD/LD	K13	<b>K</b> 5	K36-B	_	-	_	-	
6	TV/DBS	K13	<b>K</b> 6	-	-	-	_	_	
7	٥	K13	K7	K28-C	-	-	-	_	
8	0	K13	K8	K36-C	-			-	
9	<b>W</b>	K13	К9	-		-	_		
10	V-AUX	K13	K10	-	-	<b>-</b>	_	-	
11	PHONO	K13	K11			-	-	-	
13	SYSTEM POWER	K13	K15	K16	-	-	-		
14	SYSTEM POWER OFF	K14	-	-	_	_	_	_	

Detail : K ××- 〇

Key No. The position of SW2

#### List of the fixed code

Key	SW 1		SET MENU			TIME/LEVE	
No.	SW 2	A	8	С	A	В	C
1	TAPE	7A-85-18	7A-85-18	7A-85-18	7A-85-18	7A-85-18	7A-85-18
2	CD	7A-85-15	7A-85-15	7A-85-15	7A-85-15	7A-85-15	7A-85-15
3	TUNER	7A-85-16	7A-85-16	7A-85-16	7A-85-16	7A-85-16	7A-85-16
4	VCR	7A-85-0F	7A-85-0F	7A-85-0F	7A-85-0F	7A850F	7A-85-0F
5	DVD/LD	7A-85-17	7A-85-17	7A-85-17	7A-85-17	7A-85-17	7A-85-17
6	TV/DBS	7A-85-54	7A8554	7A-85-54	7A-85-54	7A8554	7A-85-54
7	مه						
8	0						
9	W						
10	V-AUX	7A-85-55	7A-85-55	7A8555	7A-85-55	7A8555	7A-85-55
11	PHONO	7A-85-14	7A-85-14	7A-85-14	7A-85-14	7A-85-14	7A-85-14
12	EFFECT	7A-85-56	7A-85-56	7A8556	7A-85-56	7A-85-56	7A-85-56
13	SYSTEM POWER	7A-85-1D	7A-85-1D	7A-85-1D	7A-85-1D	7A-85-1D	7A-85-1D
14	SYSTEM POWER OFF	7A-85-1E	7A-85-1E	7A-85-1E	7A-85-1E	7A-85-1E	7A85-1E
15	SYSTEM POWER TV						
16	SYSTEM POWER VCR						
17	<b>∧</b> ▶∧	7A-85-9D	7A-85-9D	7A85-9D	7A-85-98	7A-85-98	7A-85-98
18	+>>+	7A-85-9E	7A-85-9E	7A-85-9E	7A-85-52	7A-85-52	7A-85-52
19	-144-	7A-85-9F	7A-85-9F	7A-85-9F	7A-85-53	7A-85-53	7A8553
20	<b>∀   / ■</b> ∨	7A-85-9C	7A-85-9C	7A-85-9C	7A-85-99	7A-85-99	7A-85-99
21	MASTER VOL +	7A-85-1A	7A-85-1A	7A-85-1A	7A-85-1A	7A-85-1A	7A-85-1A
22	MASTER VOL -	7A-85-1B	7A85-1B	7A-85-1B	7A-85-1B	7A-85-1B	7A-85-1B
23	MUTE	7A-85-1C	7A-85-1C	7A-85-1C	7A-85-1C	7A-85-1C	7A-85-1C
		7A-85-9A	7A-85-9A	7A-85-9A	7A-85-9A	7A-85-9A	7A-85-9A
		7A859B	7A-85-9B	7A85-9B	7A85-9B	7A-85-9B	7A-85-9B
26	SLEEP	7A-85-57	7A-85-57	7A-85-57	7A-85-57	7A-85-57	7A-85-57
ш		7A-85-87	7A-85-87	7A-85-87	7A-85-87	7A-85-87	7A-85-87

Kev	SW1		SET MENU	r'	· · · · ·	TIME/LEVE	_
No.	SW 2	Α	В	С	Α	В	С
28	<b>&gt;</b>	7A-85-00			7A-85-00		
29	<b>&gt;</b>	7A-85-02			7A-85-02		
30	*	7A-85-01			7A-85-01		
31		7A-85-03			7A-85-03		
32	A/B	7A-85-06			7A-85-06		
33	REC/PAUSE	7A-85-04			7A-85-04		
34	DIR A	7A-85-07			7A8507		
35	DIR B	7A-85-40			7A-85-40		
36	<b>&gt;</b>	7A-85-08		7C-83-05	7A-85-08		7C-83-05
37	₩	7A-85-0A		7C-83-03	7A-85-0A		7C-83-03
38	H4	7A-85-0B		7C-83-02	7A-85-0B		7C-83-02
39	11/■	7A-85-09		7C-83-04	7A-85-09		7C-83-04
40	DISC	7A-85-4F			7A-85-4F		
41	STOP			7C-83-5B			
42	<b>&gt;&gt;</b>	7A-85-0C		7C-83-07	7A-85-0C		7C-83-5B
43	4	7A-85-0D		7C-83-06	7A850D		7C-83-07
44	A/B/C/D/E	7A-85-12			7A-85-12		7C-83-06
45	PRESET +	7A-85-10			7A-85-10		
46	PRESET -	7A-85-11			7A-85-11		
47	1	7A-85-88	7A-85-88	7A-85-88	7A-85-88	7A-85-88	7A-85-88
48	2	7A-85-89	7A-85-89	7A-85-89	7A-85-89	7A-85-89	7A8589
49	3	7A-85-8A	7A858A	7A-85-8A	7A-85-8A	7A-85-8A	7A858A
50	4	7A-85-8B	7A-85-8B	7A-85-8B	7A-85-8B	7A-85-8B	7A-85-8B
51	5	7A-85-8E	7A-85-8E	7A858E	7A858E	7A-85-8E	7A-85-8E
52	6	7A-85-8F	7A-85-8F	7A-85-8F	7A-85-8F	7A-85-8F	7A858F
53	7	7A-85-8C	7A-85-8C	7A-85-8C	7A-85-8C	7A-85-8C	7A-85-8C
54	8	7A-85-8D	7A-85-8D	7A-85-8D	7A-85-8D	7A-85-8D	7A-85-8D
55	9	7A-85-90	7A-85-90	7A-85-90	7A-85-90	7A8590	7A-85-90
56	0 .	7A-85-91	7A-85-91	7A-85-91	7A-85-91	7A-85-91	7A-85-91
57	+ 10						
58	TEST	7A-85-85	7A-85-85	7A-85-85	7A-85-85	7A-85-85	7A-85-85